

CHILD PROTECTIVE SERVICES

2 0 1 7 A N N U A L R E P O R T



Table of Contents

- 3 INTRODUCTION
- LEGISLATIVE UPDATE
- 4 STATEWIDE CHILD ABUSE
- 8 CHILD ABUSE REPORTS BY INVESTIGATING AGENCY
- 9 SUBSTANTIATED CHILD ABUSE REPORTS
- 11 CHILD ABUSE FATALITY AND NEAR FATALITY **REVIEW AND ANALYSIS**
- REGIONAL OFFICE INVESTIGATIONS 15
- CHILD ABUSE IN CHILD CARE SETTINGS 19
- 20 **HEARINGS AND APPEALS**
- **CLEARANCES FOR EMPLOYEES** 21 AND VOLUNTEERS
- 23 FEDERAL BUREAU OF INVESTIGATION **RECORDS REQUESTS**
- STATEWIDE GENERAL PROTECTIVE SERVICES 24
- VALID GENERAL PROTECTIVE SERVICE REPORTS 27 BY COUNTY
- CHILDLINE 28
- **FUNDING AND EXPENDITURES** 29 FOR CHILD WELFARE SERVICES
- SAFE HAVEN OF PENNSYLVANIA 30
- 31 FEDERAL CHILD ABUSE PREVENTION AND TREATMENT ACT
- 32 **COUNTIES BY THE NUMBERS**

County-by-county analysis

country by country undirect				
33	ADAMS	101	LACKAWANNA	
35	ALLEGHENY	103	LANCASTER	
37	ARMSTRONG	105	LAWRENCE	
39	BEAVER	107	LEBANON	
41	BEDFORD	109	LEHIGH	
43	BERKS	111	LUZERNE	
45	BLAIR	113	LYCOMING	
47	BRADFORD	115	MCKEAN	
49	BUCKS	117	MERCER	
51	BUTLER	119	MIFFLIN	
53	CAMBRIA	121	MONROE	
55	CAMERON	123	MONTGOMERY	
57	CARBON	125	MONTOUR	
59			NORTHAMPTON	
61	CHESTER	129	NORTHUMBERLAND	
63	CLARION	131	PERRY	
65	CLEARFIELD	133	PHILADELPHIA	
67		135		
69	COLUMBIA	137	POTTER	
71	CRAWFORD	139	SCHUYLKILL	
73	CUMBERLAND	141	SNYDER	
75	DAUPHIN	143	SOMERSET	
77	DELAWARE			
79	ELK	147	SUSQUEHANNA	
	ERIE	149		
			UNION	
			VENANGO	
87			WARREN	
89	FULTON	157	WASHINGTON	
			WAYNE	
93	HUNTINGDON	161	WESTMORELAND	
	INDIANA		WYOMING	
97	JEFFERSON	165	YORK	

99

JUNIATA

LEGISLATIVE UPDATE

ACT 68 of 2017

On December 22, 2017, Governor Tom Wolf signed Act 68 of 2017, amending the Newborn Protection Act to expand the locations for a parent to safely relinquish their newborn without criminal liability. In addition to hospitals and a police officer at a police station, the Newborn Protection Act now allows an emergency services provider on the grounds of an entity that employs or otherwise provides access to the emergency services provider to accept a newborn less than 28 days of age. Emergency services providers who accept a newborn must take immediate protective custody of the infant and ensure that the newborn is transported to the hospital and placed into the care of a health care provider.

Act 68 of 2017 allows, but does not require, all Safe Haven locations to provide an incubator for the acceptance of a newborn.

Safe Havens that opt to install an incubator must meet the regulations and standards set forth by the Pennsylvania Department of Health and must allow an infant to be placed anonymously by the parent. Facilities that install an incubator must create and install signage to instruct parents on how to use it.

Refer to Page 30 of this report for additional details on Safe Haven of Pennsylvania.



INTRODUCTION

PENNSYLVANIA'S CHILD PROTECTIVE SERVICES LAW (CPSL)

requires the Department of Human Services (the department) to prepare and transmit to the governor and General Assembly a yearly report on the operations of ChildLine and protective services provided by the county children and youth agencies (CCYA).

This year, the department is pleased to present the 2017 Annual Child Protective Services Report. This report focuses on presenting statewide data on child abuse in Pennsylvania, as well as providing county and region-specific information.

It is important to note that the data contained in this report is based on child abuse referrals or general protective services referrals received between January 1, 2017 and December 31, 2017. Data in annual reports prior to 2016 were based on the year the status determination was received at ChildLine. Any data in this report for prior years has been updated for this report as of 3/23/18.

The Keep Kids Safe website (www.KeepKidsSafe.pa.gov) serves as the hub for information and resources impacting child protection for both professionals and the general public. This website includes information related to mandatory reporting, training on child abuse recognition, child abuse clearances, and reporting, information related to clearances, the Safe Haven program, fatality and near fatality reports, and prior years' annual child abuse reports. Additionally, the website also provides links to information previously included within this report such as the Directory of Services, the Citizen's Review Panel Recommendations and the department's response to those recommendations.

ONLINE CONTENT

http://KeepKidsSafe.pa.gov/resources/childabusereports/

This report is available for download at the above link.

DATA EXTRACTION

All child abuse and general protective services data presented in this report was extracted on 3/23/2018 unless otherwise noted.



STATEWIDE CHILD ABUSE

STATE POPULATION • 12,783,977 // **POPULATION UNDER 18** • 2,704,268

NOTE: U.S. Census Bureau, 2012-2016 American Community Survey 5-Year Estimates, January 2018.

EXECUTIVE SUMMARY

- Statewide substantiated reports of child abuse increased from 1.6 per thousand children in 2016 to 1.8 per thousand children in 2017.
- Sexual abuse remains the leading category of abuse, followed by physical abuse.
- Parents continue to be the persons most responsible for abuse of their children.
- Amendments to the Child Protective Services Law, effective in December 2014, continue to drive
 increases in reports of child abuse. These amendments increased the number of mandated reporters
 of child abuse and added additional persons who could be identified as perpetrators of child abuse.

2017 NEAR TOTAL REPORTS 2017 REPORTS OF CHILD ABUSE FATALITIES PER 1.000 CHILDREN 50.000 SUBSTANTIATED 47,485 **IN 2017 IN 2016** 40.000 42,023 **SUBSTANTIATED REPORTS** PER 1,000 CHILDREN 30,000 29,516 20.000 **IN 2017 IN 2016** 349 3,088 SUBSTANTIATED REPORTS 10.000 BY GENDER OF VICTIM MALE m 2,933 FEMALE 60.6% 2013 2014 2015 2016 2017 **FEMALE** MALE

* 1 substantiated report did not include gender of child.

CHILD PROTECTIVE SERVICES

reports are those that allege a child might have been a victim of child abuse. Reports alleging that a child under 18 years of age may have been abused are accepted for investigation when reported prior to the victim's twentieth birthday.

These reports are made by mandated and permissive reporters. Mandated reporters are adults who work or volunteer with children and youth and are required to report suspected child abuse if they have reasonable cause that abuse has occurred under any of the following circumstances:

2017

FATALITIES

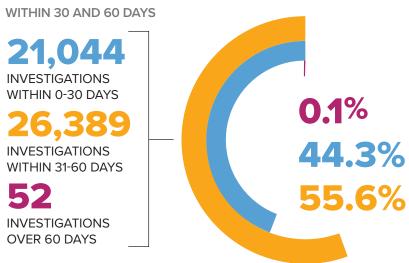
- The mandated reporter comes into contact with the child in the course of employment, occupation and practice of a profession, or through a regularly scheduled program, activity or service;
- The mandated reporter is directly responsible for the care, supervision, guidance or training of the child, or is affiliated with an agency, institution, organization, school, regularly established church or religious organization, or other entity that is directly responsible for the care, supervision,

CONTINUES ON PAGE 5

and if appealed are subject to change upon review and ruling

NOTE: Indicated outcomes are reported by counties at the conclusion of an investigation

2017 CHILD ABUSE REPORTS INVESTIGATED



CONTINUED FROM PAGE 4

guidance, or training of the child;

- A person makes a specific disclosure to the mandated reporter that an identifiable child is the victim of child abuse; or
- An individual 14 years of age or older makes a specific disclosure to the mandated reporter that the individual has committed child abuse.

Visit **www.KeepKidsSafe.pa.gov** for a complete list of mandated reporters and assistance on how to make a report.

Persons who are not mandated to report are considered permissive reporters. Permissive reporters may make a referral of suspected child abuse by calling ChildLine. Anyone who has reasonable cause to suspect child abuse is encouraged to make a report.

INVESTIGATIONS

Upon receipt of a report of suspected child abuse, the CCYA immediately begins an investigation and assures safety of the child and any other children living in the home. The CCYA is required to see the child within the following time frames:

- Immediately, if:
- > Emergency protective custody is required, has been or will be taken; or
- It cannot be determined from the report whether emergency protective custody is needed.
- Within 24 hours, if the CCYA has

STATEWIDE CHILD PROTECTIVE SERVICES



assured the immediate safety of the child, i.e. the child will have no contact with the alleged perpetrator.

The CCYA investigates reports of suspected child abuse when the alleged perpetrator meets the definition under the CPSL. Suspected child abuse can be caused by the alleged perpetrator by acts either he or she committed (commission) or by failing to prevent abuse (omission). The CPSL defines perpetrators of commission as:

- · A parent of the child;
- A spouse or former spouse of the child's parent;
- A paramour or former paramour of the child's parent;
- A person 14 years of age or older and responsible for the child's welfare or having direct contact with children as an employee of child care services, a school or through a program, activity or service;
- An individual 14 years of age or older who resides in the same home as the child;
- An individual 18 years of age or older who does not reside in the same home as the child, but is related within the third degree of consanguinity or affinity by birth or adoption to the child; or
- An individual 18 years of age or older who engages a child

in severe forms of trafficking in persons or sex trafficking, as those terms are defined under Section 103 of the Trafficking Victims Protection Act of 2000 (114 Stat. 1466, 22 U.S.C. § 7102).

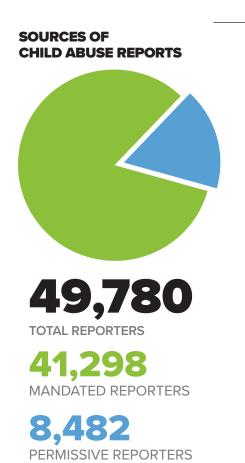
The following individuals may be considered a perpetrator for failing to act:

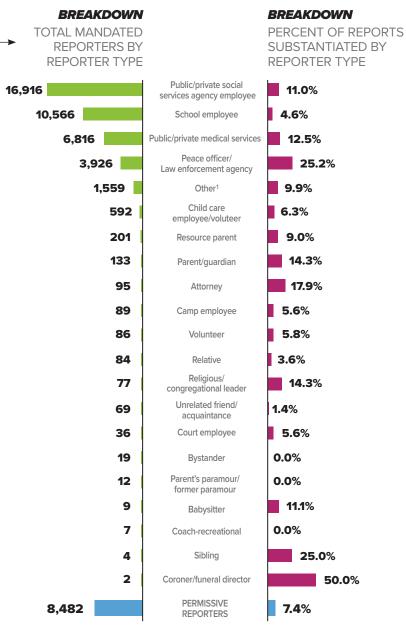
- A parent of the child;
- A spouse or former spouse of the child's parent;
- A paramour or former paramour of the child's parent;
- A person 18 years of age or older and responsible for the child's welfare; or
- A person 18 years of age or older who resides in the same home as the child.

Relationships of perpetrators described in this report further define how the perpetrator was connected to the child. Reports may have more than one allegation of abuse by a perpetrator against a child victim. Because some children are victims of more than one type of abuse, the chart [pg. 10] illustrating the types of allegations will be a greater number than the number of children who were victims of child abuse.

If the alleged perpetrator does not

CONTINUES ON PAGE 6





NOTES: Some mandated reporters identified having an additional relationship to the child at time of referral. ¹Librarians and contractors are included in Other.

CONTINUED FROM PAGE 5

fit the CPSL definition, the report is referred to law enforcement officials for investigation. Reports are also referred to law enforcement officials for a joint multidisciplinary team investigation with the CCYA and a health care professional when there are child abuse allegations that also include certain criminal offenses such as aggravated assault, kidnapping, sexual abuse, sex trafficking, or serious bodily injury by any perpetrator.

A child abuse investigation must determine within 30 days whether the report is:

- FOUNDED there is court action including:
- A judicial adjudication that the child was abused;
- Acceptance into an accelerated rehabilitative disposition program;
- Consent decree entered in a juvenile proceeding; or
- Granting of a final protection from abuse order.
- INDICATED CCYA or regional staff find substantial evidence that abuse has occurred based on medical evidence, the child protective service investigation, or an admission by the perpetrator;
- UNFOUNDED there is a lack of evidence that the child was abused: or

CONTINUES ON PAGE 7

CONTINUED FROM PAGE 6

 PENDING – status assigned to a report when the CCYA cannot complete the investigation within 60 calendar days because criminal or juvenile court action has been initiated.

The status of indicated reports is approved by the CCYA administrator and reviewed by the CCYA solicitor.

A CCYA might take up to 60 days to complete an investigation if there is a valid reason to not complete the investigation within 30 days, such as waiting on results from medical reports or other evaluations. The CCYA must document this reason in the case file.

Substantiated reports are kept on file at both ChildLine and the county agencies until the victim's 23rd birthday. ChildLine keeps the perpetrator's information on file indefinitely if the name and date of birth or social security number of the perpetrator is known. Unfounded reports are kept on file for one year from the date of the report. They must be expunged within 120 days following the one-year period. If the unfounded case is accepted for services, the report is maintained as part of the case record and is then kept on file for one year following closure of the case. The report is expunged within 120 days following the one-year period.

In this report, "founded" and "indicated" reports of child abuse will be referred to as "substantiated" reports.

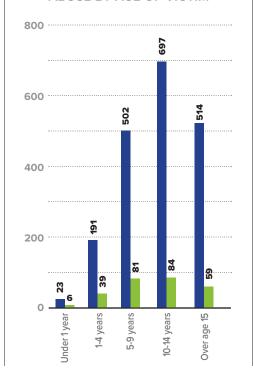
REPORTS OF REPEAT ABUSE

SUSPECTED VS. SUBSTANTIATED



BREAKDOWN

REPORTS OF REPEAT ABUSE BY AGE OF VICTIM



STATEWIDE CHILD PROTECTIVE SERVICES



REPEAT ABUSE

Childline uses the statewide database to identify if a child victim on a new report has been previously identified as a victim in a substantiated report of abuse. Upon receipt of a report at ChildLine, a caseworker searches the statewide database to identify if any subject of the report — including the child's parent, perpetrator, or the child themselves - was involved in a previous substantiated report or one that is under investigation. In addition, during the course of a current investigation, it is possible that other previously unreported incidents of child abuse are disclosed. For example, an investigation can reveal another incident of abuse that was never before disclosed by the child or the family for a number of reasons. These previously unreported incidents are registered with ChildLine and handled as separate reports. Both types of reports are reflected in the graphic depicting reports of repeat abuse.

OCYF REGIONAL OFFICES

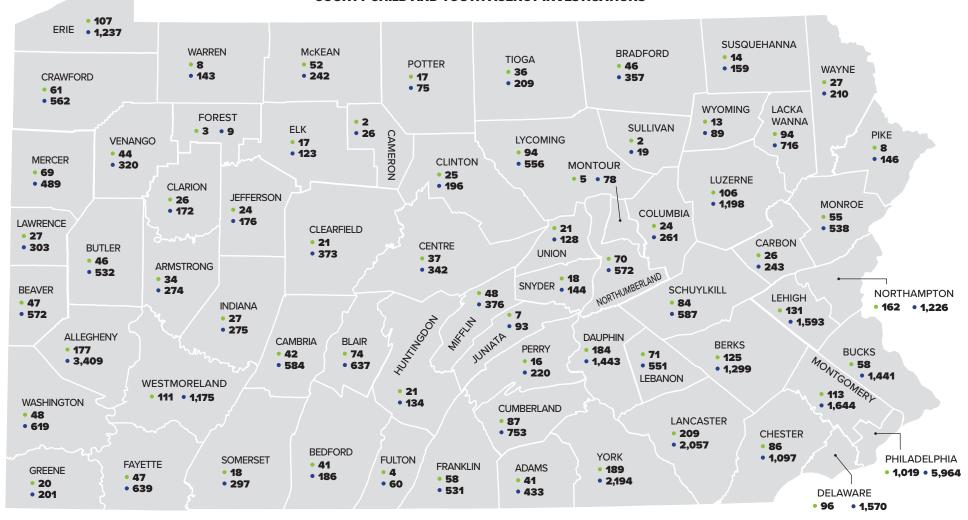
The department's Office of Children, Youth and Families (OCYF) has regional offices in Philadelphia, Scranton, Harrisburg, and Pittsburgh. Regional office responsibilities include:

Monitoring, licensing, and providing technical assistance to

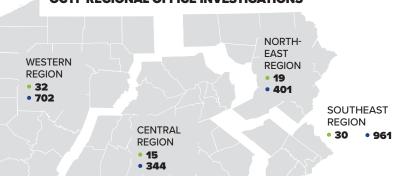
- CCYA and private children and youth agencies and facilities;
- Investigating child abuse when the alleged perpetrator is a CCYA employee or one of its agents;
- Conducting comprehensive reviews of all child fatalities and near fatalities as a result of suspected child abuse that occurs within the commonwealth;
- Monitoring CCYAs' implementation and ongoing compliance with the CPSL;
- Ensuring regulatory compliance of agencies and facilities by investigating complaints and conducting annual inspections;
- Assisting CCYAs in the interpretation and implementation of new laws and regulations; and
- Reviewing and recommending approval of county needs-based plans and budget estimates.

When the suspected abuse has been committed by the CCYA or any of its agents or employees, the CPSL requires the department to investigate reports of suspected child abuse due to conflict of interest. An agent of the county agency is anyone who provides a children and youth social service for, or on behalf of, the CCYA. Agents might include resource parents, residential facility staff, and staff and volunteers at child care centers.

COUNTY CHILD AND YOUTH AGENCY INVESTIGATIONS



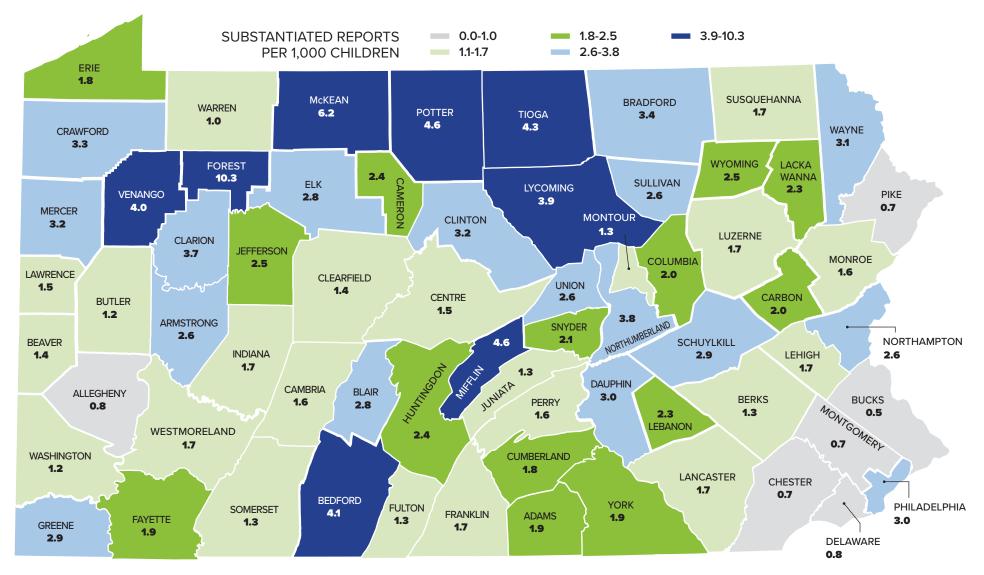
OCYF REGIONAL OFFICE INVESTIGATIONS



CHILD ABUSE REPORTS BY INVESTIGATING AGENCY

• Substantiated Reports • Total Suspected Reports

NOTE: County children and youth agencies conduct child abuse investigations unless the alleged perpetrator is an agent of the CCYA. If the alleged perpetrator is an agent of the CCYA, OCYF regional offices conduct the child abuse investigation due to a conflict of interest. This map shows reports by the investigating agency.



SUBSTANTIATED CHILD ABUSE REPORTS

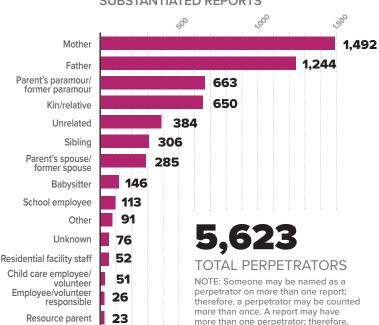
NOTE: Urban and rural county classifications are from the Center for Rural Pennsylvania (www.rural.palegislature.us/demographics_rural_urban_counties.html) and are based on population density.

This map uses the number of children with substantiated reports of child abuse for every 1,000 children in each county. This approach takes into account different population sizes and allows for counties to be examined in comparable terms. Almost 75% of the state population under 18 years old lives in urban counties, and conversely, just over one quarter live in rural counties. The average substantiated rate for rural counties remained constant from 2016: 2.3; and increased in urban counties: from 1.4 to 1.6.

STATEWIDE CHILD PROTECTIVE SERVICES

RELATIONSHIP OF PERPETRATOR

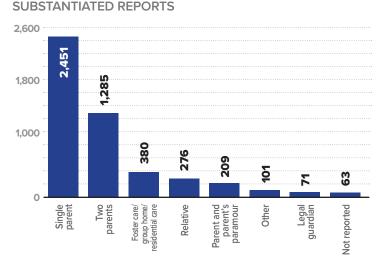
SUBSTANTIATED REPORTS



VICTIMS' LIVING ARRANGEMENT AT TIME OF ABUSE

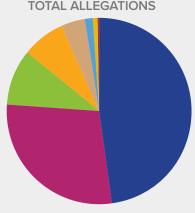
the total number of perpetrators will be

greater than the total number of reports



TYPES OF ALLEGATIONS

SUBSTANTIATED REPORTS



3,431 (48.0%)

Sexual abuse

2,025 (28.3%)

Physical abuse/bodily injury

694 (9.7%)

Serious physical neglect

523 (7.3%)

Reasonable likelihood of bodily injury

304 (4.3%)

Engaging in per se acts

105 (1.5%)

Likelihood of sexual abuse/exploitation

61 (0.9%)

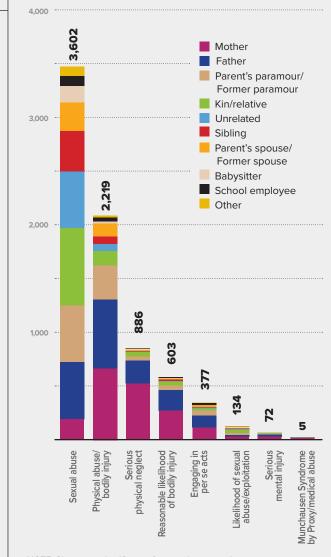
Serious mental injury

5 (0.1%)

Munchausen Syndrome By Proxy/medical abuse

BREAKDOWN

RELATIONSHIP OF PERPETRATOR



NOTE: Shown are the 10 most frequently reported perpetrator types. A report may have more than one perpetrator with more than one allegation; therefore, the total number of perpetrators and allegations will be greater than the total number of reports.

DEFINITION: Per se act — The definition of child abuse also includes certain acts in which the act itself constitutes abuse without any resulting injury or condition.

Caretaker/quardian



CHILD ABUSE FATALITY AND NEAR FATALITY REVIEW AND ANALYSIS

THE FATALITY OR NEAR FATALITY OF A CHILD under suspicious circumstances impacts the wider community, with everyone left wondering what could have been done differently to prevent the incident from occurring. The department is required to review circumstances surrounding cases where suspected child abuse might have occurred, which helps the community better understand what led to the fatality or near fatality, and to help initiate a discussion on how Pennsylvanians can help prevent future occurrences.

Act 33 became effective December 30, 2008, and required that child fatalities and near fatalities where abuse was suspected be reviewed at the state and county levels. The review of child fatalities was not new to the field of child welfare, but rather codified and built upon the existing review process for fatalities to include the review of near fatalities. Act 44 of 2014 further addressed public disclosure provisions by permitting the investigating CCYA to release information to the public prior to the completion of its fatality or near fatality review team report. Act 33 of 2008 and Act 44 of 2014 increase child-serving systems' transparency and accountability related to child fatalities and near fatalities by granting public access to information related to each child fatality or near fatality when abuse is suspected.

Upon receipt of a report of suspected child abuse involving a

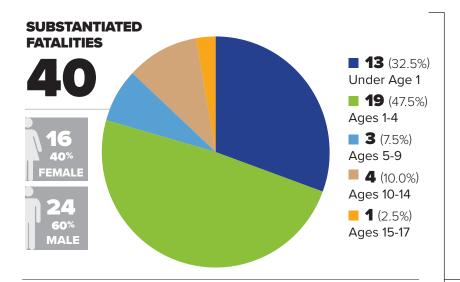
fatality or near fatality, two types of reviews are immediately initiated:

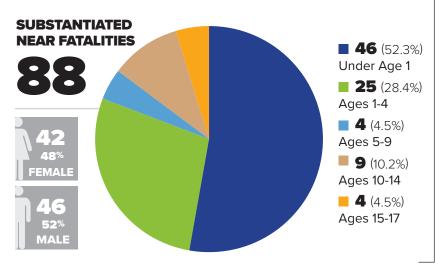
- The first level of review occurs at the local level in accordance with an established protocol and involves the county agency convening a team broadly representative of the community, consisting of at least six individuals who have expertise in the prevention and treatment of child abuse. County Child Abuse Fatality and Near Fatality Review Teams are required to review cases when it has been determined that abuse occurred, or when a final status determination has not been made within 30 calendar days from the date of the report to ChildLine.
- The department is responsible for conducting the second level of review for all child fatalities and near fatalities when abuse is suspected, regardless of the status determination. This means that both substantiated and unfounded cases will be reviewed.

The department has convened a Statewide Child Fatality and Near Fatality Trend Analysis Team consisting of cross-system partners and external stakeholders. The team's purpose is to analyze data and information gathered to determine the contributing factors and symptoms of abuse and to form recommendations for policy and practice changes at the state and local levels. The team will use the analyses to promote and support the implementation of effective prevention efforts in Pennsylvania that may prevent similar future occurrences. These reviews seek to identify areas that require systemic change in order to improve the delivery of services to children and families, and develop data-driven and research-informed recommendations, which will ultimately enhance the commonwealth's ability to protect children. Findings and recommendations will be posted to www.KeepKidsSafe.pa.gov.



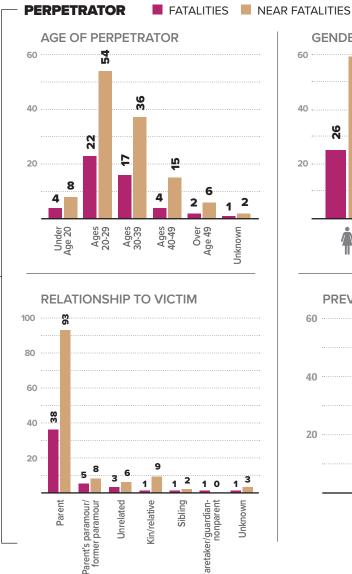
CHILD ABUSE FATALITY AND NEAR FATALITY REVIEW AND ANALYSIS

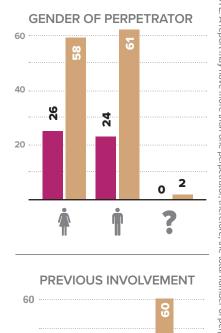


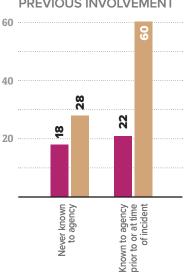


NOTE: Child fatality and near fatality data provided was extracted on 4/182018.

Upon completion of the department's review, a final redacted report is posted at **KeepKidsSafe.pa.gov/resources/childfatalitynearfatalityreports** unless the district attorney certifies that the release of the report may compromise a pending criminal investigation or proceeding. After verification from the district attorney that there is no longer a certification barring the report's release, the department's redacted report is posted to facilitate the release of information to the public.

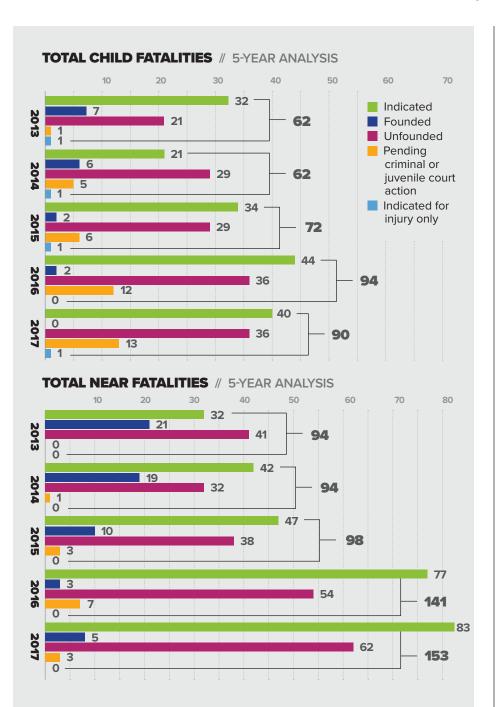


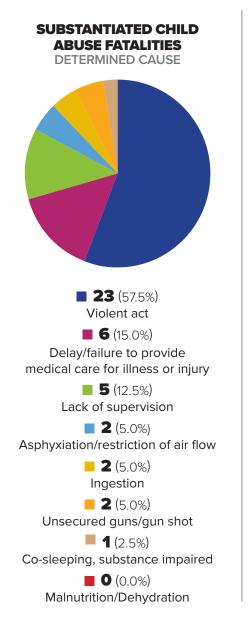


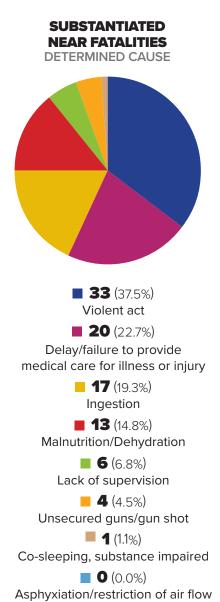


CHILD ABUSE FATALITY AND NEAR FATALITY REVIEW AND ANALYSIS









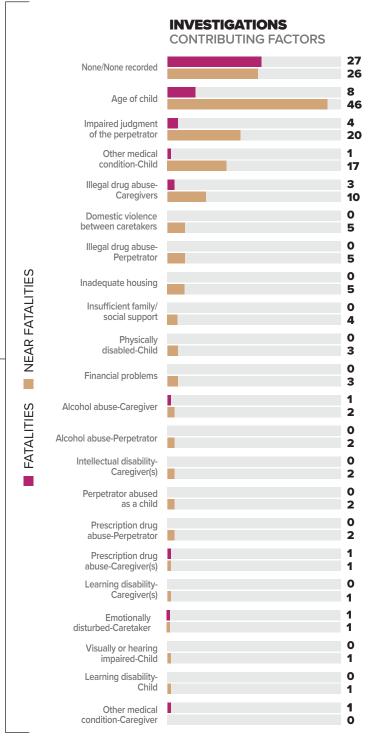
NOTE: A child abuse fatality or near fatality may have more than one determining cause; therefore, the total number of determining causes will be greater than the total number of fatalities or near fatalities.



CHILD ABUSE FATALITY AND NEAR FATALITY REVIEW AND ANALYSIS

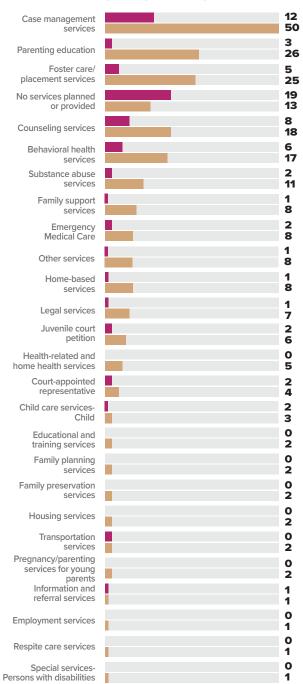
40
SUBSTANTIATED
FATALITIES

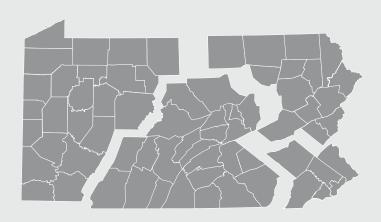
88
SUBSTANTIATED
NEAR FATALITIES



INVESTIGATIONS

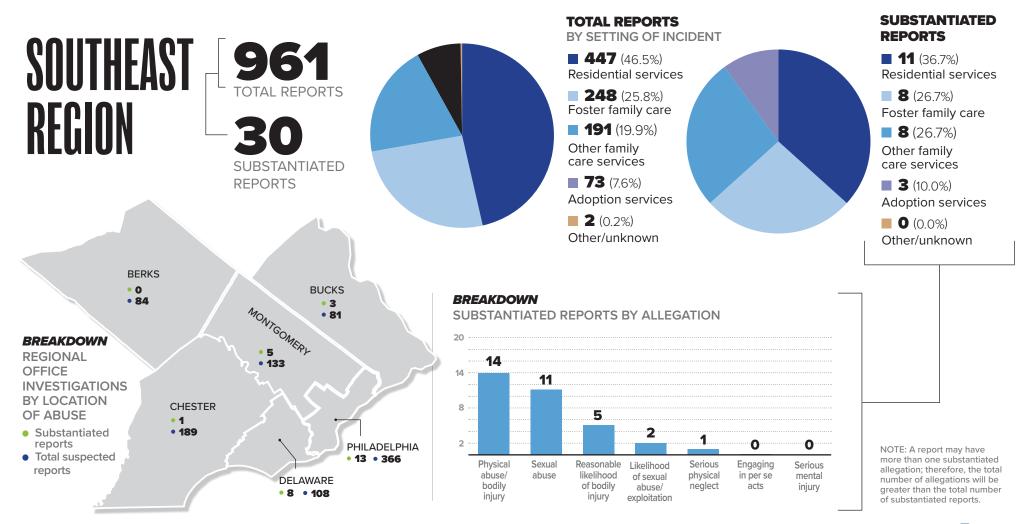
SERVICES PLANNED
OR PROVIDED TO FAMILY

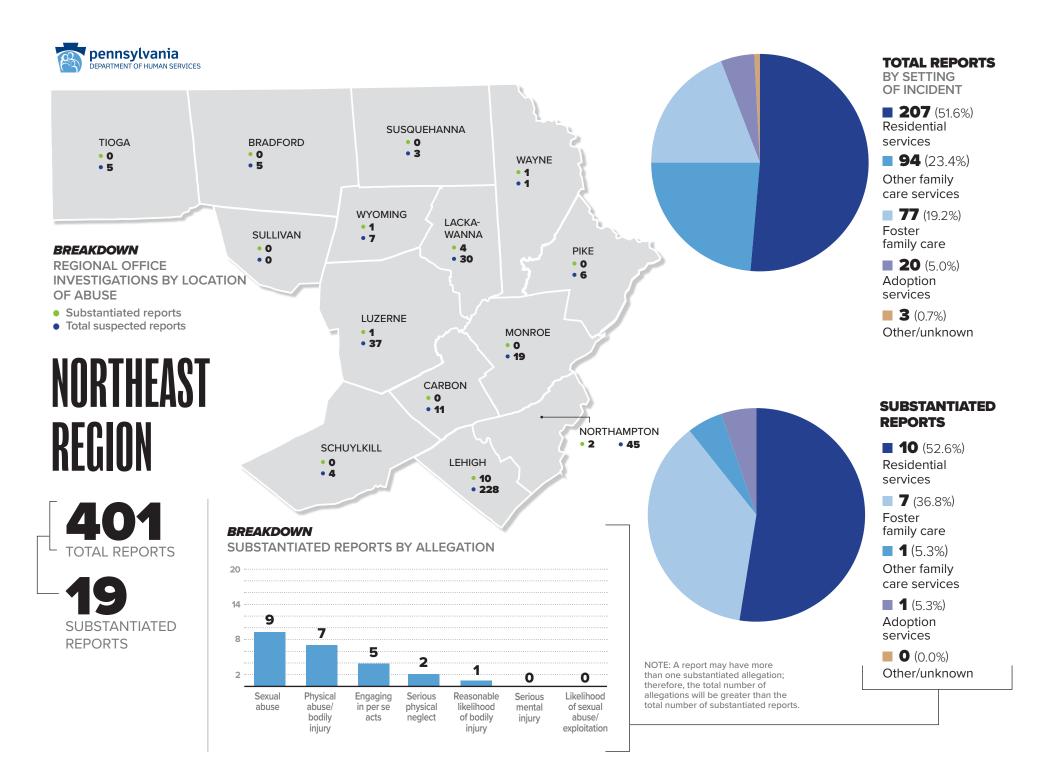




REGIONAL OFFICE INVESTIGATIONS

In 2017, regional office staff investigated 2,408 reports of suspected child abuse involving agents of a county agency, an increase of 10.9% from 2016 (2,172 reports). The overall regional office substantiation rate was 4.0%, a decrease of 0.9% from 2016. In all regions, most incidents occurred in a residential services settings.







CENTRAL REGION

TOTAL REPORTS

SUBSTANTIATED REPORTS

BREAKDOWN

REGIONAL OFFICE INVESTIGATIONS BY LOCATION OF ABUSE

Substantiated reports

Total suspected reports

SOMERSET

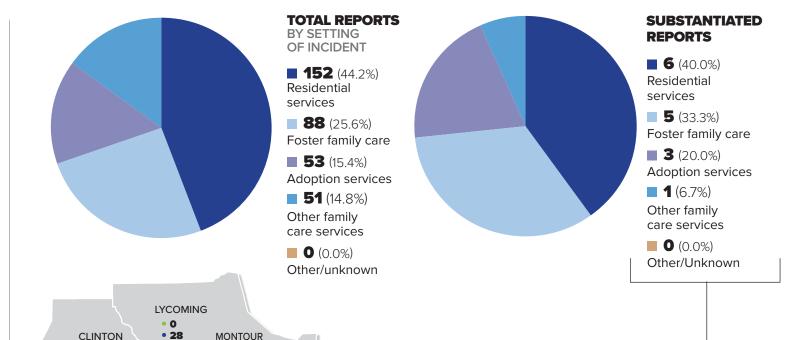
• 0

• 6

CAMBRIA

• 1

• 16



• 0 • 0

NORTHUMBERLAND

• 0

• 4

• 6

• 36

DAUPHIN

• 0

• 26

YORK

• 3

• 59

• 0

UNION

SNYDER 2

PERRY

• 0

• 2

CUMBERLAND

ADAMS

• 0

• 72

• 28

• 1

• 7

• 0 • 7

CENTRE

• 0 • 3

• 0

• 0

FRANKLIN

• 0

• 20

FULTON

• 0

• 0

BLAIR

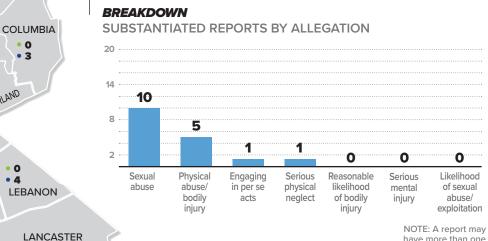
• 0

• 10

BEDFORD

• 0

• 3



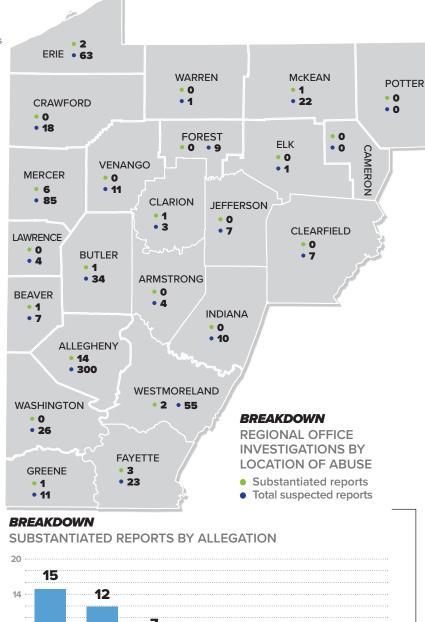


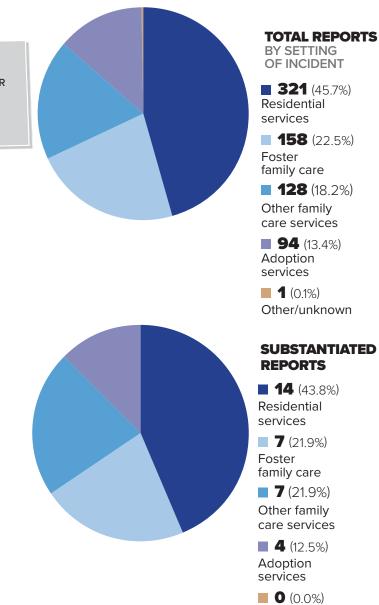
WESTERN REGION

702

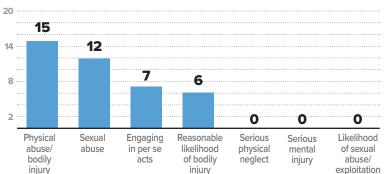
32 SUBSTANTIATED REPORTS

NOTE: Not shown on map: 1 suspected report of abuse and 0 substantiated reports in Philadelphia County.





Other/unknown



NOTE: A report may have more than



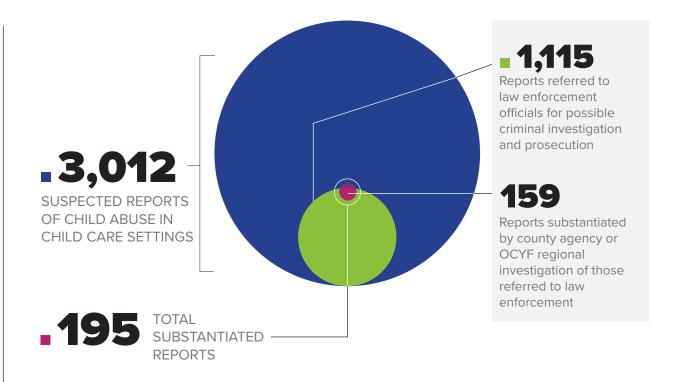
CHILD ABUSE IN CHILD CARE SETTINGS

THE CHILD PROTECTIVE SERVICES LAW

requires the department to report on the services provided to children who were abused in child care settings and the action taken against the perpetrators. Child care settings include family child care homes, child care centers, foster homes, boarding homes for children, juvenile detention centers, residential facilities, and institutional facilities. It does not include baby sitters (paid or unpaid) arranged by parents.

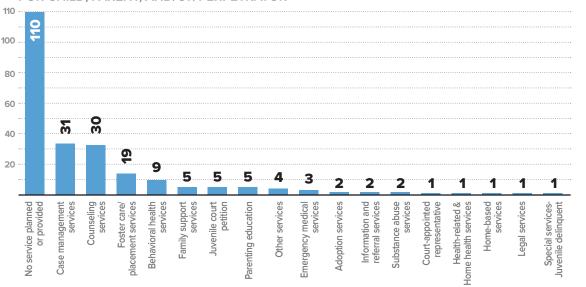
In 2017, there were 3,012 reports for suspected abuse of children in child care settings. A total of 195, six and one half percent, were substantiated. The department investigated 93 of the substantiated reports because the alleged perpetrators were agents of county agencies.

Social services were planned and/or provided to alleged victims, parents, and/or perpetrators involved in the investigated reports, when appropriate. In 1,115 reports, 37 percent, information was referred to law enforcement officials for criminal investigation and prosecution; 159 of these reports were substantiated by the CCYA or OCYF regional office investigation.











HEARINGS And Appeals

THE NAME AND KNOWN IDENTIFYING INFORMATION

of an individual named as a perpetrator of a substantiated report of child abuse is maintained in the statewide database. The department's ChildLine and Abuse Registry provides notice of the findings of the investigation to all subjects of the report, including the person named as the perpetrator. The notice to the person named as the perpetrator includes information regarding their right to file an appeal of an indicated report within 90 days of being notified. Only the person who has been named as a perpetrator has the right to file an appeal. The person named as the perpetrator can request an administrative review or bypass the administrative review and request a hearing before the department's Bureau of Hearings and Appeals (BHA). The administrative review is performed by a panel of professionals within the OCYF. If the appeal results in a decision that is in the favor of the person who is named as the perpetrator, the individual's name and identifying information is removed from the statewide database. The person named as the perpetrator and the investigating CCYA also have the right to request a hearing with BHA on the merits of the case if either party disagrees with the decision of the OCYF Administrative Review Panel.

At the hearing, the individual named as the perpetrator

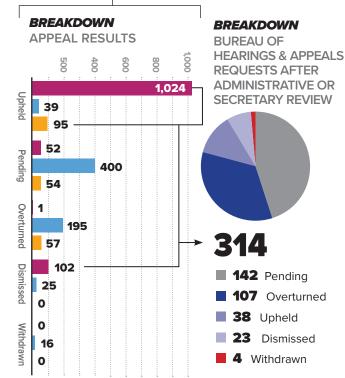
has the opportunity to present testimony and evidence to the BHA administrative law judge, as does the CCYA. All parties are notified of the scheduled hearing and outcome of the hearing by BHA. In addition, both parties may request that the Commonwealth Court hear the appeal if the party does not agree with the BHA ruling.

The CPSL also gives the secretary the authority to amend or expunge a report, upon the request of the perpetrator, based on good cause shown. Good cause shown can include, but is not limited to:

- Newly discovered evidence that an indicated report is inaccurate or is not being maintained consistent with the CPSL; or
- A determination the perpetrator no longer presents a risk of child abuse and there is no public purpose for maintaining the individual's name on the statewide database.

Lastly, individuals may request reconsideration by the secretary if they disagree with the findings at the conclusion of a BHA hearing. This request must be made in writing within 15 calendar days of the mailing of the final BHA order. Of the 1,221 requests for appeal that were upheld by an administrative or secretary review or dismissed by an administrative review, 314 requests were received for a hearing on the merits of the case.

2,060 TOTAL APPEALS 206 (10.0%) Secretary review 1,179 (57.2%) ChildLine administrative review panel 675 (32.8%) Directly to Bureau of Hearings and Appeals BREAKDOWN APPEAL DESULTS





CLEARANCES FOR EMPLOYEES AND VOLUNTEERS

THE CHILD PROTECTIVE SERVICES LAW (CPSL) establishes

requirements enumerating individuals that must obtain clearances (statutorily referred to as certifications) in order to be employed, to be a resource parent (foster or adoptive), or volunteer with children. In some circumstances, a resource parent or an individual residing in the resource family home may be required to obtain additional clearances if they have lived out-of-state within the past five years. The CPSL also outlines the grounds for which these individuals would be prohibited from working or volunteering with children.

The child abuse history clearance will only contain a record of indicated, founded, pending criminal court, pending juvenile court, or pending child abuse investigation. The term "pending" on the results of a child abuse history clearance means that the applicant is currently under investigation as a perpetrator of suspected child abuse. Clearances will not include information on general protective services assessments, which are non-abuse cases where services are provided to prevent potential harm to a child.

The purpose of requiring clearances is to provide employers and those selecting volunteers with information to use as part of a larger decision-making process when determining whether to hire someone as an employee or select them as a volunteer. A clearance does not replace a thorough interview and selection process.

Clearances are required for an employee when the individual will:

- Be responsible for a child's welfare; or
- Have direct contact with children, meaning they are providing care, supervision, guidance, or control to children or they have routine interaction with children.

Clearances are required every 60 months from the date of their oldest clearance for an unpaid adult volunteer when they will:

- Be responsible for a child's welfare; or
- Have direct volunteer contact with children, meaning they are providing care, supervision, guidance, or control to children and they have routine interaction with children.

These clearances may include the following:

- Pennsylvania Child Abuse History Certification;
- Pennsylvania State Police Criminal Record Check; and
- Federal Bureau of Investigation (FBI) Criminal History Background Check (required for employees and some volunteers).

An agency or organization is prohibited from hiring employees or selecting volunteers for a position involving children if the individual was named as a perpetrator in a founded report of child abuse committed within five years preceding when the clearance was verified. Conviction of certain crimes also prohibits working or

CONTINUES ON PAGE 22



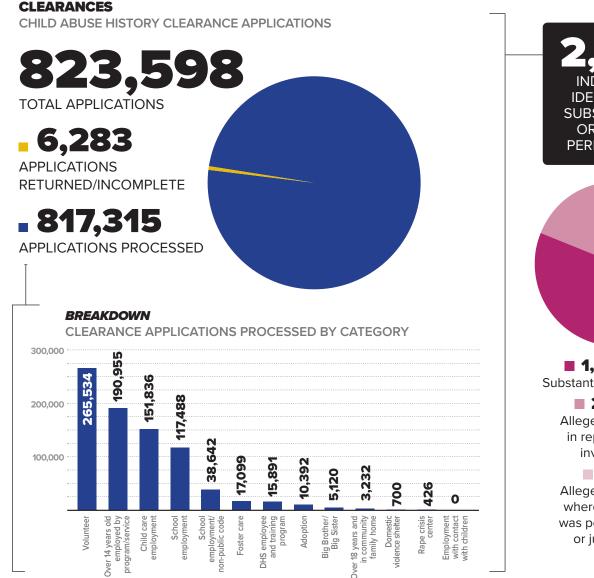
CLEARANCES FOR EMPLOYEES AND VOLUNTEERS

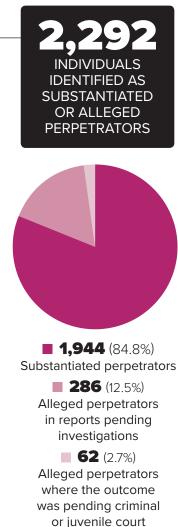
CONTINUED FROM PAGE 21

volunteering with children.

Over the course of 2017, the average processing time for a Pennsylvania Child Abuse History Certification was just under four days, about two days less than in 2016. The CPSL mandates that requests for these certifications be completed within 14 calendar days.

Agencies and organizations must ensure that clearances are obtained in accordance with the CPSL. To determine whether you, your staff or your volunteers are required to obtain clearances, please see the fact sheets at www.KeepKidsSafe.pa.gov. The website also has information on how often employees and volunteers need to submit updated clearances, and the fees associated with clearances. Information on how to obtain the required clearances is also available, including the ability to submit and pay for the Pennsylvania Child Abuse History Certification online.







FEDERAL BUREAU OF INVESTIGATION RECORDS REQUESTS

INDIVIDUALS WHO WORK OR VOLUNTEER with children in certain circumstances are required to obtain a Federal Bureau of Investigation (FBI) background check before working with or volunteering with children. The data in this section reflects a compilation of all individuals who have applied for the fingerprint-based federal criminal background check.

The following individuals are required to obtain an FBI background check as part of the clearance process: child care services employees; school employees; foster parents; adult household members in foster homes; prospective adoptive parents; individuals providing child care services under contract with a child care facility or program; and adult household members of family living homes, community homes for individuals with an intellectual disability, and host homes for children.

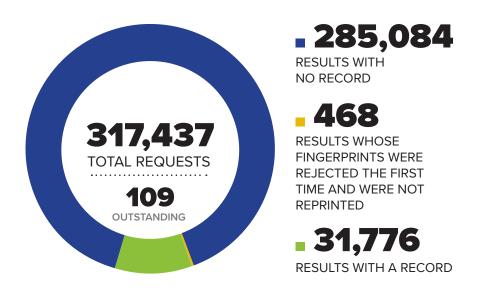
Adult volunteers who have not lived in Pennsylvania for the last 10 years must also obtain FBI background checks. Adult volunteers who have lived in Pennsylvania for the last 10 years and swear or affirm in writing that they have not been convicted of any of the prohibitive crimes listed in Section 6344 of the CPSL are not required to obtain the FBI background check.

For more information on FBI and other required clearances, please visit **www.KeepKidsSafe.pa.gov.**

NOTES: FBI data provided was extracted on 1/9/2018 and 3/21/2018; 2017 was the first year the purpose types shown at right have been reported and may differ from previous year's reports.

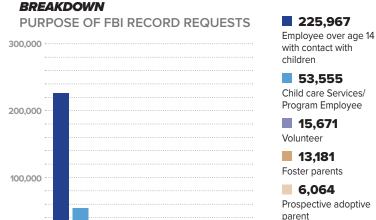
FBI RECORDS REQUESTS

INDIVIDUAL BACKGROUND CHECKS AND RESULTS



RESULTS: CRIMINAL HISTORIES

746 of the 31,776 total results with a record were crimes that would disqualify an applicant from working or volunteering with a child in accordance with Section 6344 (c) of the CPSL or an equivalent crime under federal law or the law of another state.



967 2.141

ee over age 14 Individual over age 18 in foster home

659

Individual over age 18 in prospective adoptive home

135

Family child care home provider

41

Individual over age 18 in family living, community, or host home

23

Individual over age 18 in licensed child care home



STATEWIDE GENERAL PROTECTIVE SERVICES

GENERAL PROTECTIVE SERVICES (GPS) reports are those reports that do not rise to the level of suspected child abuse but allege a need for intervention to prevent serious harm to children. The department is responsible for receiving and transmitting reports where GPS concerns are alleged. The CCYA is responsible for receiving and assessing reports of children in need of GPS in order to:

- Provide services to prevent abuse or neglect to children;
- Provide or arrange for and monitor the provision of those services necessary to safeguard and ensure the child's well-being and development; and
- Preserve and stabilize family life wherever appropriate.

GPS reports can be made by mandated or permissive

CONTINUES ON PAGE 25

BREAKDOWN 163,852 **ASSESSED REPORTS GENERAL PROTECTIVE SERVICES TOTAL REPORTS** 80,577 2015 141,974 REPORTS 2016 151.176 2017 37,287 **VALID REPORTS** 100,000 **CHILDREN ASSESSED** 75,875 77,812 73,316 130,000 123.432 80,000 66,087 90,000 60,000 60,000 53,319 30.000 40.000 **TOTAL VALID** 20,000 **CHILDREN ASSESSED** PER 1,000 CHILDREN 45.6 **TOTAL** 2016 2016 2015 2017 2015 2016 19.7 VALID **REPORTS REPORTS REPORTS SCREENED** ASSESSED AWAITING OUTCOME OUT NOTE: In some reports, more than one child was

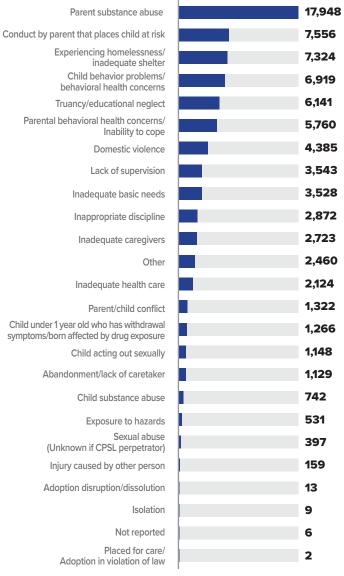
NOTE: Outcomes are reported by counties at the conclusion of an assessment and subject to change upon review and finalization.

assessed; therefore, the total number of assessed

children exceeds the number of valid reports.

VALID GPS ALLEGATIONS BY TYPE

80,007 TOTAL VALID **ALLEGATIONS**



NOTE: A report may have more than one allegation for each report; therefore, the total number of allegations will be greater than the total number of reports.

STATEWIDE GENERAL PROTECTIVE SERVICES



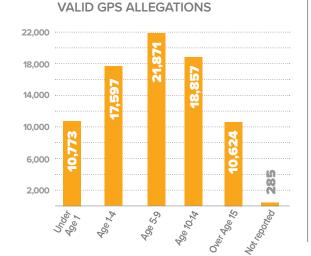
CONTINUED FROM PAGE 24

reporters. While mandated reporters are only required to report suspected child abuse, they continue to make the majority of reports alleging GPS concerns of children. When reports are received at ChildLine, staff assess the allegations, categorize the report, and send the report to the appropriate CCYA for assessment.

As with CPS reports, upon receiving a GPS report, the CCYA must see the child immediately if emergency protective custody has been taken, emergency protective custody is needed, or it cannot be determined from the report whether or not emergency protective custody is needed.

Otherwise, the CCYA prioritizes the response time to assure that children who are most at risk receive an assessment first.

AGE OF VICTIMS



CCYAs must complete their assessment within 60 days of receipt of a report. As with CPS reports, the CCYA must also provide or arrange for services necessary to protect the child and any other children in the home. Upon completion of the assessment, the CCYA must immediately notify the department:

- If the report was determined to be valid or invalid; and
- If the family was accepted for services, referred to community services, or the case was closed.

Determining that a report was valid means there was merit to the allegations. Conversely, determining that a report was invalid means there was no merit to the allegations.

If the family was accepted for services, the CCYA must also immediately notify the department upon the closure of services.

Unlike CPS reports, the determination made on a GPS report is not used when processing a Pennsylvania Child Abuse History Certification, nor does submission of the outcome after the 60-day timeframe impact the final outcome determination. Timely submission of GPS outcomes is monitored and reviewed as part of the department's licensure of CCYAs.

CCYAs also have the ability to screen-out GPS reports. The decision to screen-out a GPS report is made on a case-by-case basis by the CCYA and could be due to a number of different factors

CONTINUES ON PAGE 26



CONTINUED FROM PAGE 25

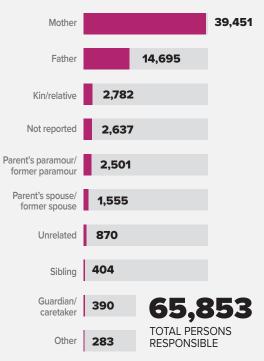
including, but not limited to:

- Information Only The child/family requested information only and no other concerns exist warranting an assessment;
- Referral to Other Community Services A child/ family will benefit from other services in the community, which can best address the child/family's needs;
- Referral Did Not Allege Abuse or Neglect Concerns
- The referral did not allege concerns that warrant the CCYA performing an assessment and there are no child safety concerns;
- Courtesy Visit Another state or agency has requested an assessment; however, the child/family is not in need of service;
- Law Enforcement Only A referral was made to law enforcement officials because the alleged perpetrator is not a perpetrator under the CPSL and there are no child safety concerns;
- Insufficient Information/Unable to Assess The child/family is unable to be identified/located;
- No Face-to-Face Contact/No Further Action Needed
- The CCYA contacted the child/family or other professionals via phone and no further action is required;
- Face-to-Face Contact/No Further Action Needed The CCYA made one face-to-face contact with child/ family and no further action is required; or
- Other Reason A reason that does not fall in the above categories, which requires the agency to record the specific reason.

GPS reports maintained in the statewide database at

RELATIONSHIP OF PERSON RESPONSIBLE

VALID GPS REPORTS



NOTE: In some reports, more than one person was identified as being responsible for the allegations; therefore, the number of responsible persons exceeds the number of valid reports.

ChildLine must be expunged within certain timeframes based on the outcome and whether the family was accepted for services. Invalid GPS reports must be expunded one year and 120 days after the date the report was received by the department. Valid GPS reports not accepted for services must be expunged five years and 120 days following the date the report was received by the department. Valid GPS reports accepted for services must be expunged five years and 120 days after the closure of services by the CCYA.

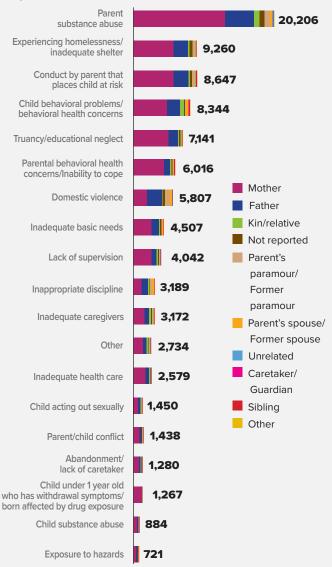
ALLEGATION TYPE BY PERSON RESPONSIBLE

93,308 TOTAL VALID

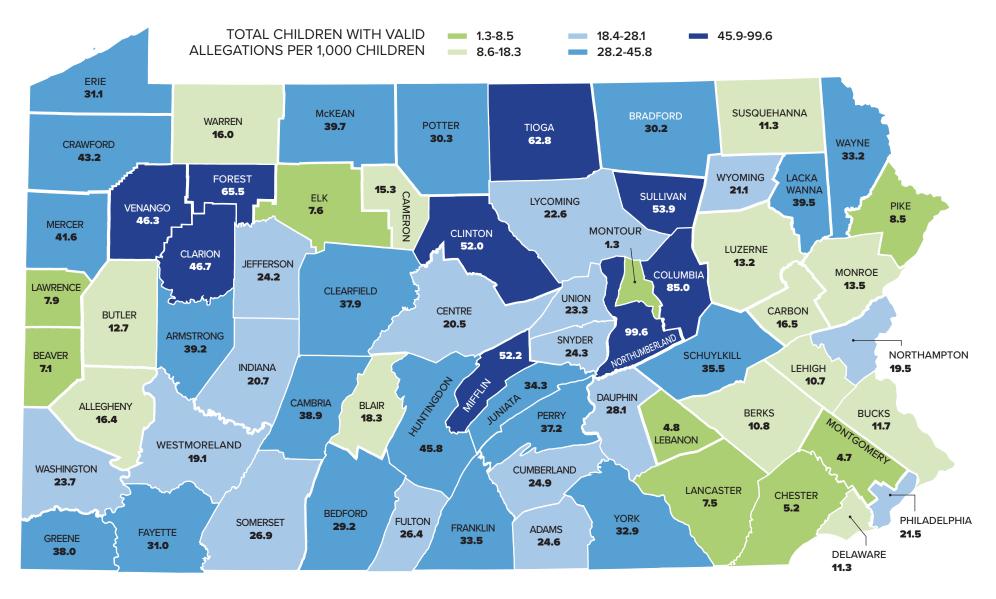
ALLEGATIONS

VALID GPS REPORTS

Shown below are allegation categories that contain over 500 allegations and categories of persons that contain over 500 individuals. Data for other categories of allegations and persons are available online.



NOTE: Shown above are the 10 most frequently reported persons responsible. A report may have more than one allegation for each report; therefore, the total number of allegations will be greater than the total number of reports.



VALID GENERAL PROTECTIVE SERVICE REPORTS BY COUNTY

NOTE: Urban and rural county classifications are from the Center for Rural Pennsylvania (www.rural.palegislature.us/demographics_rural_urban_counties.html) and are based on population density.

This map uses the number of children with valid allegations for every 1,000 children in each county. This approach takes into account different population sizes and allows for counties to be examined in comparable terms. There was a wide range in the number of children with valid allegations, with Northumberland (99.6) and Columbia counties (85.0) having the highest rates and Montour (1.3) and Montgomery (4.7) with the lowest rates. The average for rural counties was almost double the average for urban counties: the rural rate was 30.8 and the urban rate was 15.9.



CHILDLINE

THE DEPARTMENT OF HUMAN SERVICES' CHILDLINE AND ABUSE REGISTRY is

the central clearinghouse for all reports of suspected child abuse and general protective services reports. The toll-free hotline, 1-800-932-0313, is available 24 hours a day, seven days a week to receive reports of suspected child abuse by phone and electronic submission. ChildLine staff ensure that reports are transmitted to county children and youth agencies, law enforcement officials, or the appropriate OCYF regional office for investigation or assessment. If the report is made directly to the county, the county is required to transmit those reports to ChildLine. Additionally, county children and youth agencies and OCYF regional offices submit the outcome of child abuse investigations and general protective services assessments to ChildLine. Substantiated reports of child abuse and valid general protective services reports are recorded in the statewide database.

As of December 31, 2017, there were a total of 146,805 substantiated reports in the statewide database¹, an increase of 3% over 2016. ChildLine answered approximately 172,613 calls, an increase of 10.7% over 2016. Calls involved suspected child abuse, reports of general protective services, referral to

local services, complaints for licensing agency review and investigation, and referrals to law enforcement officials.

- Of the 47,485 reports for suspected abuse, 69% were made by phone, 11% were received by county agencies and electronic transmission, and 20% were received directly through the online reporting system.
- In 2017, ChildLine received 17,770 law enforcement-only reports. These reports are for incidents that involve a criminal act against a child where the individual who allegedly committed the act does not meet the definition of perpetrator in accordance with the CPSL. Law enforcement referrals are provided by ChildLine to the county district attorney's office where the incident occurred.
- Copies of 986 founded or indicated reports on 744 perpetrators were provided to the Sexual Offenders Assessment Board as required by Pennsylvania's Megan's Law; this was an 17.5% decrease from 2016. These reports were provided to aid the courts in determining whether the perpetrator should be classified as a sexually violent predator.
- In 2017, 6,710 children were moved from the setting where the alleged or actual abuse occurred. This represents an increase of less than 1 percent from the 2016 number, 6,695.
- 15,194 records checks were performed and provided to CCYAs or law enforcement officials to verify that other people participating in safety plans or caring for a child have no record of child abuse that would place the child at risk.

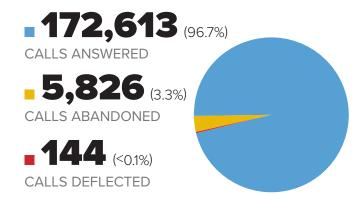
DEFINITION: Protective services alert — A request from another state to determine if a family received child welfare services in Pennsylvania.

¹ NOTE: This figure reflects the total number of substantiated reports since the database was established in 1975.

CHILDLINE 2017 TOTAL CALLS

178,583

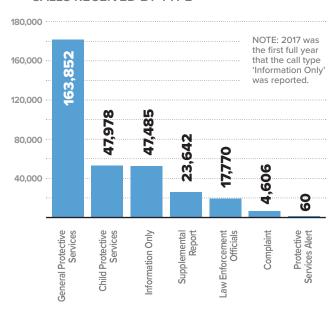
TOTAL CALLS RECEIVED



NOTES: The total number of reports will not match the calls answered because reports can be submitted from county children and youth agencies, electronically, and by calling the hotline. A report may have more than one report type for each report; therefore, the total number of report types will be greater than the total number of reports.

BREAKDOWN

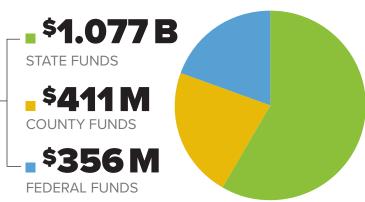
CALLS RECEIVED BY TYPE





FUNDING AND EXPENDITURES FOR CHILD WELFARE SERVICES



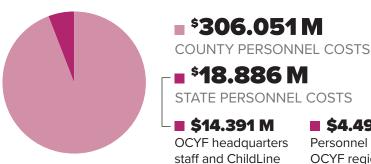


\$324.937 million

TOTAL SPENT BY THE STATE AND COUNTY AGENCIES TO INVESTIGATE CHILD ABUSE REPORTS AND ASSESS GENERAL PROTECTIVE SERVICES REPORTS

staff that performed

child abuse work



■ \$4.495 M

Personnel costs for OCYF regional staff who performed child abuse investigations

PENNSYLVANIA'S CHILD WELFARE SYSTEM is responsible for a wide range of services to abused and neglected children, and dependent and delinquent children. Funding provided by the state and county agencies for all services in State Fiscal Year (SFY) 2016-17 was \$1.487 billion; \$1.077 billion state funds and \$411 million county funds. While an additional \$356 million in federal funds were spent, none of those funds were used for investigations and assessments.

\$324.937 million was spent by state and county agencies to investigate reports of suspected child abuse and assess general protective services reports and related activities. Of the \$324.937 million, \$306.051 million was spent by counties. The state government spent the remaining \$18.886 million to fund personnel costs (salaries, benefits, and operating costs) for the percentage of time OCYF headquarters staff and ChildLine staff performed child abuse and general protective services related work (\$14.391 million), and personnel costs for OCYF's regional staff who performed child abuse investigations (\$4.495 million).

Personnel costs for OCYF headquarters staff were \$2.554 million. ChildLine personnel costs were \$11.837 million. ChildLine staff manage the state's 24hour hotline to receive reports of suspected child abuse and general wellbeing concerns, and process child abuse clearances and FBI background checks for persons seeking employment or volunteer work involving responsibility for children's welfare or having direct contact with children in Pennsylvania.

To obtain the total expenditures for county agencies to conduct alleged child abuse investigations, refer to the individual county pages in this report. These numbers do not reflect total expenditures for all services provided by the county agencies.

NOTE: The expenditure data for state government spending was reported on a calendar year basis in the 2016 Annual Protective Services Report. All expenditures reported above are for SFY ending June 30, 2017. Four counties have not reported their total expenditures for SFY 2016-17: therefore, the total county expenditure is underreported. Expenditures for these counties are included though March 31, 2017.





SAFE HAVEN OF PENNSYLVANIA

1.866.921.SAFE (7233) | www.secretsafe.org

THE DEATH OF BABY MARY, a newborn infant who was murdered by her mother and left in a dumpster in 2001, prompted the enactment of the commonwealth's Newborn Protection Act and the Safe Haven Program. Safe Haven's purpose is to protect newborns who might otherwise be abandoned or harmed. The Newborn Protection Act allows a parent to relinquish a newborn up to 28 days old at any hospital, police station, or emergency services providers (such as emergency medical responder, technician or paramedic). As not all police stations and emergency services providers are staffed 24/7, parents should only relinquish newborns at those locations when staff are present. The parent is not criminally liable if the newborn has not been a victim of suspected child abuse or another crime. A newborn who is relinquished through Safe Haven is placed into foster care in a pre-adoptive home through the CCYA. Act 68 of 2017 expanded Safe Haven to allow newborn relinquishment with emergency services providers. It also permits Safe Haven locations the option to install an incubator for the care of a newborn accepted under this law.

The CCYA is required to do the following when a newborn is relinquished through Safe Haven:

- Make diligent efforts within 24 hours to identify the newborn's parent, quardian, custodian, or other family members and to notify them of the whereabouts of the newborn and the reasons that the newborn was taken into protective custody; and
- Assume responsibility for making decisions regarding the newborn's medical care, unless otherwise provided by court order.

In addition, CCYAs are required to provide outreach and counseling services to prevent newborn abandonment. CCYAs and the department conduct continuing publicity and education programs aimed at the prevention of newborn abandonment.

To ensure that accurate information about Safe Haven is available, the department maintains a statewide, toll-free helpline,

1-866-921-SAFE (7233), and the Safe Haven website,

www.secretsafe.org. Additional information regarding the Safe Haven program and educational materials can be found on this website. The statewide helpline provides information about Safe Haven and also allows callers to speak directly with someone to find the location of the nearest hospital, police station or emergency services provider. In 2017, the helpline received 50 calls, with an average of 4 calls a month. The department also launched an online public awareness campaign through social media outlets during the months of April, May and June 2017.

In 2017, four newborns were relinquished: one in each of the following counties: Franklin County (Central region), McKean County (Western region), Mifflin County (Central region), and Wayne County (Northeast region). Since the law was enacted in 2002, a total of 36 newborns have been received as Safe Haven infants by Pennsylvania hospitals and police stations. These infants have come from 25 counties, with most relinguishments occurring in the Western region of the state (16 infants). The Central region had the second highest number of infants relinquished at 12, followed by five in the Southeast region and three in the Northeast region.

Relinquishments reported for previous years may contain partial data; therefore, the counts from previous years will not match the current total.



FEDERAL CHILD ABUSE PREVENTION AND TREATMENT ACT

SUBSTANCE-EXPOSED INFANTS

SINCE 2003, THE CHILD ABUSE PREVENTION AND TREATMENT

ACT (CAPTA) has included requirements to ensure appropriate notification is given to child protective services agencies to address the needs of substance-exposed infants.

On July 22, 2016, the Comprehensive Addiction and Recovery Act (CARA) was enacted to expand the requirement for the development of a plan of safe care for infants born and identified as being affected by substance use or withdrawal symptoms from prenatal substance exposure or Fetal Alcohol Spectrum Disorder. This is to ensure the safety and well-being of infants following release from the care of health care providers, including addressing the health and substance use disorder treatment needs of the infant and affected family or caregiver. CARA also added requirements relating to data collection and monitoring.

The opioid epidemic does not discriminate — it affects Pennsylvanians from all walks of life. Pennsylvania has established Centers of Excellence, which will serve as a central, efficient hub to assist people with opioid-related substance use disorders, ensuring individuals receive behavioral and physical health care, including any evidence-based medication-assisted treatment needed.

Pennsylvania successfully expanded its Medical Assistance program. As a result, there has been a recent increase in demand for all treatment services. Pennsylvania is committed to ensuring the availability and accessibility of a continuum of services to meet individual needs. As such, Pennsylvania leads the country with the first women and children's residential treatment program ever established. Fourteen residential facility programs and three halfway house programs are available statewide.

Pennsylvania is committed to the development of a single policy agenda supported by multiple system partners that addresses primary prevention, substance use screening and referral to treatment, coordination of care for the infant and mother, development of protocols for plans of safe care for the infant, and tracking of referral outcomes. The overarching goal is to take a public health and child safety approach to our coordinated response, ensuring there is community-based family-centered care to increase access; that follow-up is provided for the mother, infant, and family; and that plans of safe care are individualized and treatment focused.

A cross-system stakeholder team has been convened and efforts are underway to issue policy guidance that ensures that appropriate screening tools are used to identify infants and caregivers affected by substance use disorder, to support the required notice to the child welfare system, and, most importantly, to ensure that plans of safe care are developed based upon child and family needs with services provided through a coordinated service delivery system.





COUNTIES BY THE NUMBERS

The child welfare system in Pennsylvania is state-supervised and county-administered with both agencies having vital roles in the protection of children. The department is responsible for assuring the availability and provision of public child welfare services, providing oversight and technical assistance to each county agency, and establishing and enforcing policies and regulations that support the achievement of child welfare goals and outcomes. Additionally, the department is responsible for the licensure of public and private child welfare agencies and the investigation of complaints received regarding these agencies.

Each county's children and youth agency is responsible for administering a program of children and youth services to children and their families. The county children and youth program includes services designed to:

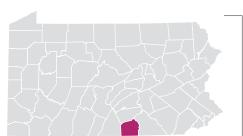
- Protect children from abuse and neglect and enable children to remain safely in their own homes and communities:
- Prevent dependency and delinquency of children and help them overcome problems that result in dependency and delinquency;
- Provide permanency and stability for children in their homes or in placement and preserve relationships and connections for children with their families and communities;
- Enhance the family's capacity to provide for their children's educational, physical, and behavioral health needs;
- Provide balanced attention to the protection of the community, the imposition of accountability for offenses, and the development of competencies to enable youth to become responsible and productive members of the community.

The following pages provide a snapshot of child abuse and neglect, and expenditures for investigations and assessments by county.

NOTE: Child fatality and near fatality data provided within the county pages was extracted on 3/23/2018.

ADAMS COUNTY

RURAL / POPULATION • 101,759 / POPULATION UNDER 18 • 21,079



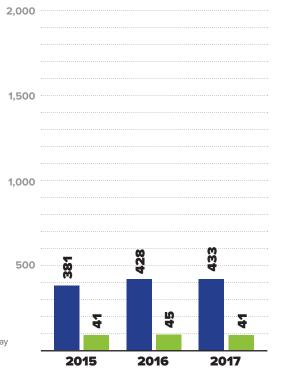


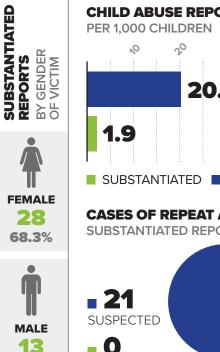
2017 REPORTS OF **CHILD ABUSE**

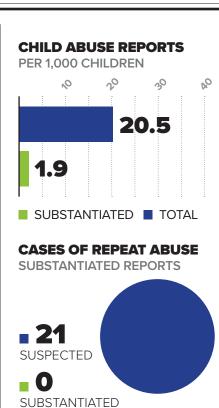
TOTAL REPORTS

SUBSTANTIATED REPORTS

NOTE: CPS and GPS data reported were investigated and substantiated by the county children and youth agency and may vary from statewide data which include both county and regional investigations









SUBSTANTIATED REPORTS



ALLEGATIONS

35 (60.3%) Sexual abuse

19 (32 8%)

Physical abuse/bodily injury

2 (3.4%)

Serious physical neglect

1 (17%)

Reasonable likelihood of bodily injury

1 (1.7%)

Engaging in per se acts

0 (0.0%)

Likelihood of sexual abuse/exploitation

O (0.0%) Serious mental injury **0** (0.0%) Munchausen Syndrome By Proxy/medical abuse

\$2,482,735

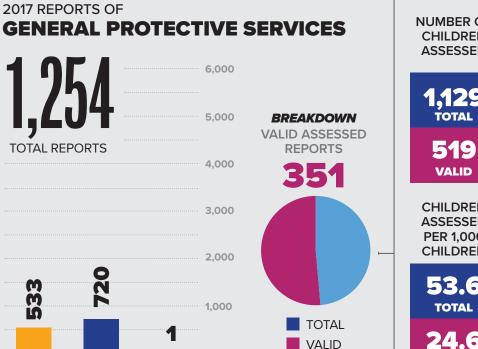
EXPENDITURES CHILD ABUSE **INVESTIGATIONS AND GENERAL** PROTECTIVE SERVICES ASSESSMENTS



31.7%

2017 FATALITIES 0/40 > † o † o **2017 NEAR FATALITIES** 1/88 h 1 0 1 1

NOTE: Expenditures include only state funding



INVALID



VALID

BREAKDOWN

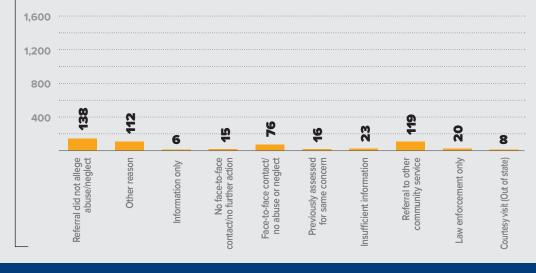
SCREENED

REPORTS SCREENED OUT BY REASON

AWAITING

OUTCOME

ASSESSED



VALID GPS ALLEGATIONS BY TYPE

TOTAL ALLEGATIONS

Parent substance abuse	203
Conduct by parent that places child at risk	105
Experiencing homelessness/ inadequate shelter	67
Child behavior problems/ behavioral health concerns	56
Truancy/educational neglect	66
Parental behavioral health concerns/ Inability to cope	95
Domestic violence	39
Lack of supervision	32
Inadequate basic needs	78
Inappropriate discipline	45
Inadequate caregivers	39
Other	34
Inadequate health care	18
Parent/child conflict	10
Child under 1 year old who has withdrawal symptoms/born affected by drug exposure	11
Child acting out sexually	15
Abandonment/lack of caretaker	11
Child substance abuse	10
Exposure to hazards	34
Sexual abuse (Unknown if CPSL perpetrator)	6
Injury caused by other person	3
Adoption disruption/dissolution	0
Isolation	0
Not reported	0
Placed for care/ Adoption in violation of law	0
Child under 1 year old who is identified as having fetal alcohol spectrum disorder	0

ALLEGHENY COUNTY

URBAN / POPULATION • 1,230,360 / POPULATION UNDER 18 • 234,911







275 TOTAL ALLEGATIONS

Sexual abuse

Physical abuse/bodily injury

14 (51%)

Reasonable likelihood of bodily injury

7 (2.5%)

Engaging in per se acts

1 (0.4%)

Likelihood of sexual abuse/exploitation

Serious mental injury

0 (0.0%)

Munchausen Syndrome



127 (46.2%)

101 (36.7%)

25 (9.1%)

Serious physical neglect

0 (0.0%)

By Proxy/medical abuse

2017 FATALITIES

1/40 → † 0 † 1

2017 NEAR FATALITIES

8/88 ▶ † 5 † 3

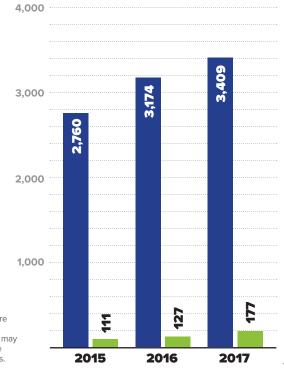


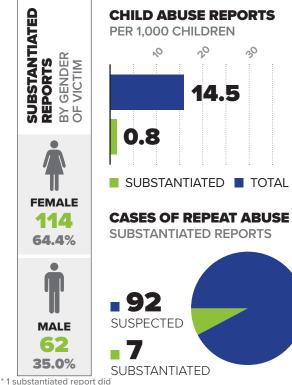
2017 REPORTS OF **CHILD ABUSE**

■ TOTAL REPORTS

SUBSTANTIATED REPORTS

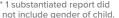
NOTE: CPS and GPS data reported were investigated and substantiated by the county children and youth agency and may vary from statewide data which include both county and regional investigations







14.5

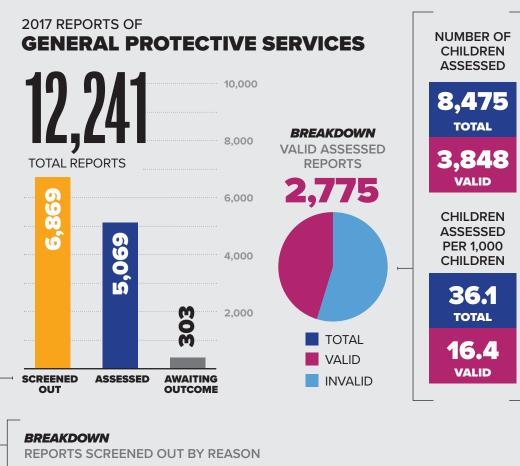


\$47,626,451 **EXPENDITURES** CHILD ABUSE **INVESTIGATIONS AND GENERAL**

PROTECTIVE SERVICES ASSESSMENTS



NOTE: Expenditures include only state funding



1,126

Previously assessed for same concern

206

Insufficient information

0

to other

Referral to community s

45

state)

ò

(Ont

Courtesy visit

0

enforcement only

5,000

4,000

3.000

2,000

1,000

Referral did not allege abuse/neglect

Other

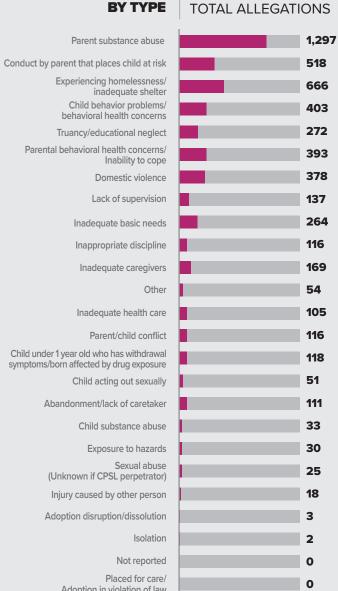
0

Information only

0

No face-to-face contact/no further action

Face-to-face contact/ no abuse or neglect



VALID GPS

ALLEGATIONS

5,279

Placed for care/ Adoption in violation of law Child under 1 year old who is identified as having fetal alcohol spectrum disorder



ARMSTRONG COUNTY

RURAL / POPULATION • 67.512 / POPULATION UNDER 18 • 13.204



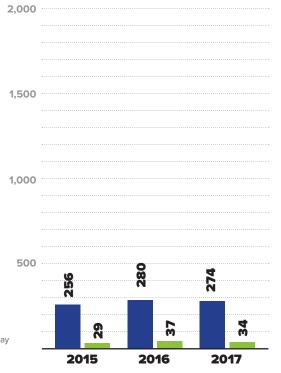


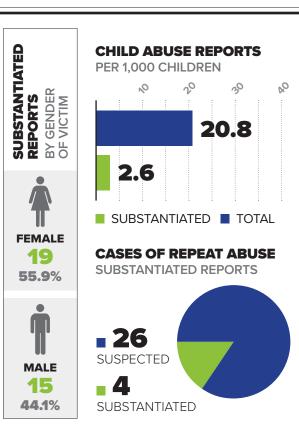
2017 REPORTS OF **CHILD ABUSE**

TOTAL REPORTS

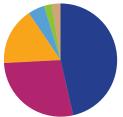
SUBSTANTIATED REPORTS

NOTE: CPS and GPS data reported were investigated and substantiated by the county children and youth agency and may vary from statewide data which include both county and regional investigations









ALLEGATIONS

20 (46 5%) Sexual abuse

12 (27.9%)

Physical abuse/bodily injury

7 (16.3%) Reasonable likelihood of bodily injury

2 (4.7%) Likelihood of

sexual abuse/exploitation

1 (2.3%) Serious physical neglect

1 (2.3%) Engaging in per se acts


0 (0.0%) Serious mental injury

Munchausen Syndrome By Proxy/medical abuse

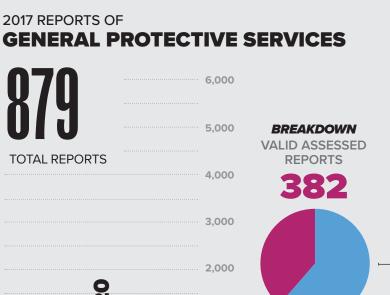
0 (0.0%)

\$841,956

EXPENDITURES CHILD ABUSE **INVESTIGATIONS AND GENERAL** PROTECTIVE SERVICES ASSESSMENTS



2017 FATALITIES 0/40 > † o † o **2017 NEAR FATALITIES** 0/88 > † 0 † 0



1,000

AWAITING

OUTCOME

TOTAL

VALID

INVALID



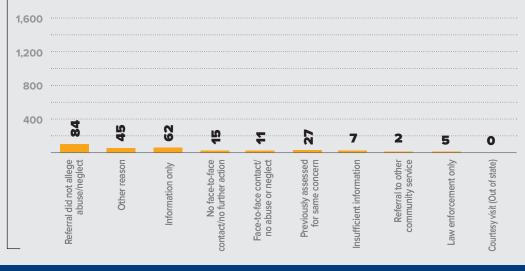
BREAKDOWN

258

SCREENED

REPORTS SCREENED OUT BY REASON

ASSESSED



VALID GPS ALLEGATIONS BY TYPE

Parent substance abuse	141
Conduct by parent that places child at risk	82
Experiencing homelessness/ inadequate shelter	86
Child behavior problems/ behavioral health concerns	66
Truancy/educational neglect	62
Parental behavioral health concerns/ Inability to cope	61
Domestic violence	35
Lack of supervision	26
Inadequate basic needs	40
Inappropriate discipline	34
Inadequate caregivers	35
Other	16
Inadequate health care	15
Parent/child conflict	11
Child under 1 year old who has withdrawal symptoms/born affected by drug exposure	18
Child acting out sexually	22
Abandonment/lack of caretaker	5
Child substance abuse	4
Exposure to hazards	2
Sexual abuse (Unknown if CPSL perpetrator)	4
Injury caused by other person	4
Adoption disruption/dissolution	1
Isolation	0
Not reported	0
Placed for care/ Adoption in violation of law	0
Child under 1 year old who is identified as having fetal alcohol spectrum disorder	0

BEAVER COUNTY

URBAN / POPULATION • 169.205 / POPULATION UNDER 18 • 33.432

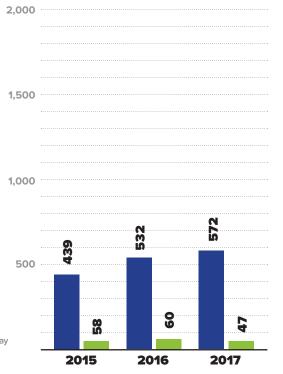


2017 REPORTS OF **CHILD ABUSE**

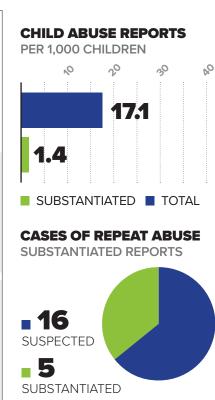
TOTAL REPORTS

SUBSTANTIATED **RFPORTS**

NOTE: CPS and GPS data reported were investigated and substantiated by the county children and youth agency and may vary from statewide data which include both county and regional investigations

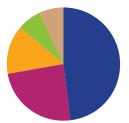








SUBSTANTIATED REPORTS



ALLEGATIONS

28 (48.3%) Sexual abuse

14 (241%)

Physical abuse/bodily injury

8 (13 8%)

Reasonable likelihood of bodily injury

4 (6.9%)

Serious physical neglect

4 (6.9%)

Engaging in per se acts

0 (0.0%)

Likelihood of sexual abuse/exploitation

0 (0.0%)

Serious mental injury

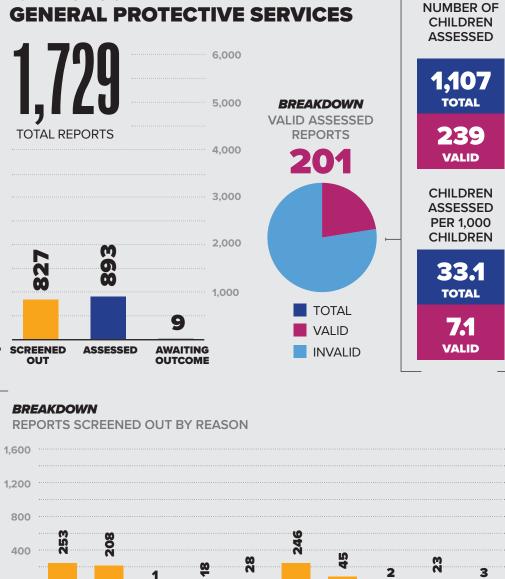
0 (0.0%)

Munchausen Syndrome By Proxy/medical abuse

EXPENDITURES CHILD ABUSE **INVESTIGATIONS AND GENERAL** PROTECTIVE SERVICES ASSESSMENTS



2017 FATALITIES 0/40 > † o † o **2017 NEAR FATALITIES 1/88** ▶ † 1 † 0



Face-to-face c no abuse or r

2017 REPORTS OF

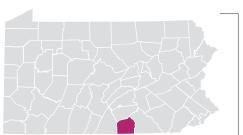
Referral did not allege abuse/neglect

DREN SSED VALID GPS ALLEGATIONS BY TYPE

(Ont

Parent substance abuse	64
Conduct by parent that places child at risk	13
Experiencing homelessness/ inadequate shelter	40
Child behavior problems/ behavioral health concerns	26
Truancy/educational neglect	22
Parental behavioral health concerns/ Inability to cope	19
Domestic violence	4
Lack of supervision	15
Inadequate basic needs	17
Inappropriate discipline	19
Inadequate caregivers	4
Other	23
Inadequate health care	11
Parent/child conflict	17
Child under 1 year old who has withdrawal symptoms/born affected by drug exposure	14
Child acting out sexually	5
Abandonment/lack of caretaker	11
Child substance abuse	2
Exposure to hazards	0
Sexual abuse (Unknown if CPSL perpetrator)	0
Injury caused by other person	0
Adoption disruption/dissolution	0
Isolation	0
Not reported	0
Placed for care/	0
Adoption in violation of law Child under 1 year old who is identified as having fetal alcohol spectrum disorder	0

RURAL / POPULATION • 48.852 / POPULATION UNDER 18 • 10.071



CHILD ABUSE REPORTS

■ SUBSTANTIATED ■ TOTAL

CASES OF REPEAT ABUSE

SUBSTANTIATED REPORTS

18.5

PER 1,000 CHILDREN

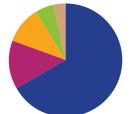
4.1

13

SUSPECTED

SUBSTANTIATED





ALLEGATIONS

38 (66.7%) Sexual abuse

8 (14 0%)

Physical abuse/bodily injury

6 (10.5%) Reasonable likelihood

Serious physical neglect

2 (3.5%)

Engaging in per se acts

0 (0.0%)

sexual abuse/exploitation

Serious mental injury

0 (0.0%)

Munchausen Syndrome



of bodily injury

3 (5.3%)

Likelihood of

0 (0.0%)

By Proxy/medical abuse

BEDFORD COUNTY

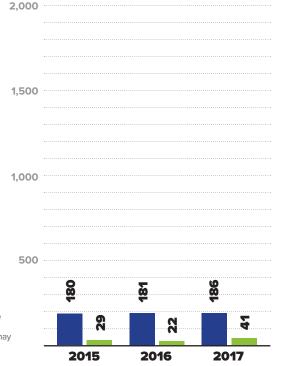
2017 REPORTS OF **CHILD ABUSE**

TOTAL REPORTS

SUBSTANTIATED REPORTS

NOTE: CPS and GPS data reported were investigated and substantiated by the county children and youth agency and may vary from statewide data which include both county and regional investigations

\$396,313







2017 FATALITIES 0/40 > † o † o

2017 NEAR FATALITIES

0/88 > † 0 † 0

EXPENDITURES CHILD ABUSE **INVESTIGATIONS AND GENERAL** PROTECTIVE SERVICES ASSESSMENTS



7

Insufficient information

1

Referral to community s

4

enforcement

0

of

(Ont

Courtesy visit

800

400

77

Referral did not allege abuse/neglect

5

7

No face-to-face contact/no further action

Face-to-face contact/ no abuse or neglect

Previously assessed for same concern

VALID GPS ALLEGATIONS BY TYPE TOTAL ALLEGATIONS Parent substance abuse Conduct by parent that places child at risk Experiencing homelessness/ inadequate shelter Child behavior problems/ behavioral health concerns Truancy/educational neglect Parental behavioral health concerns/ Inability to cope Domestic violence Lack of supervision Inadequate basic needs Inappropriate discipline Inadequate caregivers Other Inadequate health care Parent/child conflict Child under 1 year old who has withdrawal symptoms/born affected by drug exposure Child acting out sexually Abandonment/lack of caretaker Child substance abuse Exposure to hazards Sexual abuse

(Unknown if CPSL perpetrator)

Injury caused by other person

Adoption disruption/dissolution

Adoption in violation of law

Child under 1 year old who is identified as having fetal alcohol spectrum disorder

Isolation

Not reported

Placed for care/



95

51

47

32

37

35

25

20

10

11

22

19

3

14

3

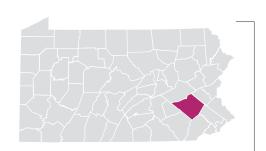
3

0

NOTES: A report may have more than one allegation for each report; therefore, the total number of allegations will be greater than the total number of reports. In some reports, more than one child was assessed with valid allegations; therefore, the number of children assessed exceeds the number of valid assessed reports.

BERKS COUNTY

URBAN / POPULATION • 414.097 / POPULATION UNDER 18 • 94.844



CHILD ABUSE REPORTS

13.7

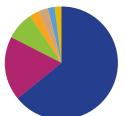
■ SUBSTANTIATED ■ TOTAL

CASES OF REPEAT ABUSE

SUBSTANTIATED REPORTS

PER 1,000 CHILDREN







167 (64.2%)

Physical abuse/bodily injury

21 (8.1%)

Serious physical neglect

7 (2.7%)

Reasonable likelihood of bodily injury

7 (2.7%)

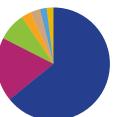
Engaging in per se acts

5 (1.9%)

Likelihood of sexual abuse/exploitation

5 (1.9%)

Munchausen Syndrome By Proxy/medical abuse

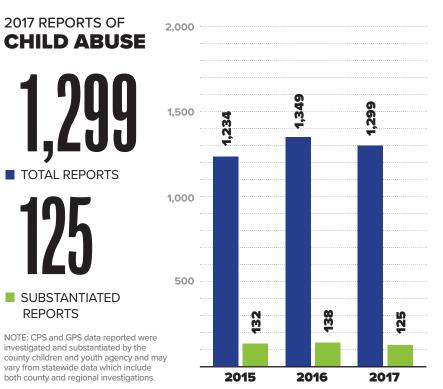


Sexual abuse

48 (18 5%)

Serious mental injury

0 (0.0%)







\$4,241,912

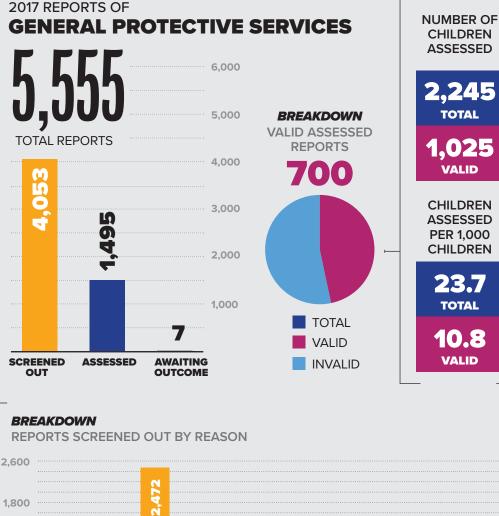
EXPENDITURES CHILD ABUSE **INVESTIGATIONS AND GENERAL** PROTECTIVE SERVICES ASSESSMENTS



2017 FATALITIES 3/40 + †1 †2 **2017 NEAR FATALITIES** 1/88 + † 0 † 1

NOTE: Expenditures include only state funding

REPORTS



412

Referral to community s

56

enforcement only

9

state)

ò

(Ont

Courtesy visit

233

Previously assessed for same concern

Insufficient information

276

Face-to-face contact/ no abuse or neglect

No face-to-face contact/no further action

only

Information

1,800

1,000

200

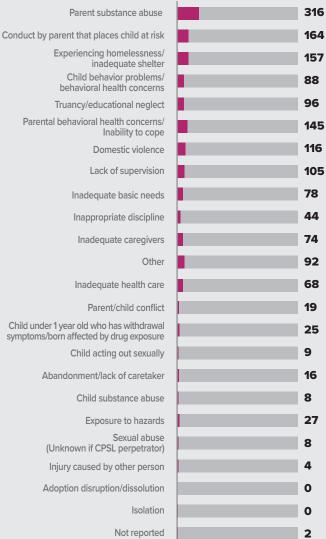
176

Other

28

Referral did not allege abuse/neglect

VALID GPS ALLEGATIONS BY TYPE



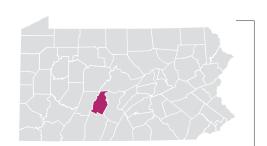
Placed for care/

Adoption in violation of law

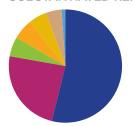
Child under 1 year old who is identified as having fetal alcohol spectrum disorder 1,661

BLAIR COUNTY

RURAL // POPULATION • 125,917 / POPULATION UNDER 18 • 26,013







189 TOTAL ALLEGATIONS

■ **102** (54.0%) Sexual abuse

45 (23.8%)

Physical abuse/bodily injury

11 (5.8%) Serious physical neglect

11 (5.8%)
Reasonable likelihood of bodily injury

10 (5.3%) Serious mental injury

8 (4.2%)

Engaging in per se acts

2 (1.1%)

Likelihood of sexual abuse/exploitation

0 (0.0%)

Munchausen Syndrome By Proxy/medical abuse



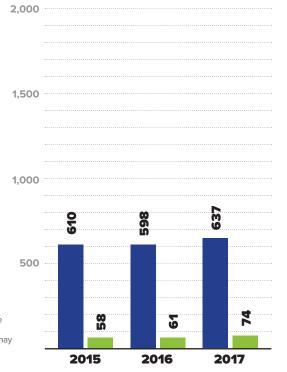
637

■ TOTAL REPORTS

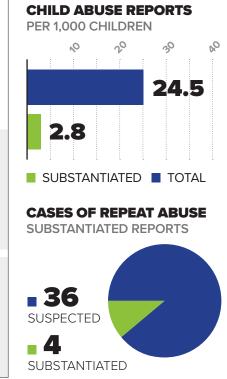
74

SUBSTANTIATED REPORTS

NOTE: CPS and GPS data reported were investigated and substantiated by the county children and youth agency and may vary from statewide data which include both county and regional investigations.









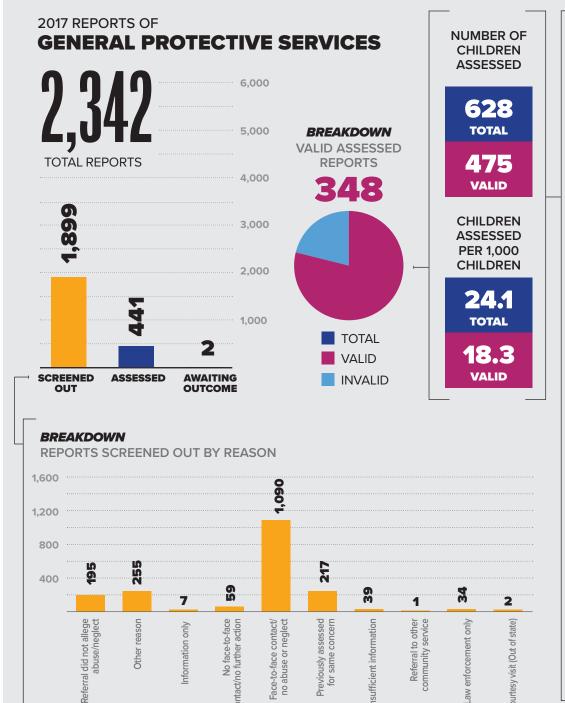


NOTE: Expenditures include only state funding.

COUNTY

STATE

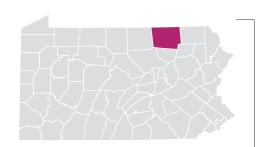
PROTECTIVE SERVICES ASSESSMENTS



VALID GPS ALLEGATIONS BY TYPE

137	Parent substance abuse
66	Conduct by parent that places child at risk
51	Experiencing homelessness/ inadequate shelter
57	Child behavior problems/ behavioral health concerns
80	Truancy/educational neglect
54	Parental behavioral health concerns/ Inability to cope
7	Domestic violence
28	Lack of supervision
19	Inadequate basic needs
21	Inappropriate discipline
28	Inadequate caregivers
21	Other
22	Inadequate health care
18	Parent/child conflict
31	Child under 1 year old who has withdrawal symptoms/born affected by drug exposure
10	Child acting out sexually
7	Abandonment/lack of caretaker
8	Child substance abuse
1	Exposure to hazards
1	Sexual abuse (Unknown if CPSL perpetrator)
2	Injury caused by other person
0	Adoption disruption/dissolution
0	Isolation
0	Not reported
1	Placed for care/ Adoption in violation of law
0	Child under 1 year old who is identified as having fetal alcohol spectrum disorder

RURAL / POPULATION • 61.808 / POPULATION UNDER 18 • 13.701



CHILD ABUSE REPORTS

SUBSTANTIATED TOTAL

CASES OF REPEAT ABUSE

SUBSTANTIATED REPORTS

25

SUSPECTED

SUBSTANTIATED

26.1

PER 1,000 CHILDREN

TYPES OF ALLEGATIONS SUBSTANTIATED REPORTS



Physical abuse/bodily injury

11 (17.2%)

Reasonable likelihood of bodily injury

2 (3.1%)

Engaging in per se acts

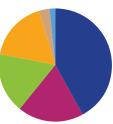
1 (1.6%)

Likelihood of sexual abuse/exploitation

0 (0%)

Serious mental injury

Munchausen Syndrome By Proxy/medical abuse



ALLEGATIONS

27 (42.2%) Sexual abuse

12 (18 8%)

11 (17.2%)

Serious physical neglect

0% (0.0%)

BRADFORD COUNTY

2017 REPORTS OF **CHILD ABUSE**

TOTAL REPORTS

SUBSTANTIATED REPORTS

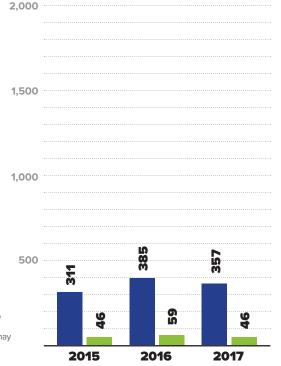
NOTE: CPS and GPS data reported were investigated and substantiated by the county children and youth agency and may vary from statewide data which include both county and regional investigations

\$1,015,734


EXPENDITURES CHILD ABUSE

INVESTIGATIONS AND GENERAL

PROTECTIVE SERVICES ASSESSMENTS



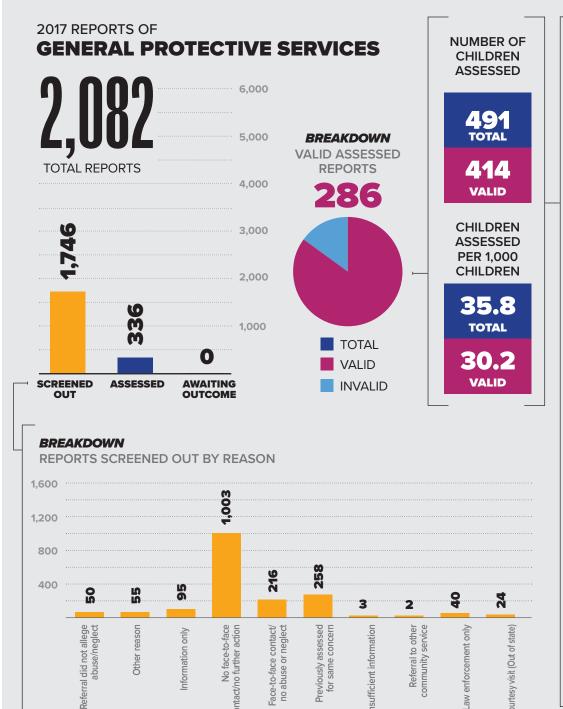






2017 FATALITIES 0/40 > † o † o **2017 NEAR FATALITIES 1/88** ▶ † 1 † 0

NOTE: Expenditures include only state funding. A 4th Quarter Expenditure Report was not submitted for SFY 2016-17. Expenditures are through March 31, 2017.



VALID GPS ALLEGATIONS BY TYPE

I .	
Parent substance abuse	99
Conduct by parent that places child at risk	79
Experiencing homelessness/ inadequate shelter	64
Child behavior problems/ behavioral health concerns	75
Truancy/educational neglect	22
Parental behavioral health concerns/ Inability to cope	63
Domestic violence	38
Lack of supervision	20
Inadequate basic needs	25
Inappropriate discipline	27
Inadequate caregivers	25
Other	14
Inadequate health care	10
Parent/child conflict	6
Child under 1 year old who has withdrawal symptoms/born affected by drug exposure	6
Child acting out sexually	31
Abandonment/lack of caretaker	10
Child substance abuse	8
Exposure to hazards	0
Sexual abuse (Unknown if CPSL perpetrator)	0
Injury caused by other person	0
Adoption disruption/dissolution	0
Isolation	0
Not reported	0
Placed for care/	0
Adoption in violation of law Child under 1 year old who is identified as having fetal alcohol spectrum disorder	0

2017 REPORTS OF

■ TOTAL REPORTS

SUBSTANTIATED

investigated and substantiated by the

REPORTS

CHILD ABUSE

BUCKS COUNTY

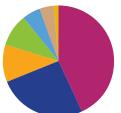
URBAN / POPULATION • 626.220 / POPULATION UNDER 18 • 134.141



CHILD ABUSE REPORTS

PER 1,000 CHILDREN







32 (43.2%)

Physical abuse/bodily injury

19 (25.7%)

Sexual abuse

8 (10.8%)

Reasonable likelihood of bodily injury

7 (9.5%)

4 (5.4%)

sexual abuse/exploitation

3 (4 1%)

Engaging in per se acts

Serious mental injury

Munchausen Syndrome



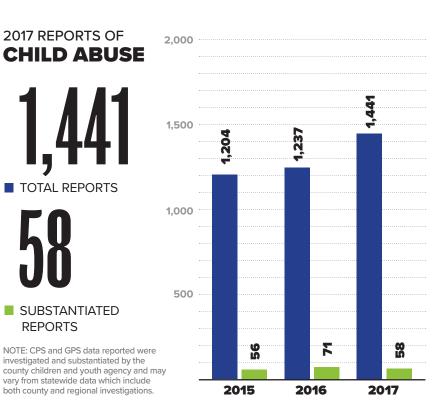
Serious physical neglect

Likelihood of

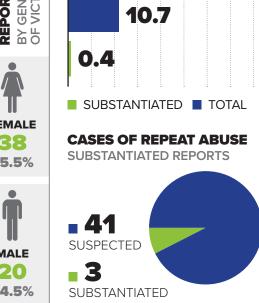
1 (1.4%)

O (0.0%)

By Proxy/medical abuse







\$11,830,904

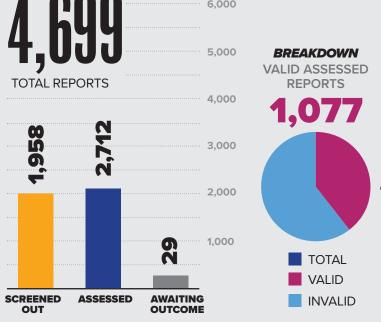
EXPENDITURES CHILD ABUSE

INVESTIGATIONS AND GENERAL PROTECTIVE SERVICES ASSESSMENTS



2017 FATALITIES 0/40 > † o † o **2017 NEAR FATALITIES** 2/88 > 12 10





NUMBER OF CHILDREN ASSESSED

4,500 TOTAL

1,567

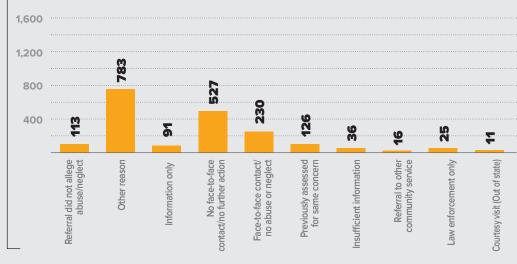
CHILDREN ASSESSED PER 1,000 CHILDREN

33.5 TOTAL

11.7 VALID

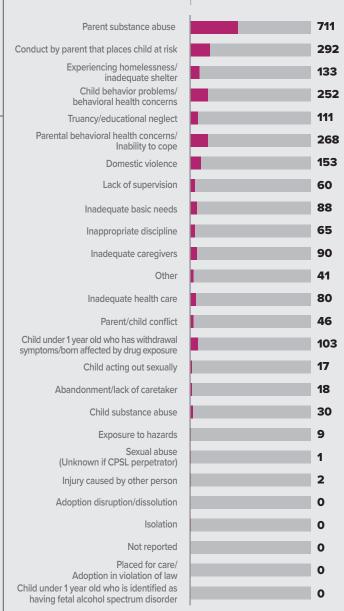
BREAKDOWN

REPORTS SCREENED OUT BY REASON

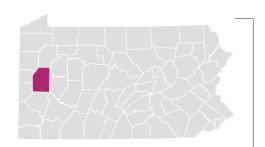


VALID GPS ALLEGATIONS BY TYPE

2,570



BUTLER COUNTY



RURAL // POPULATION • 185.974 / POPULATION UNDER 18 • 38.890

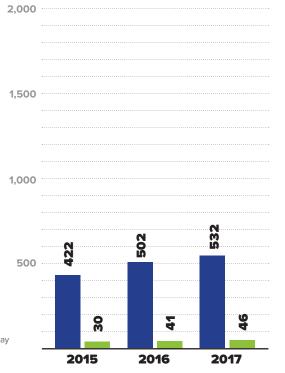
2017 REPORTS OF

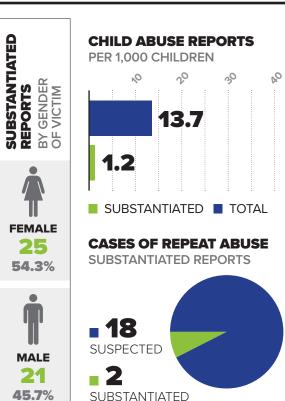
CHILD ABUSE

TOTAL REPORTS

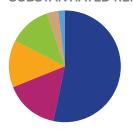
SUBSTANTIATED REPORTS

NOTE: CPS and GPS data reported were investigated and substantiated by the county children and youth agency and may vary from statewide data which include both county and regional investigations









ALLEGATIONS

31 (53.4%) Sexual abuse

9 (15.5%)

Physical abuse/bodily injury

8 (13.8%)

Reasonable likelihood of bodily injury

7 (12.1%)

Serious physical neglect

2 (3.4%)

Engaging in per se acts

1 (1.7%)

Likelihood of sexual abuse/exploitation

0 (0.0%)

Serious mental injury

0 (0.0%)

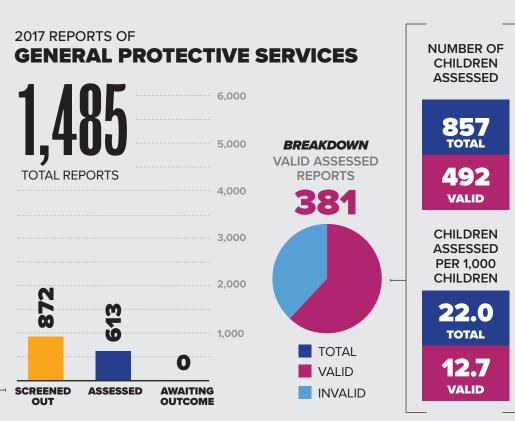
Munchausen Syndrome By Proxy/medical abuse

\$2,537,795

EXPENDITURES CHILD ABUSE **INVESTIGATIONS AND GENERAL** PROTECTIVE SERVICES ASSESSMENTS



2017 FATALITIES 1/40 → †1 †0 **2017 NEAR FATALITIES** 0/88 > † 0 † 0



33

Face-to-face c no abuse or r Ğ

BREAKDOWN

Referral did not allege abuse/neglect

1,600

1,200

800

400

REPORTS SCREENED OUT BY REASON

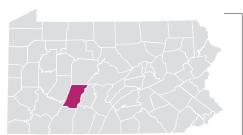
VALID GPS ALLEGATIONS BY TYPE

179	Parent substance abuse
53	Conduct by parent that places child at risk
83	Experiencing homelessness/ inadequate shelter
70	Child behavior problems/ behavioral health concerns
37	Truancy/educational neglect
51	Parental behavioral health concerns/ Inability to cope
26	Domestic violence
29	Lack of supervision
54	Inadequate basic needs
18	Inappropriate discipline
28	Inadequate caregivers
31	Other
15	Inadequate health care
4	Parent/child conflict
16	Child under 1 year old who has withdrawal symptoms/born affected by drug exposure
7	Child acting out sexually
10	Abandonment/lack of caretaker
5	Child substance abuse
6	Exposure to hazards
3	Sexual abuse (Unknown if CPSL perpetrator)
3	Injury caused by other person
1	Adoption disruption/dissolution
0	Isolation
0	Not reported
0	Placed for care/ Adoption in violation of law
0	Child under 1 year old who is identified as having fetal alcohol spectrum disorder



MBRIA COUNTY

RURAL / POPULATION • 137.762 / POPULATION UNDER 18 • 26.655



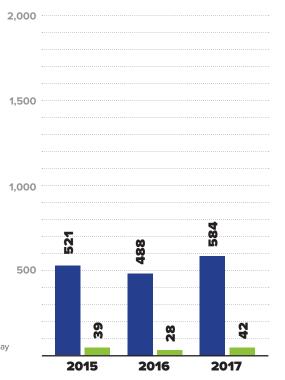


2017 REPORTS OF **CHILD ABUSE**

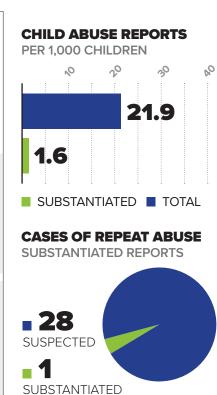
TOTAL REPORTS

SUBSTANTIATED REPORTS

NOTE: CPS and GPS data reported were investigated and substantiated by the county children and youth agency and may vary from statewide data which include both county and regional investigations.













TOTAL ALLEGATIONS

26 (42 6%) Sexual abuse

20 (32.8%)

Physical abuse/bodily injury

7 (11.5%)

Serious physical neglect

6 (9 8%)

Reasonable likelihood of bodily injury

2 (3.3%)

Likelihood of sexual abuse/exploitation

0 (0.0%)

Engaging in per se acts

O (0.0%)

Serious mental injury

0 (0.0%)

Munchausen Syndrome By Proxy/medical abuse

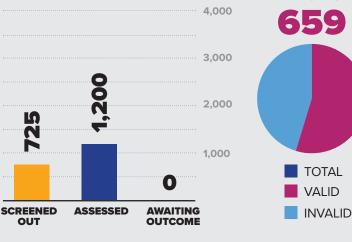
\$2,424,610

EXPENDITURES CHILD ABUSE **INVESTIGATIONS AND GENERAL** PROTECTIVE SERVICES ASSESSMENTS



2017 FATALITIES 0/40 > † o † o **2017 NEAR FATALITIES**







1,975 **TOTAL**

1,037 **VALID**

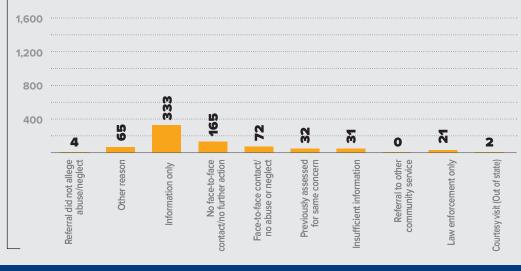
CHILDREN ASSESSED PER 1.000 **CHILDREN**

74.1 TOTAL

38.9 **VALID**

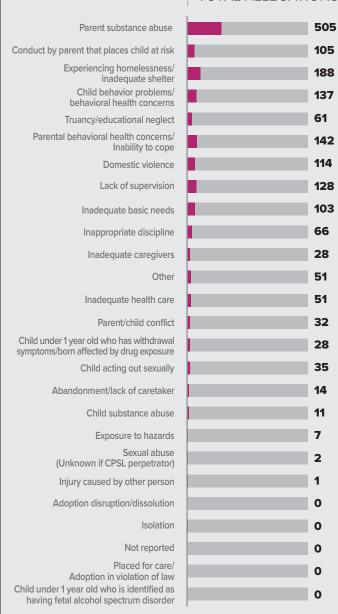


REPORTS SCREENED OUT BY REASON



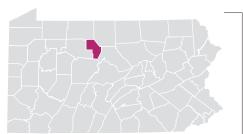
VALID GPS ALLEGATIONS BY TYPE

1,809



AMERON COUNTY

RURAL // POPULATION • 4.807 / POPULATION UNDER 18 • 847








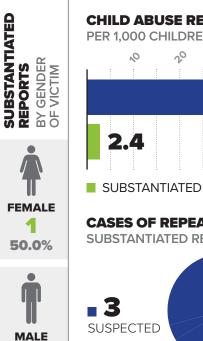
2017 REPORTS OF **CHILD ABUSE**

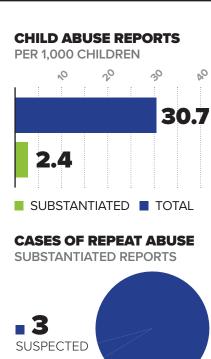
■ TOTAL REPORTS

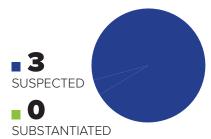
SUBSTANTIATED **RFPORTS**

NOTE: CPS and GPS data reported were investigated and substantiated by the county children and youth agency and may vary from statewide data which include both county and regional investigations









TYPES OF ALLEGATIONS

SUBSTANTIATED REPORTS



TOTAL ALLEGATIONS

1 (50.0%) Sexual abuse

1 (50.0%) Serious physical neglect

O (0.0%)

Physical abuse/bodily injury

0 (0.0%)

Reasonable likelihood of bodily injury

0 (0.0%)

Engaging in per se acts

0 (0.0%)

Likelihood of sexual abuse/exploitation

0 (0.0%)


Serious mental injury

O (0.0%)

Munchausen Syndrome By Proxy/medical abuse

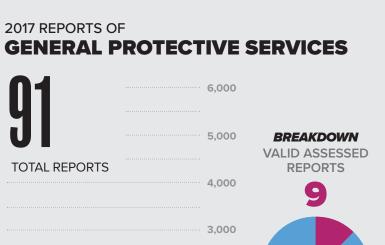
\$191,178

EXPENDITURES CHILD ABUSE INVESTIGATIONS AND GENERAL PROTECTIVE SERVICES ASSESSMENTS



50.0%

2017 FATALITIES 0/40 > † o † o **2017 NEAR FATALITIES** 0/88 > † 0 † 0



2.000


1,000

AWAITING

OUTCOME

TOTAL VALID

INVALID

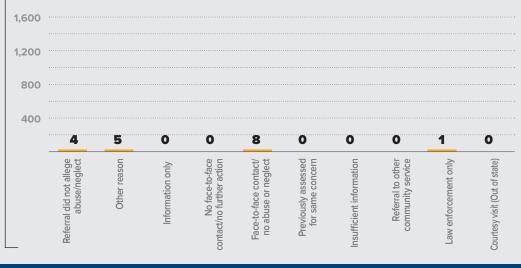


BREAKDOWN

SCREENED

REPORTS SCREENED OUT BY REASON

ASSESSED



VALID GPS ALLEGATIONS BY TYPE

3	Parent substance abuse
2	Conduct by parent that places child at risk
2	Experiencing homelessness/ inadequate shelter
2	Child behavior problems/ behavioral health concerns
1	Truancy/educational neglect
1	Parental behavioral health concerns/ Inability to cope
	Domestic violence
1	Lack of supervision
1	Inadequate basic needs
C	Inappropriate discipline
C	Inadequate caregivers
C	Other
C	Inadequate health care
	Parent/child conflict
2	Child under 1 year old who has withdrawal symptoms/born affected by drug exposure
3	Child acting out sexually
C	Abandonment/lack of caretaker
C	Child substance abuse
C	Exposure to hazards
C	Sexual abuse (Unknown if CPSL perpetrator)
0	Injury caused by other person
0	Adoption disruption/dissolution
0	Isolation
	Not reported
	Placed for care/
	Adoption in violation of law Child under 1 year old who is identified as having fetal alcohol spectrum disorder

2017 REPORTS OF

TOTAL REPORTS

SUBSTANTIATED

NOTE: CPS and GPS data reported were

county children and youth agency and may

investigated and substantiated by the

vary from statewide data which include

both county and regional investigations

REPORTS

CHILD ABUSE

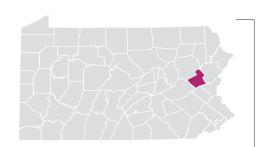
CARBON COUNTY

2.000

1.500

1,000

RURAL / POPULATION • 64.330 / POPULATION UNDER 18 • 12.763



CHILD ABUSE REPORTS

SUBSTANTIATED TOTAL

CASES OF REPEAT ABUSE

SUBSTANTIATED REPORTS

SUSPECTED

SUBSTANTIATED

19.0

PER 1,000 CHILDREN

SUBSTANTIATED REPORTS

BY GENDER OF VICTIM

FEMALE

16

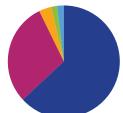
61.5%

MALE

10

38.5%







36 (63.2%)

17 (29.8%)

Reasonable likelihood of bodily injury

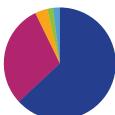
Likelihood of

Engaging in per se acts

O (0.0%)

Serious mental injury

Munchausen Syndrome By Proxy/medical abuse



Sexual abuse

Physical abuse/bodily injury

2 (3.5%)

1 (1.8%)

Serious physical neglect

1 (1.8%)

sexual abuse/exploitation

(0.0%)

0 (0.0%)

\$229,983 2016 \$232.73 M **EXPENDITURES** CHILD ABUSE \$354,758 2017 INVESTIGATIONS AND GENERAL

25

2015

225

2016

2017

2017 FATALITIES 0/40 > † o † o **2017 NEAR FATALITIES** 0/88 > † 0 † 0

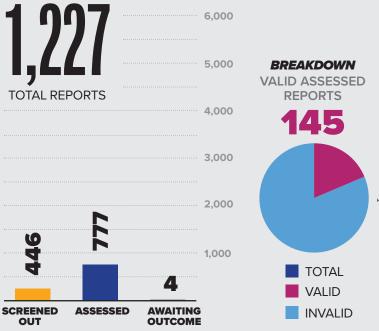
NOTE: Expenditures include only state funding

COUNTY

STATE

PROTECTIVE SERVICES ASSESSMENTS





NUMBER OF CHILDREN ASSESSED

1,238 TOTAL

211 VALID

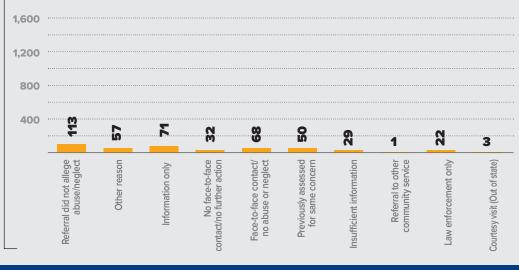
CHILDREN ASSESSED PER 1,000 CHILDREN

97.0 TOTAL

16.5 VALID



REPORTS SCREENED OUT BY REASON

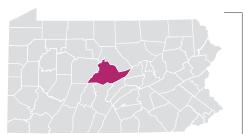


VALID GPS ALLEGATIONS BY TYPE

Parent substance abuse	105
Conduct by parent that places child at risk	24
Experiencing homelessness/ inadequate shelter	33
Child behavior problems/ behavioral health concerns	14
Truancy/educational neglect	18
Parental behavioral health concerns/ Inability to cope	35
Domestic violence	9
Lack of supervision	5
Inadequate basic needs	12
Inappropriate discipline	3
Inadequate caregivers	3
Other	13
Inadequate health care	21
Parent/child conflict	0
Child under 1 year old who has withdrawal symptoms/born affected by drug exposure	8
Child acting out sexually	0
Abandonment/lack of caretaker	0
Child substance abuse	4
Exposure to hazards	1
Sexual abuse (Unknown if CPSL perpetrator)	0
Injury caused by other person	1
Adoption disruption/dissolution	0
Isolation	0
Not reported	0
Placed for care/ Adoption in violation of law	0
Child under 1 year old who is identified as having fetal alcohol spectrum disorder	0

CENTRE COUNTY

RURAL / POPULATION • 159.178 / POPULATION UNDER 18 • 24.447

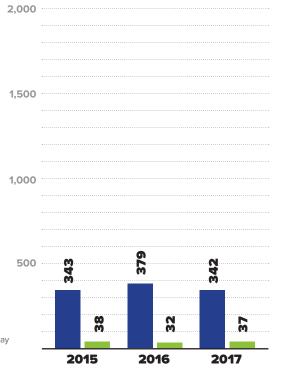


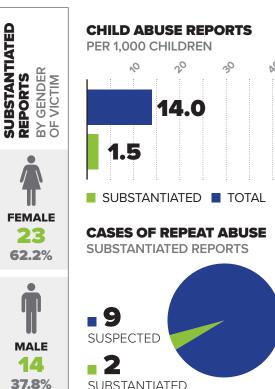
2017 REPORTS OF **CHILD ABUSE**

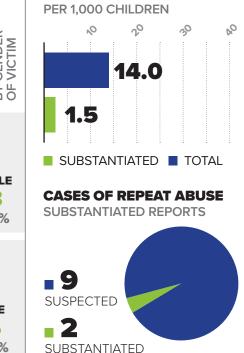
TOTAL REPORTS

SUBSTANTIATED **RFPORTS**

NOTE: CPS and GPS data reported were investigated and substantiated by the county children and youth agency and may vary from statewide data which include both county and regional investigations.

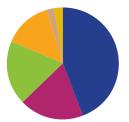








SUBSTANTIATED REPORTS



TOTAL **ALLEGATIONS**

19 (44.2%) Sexual abuse

8 (18 6%)

Physical abuse/bodily injury

8 (18.6%) Serious physical neglect

6 (14 0%)

Reasonable likelihood of bodily injury

1 (2.3%)

Engaging in per se acts

1 (2.3%)

Serious mental injury

0 (0.0%)

Likelihood of sexual abuse/exploitation

0 (0.0%)

2017 FATALITIES

Munchausen Syndrome By Proxy/medical abuse

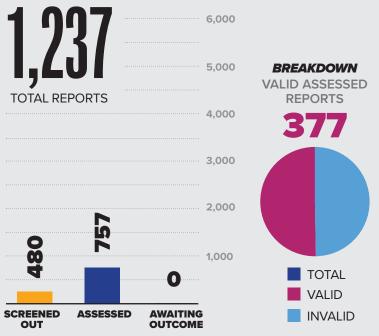
0/40 > † o † o **2017 NEAR FATALITIES** 1/88 > 11 10

\$1,045,790 **EXPENDITURES** CHILD ABUSE **INVESTIGATIONS AND GENERAL**

PROTECTIVE SERVICES ASSESSMENTS







NUMBER OF CHILDREN ASSESSED

1,021 TOTAL

> 500 VALID

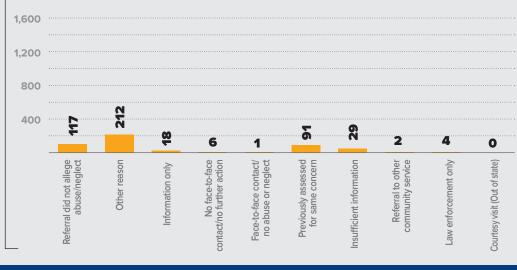
CHILDREN ASSESSED PER 1,000 CHILDREN

41.8 TOTAL 20.5

VALID

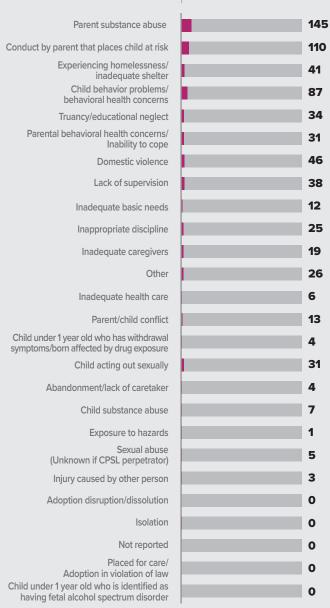
BREAKDOWN

REPORTS SCREENED OUT BY REASON



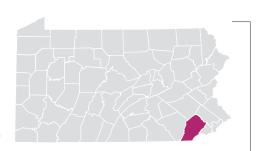
VALID GPS ALLEGATIONS BY TYPE

688



CHESTER COUNTY

URBAN / POPULATION • 512.028 / POPULATION UNDER 18 • 120.575



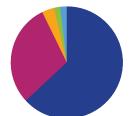
CHILD ABUSE REPORTS

PER 1,000 CHILDREN

9.1

TYPES OF ALLEGATIONS

SUBSTANTIATED REPORTS



106 TOTAL ALLEGATIONS

71 (67.0%) Sexual abuse

15 (14 2%)

Physical abuse/bodily injury

9 (8.5%)

Serious physical neglect

5 (4.7%)

Reasonable likelihood of bodily injury

4 (3.8%)

Likelihood of sexual abuse/exploitation

1 (0.9%)

Engaging in per se acts

1 (0.9%)

Munchausen Syndrome By Proxy/medical abuse

0 (0.0%)

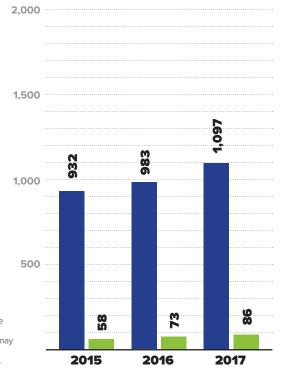
Serious mental injury



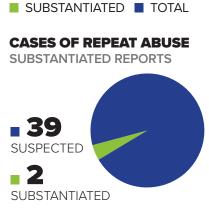
TOTAL REPORTS

SUBSTANTIATED REPORTS

NOTE: CPS and GPS data reported were investigated and substantiated by the county children and youth agency and may vary from statewide data which include both county and regional investigations.









INVESTIGATIONS AND GENERAL PROTECTIVE SERVICES ASSESSMENTS



2017 FATALITIES 1/40 → † 0 † 1 **2017 NEAR FATALITIES** 2/88 h 1 1 11

NOTE: Expenditures include only state funding. A 4th Quarter Expenditure Report was not submitted for SFY 2016-17. Expenditures are through March 31, 2017.



Face-to-face contact/ no abuse or neglect

2017 REPORTS OF

800

400

Referral did not allege abuse/neglect 289

210

SER OF DREN SSED VALID GPS ALLEGATIONS BY TYPE

95

(Ont

83

7

18	Parent substance abuse
87	Conduct by parent that places child at risk
72	Experiencing homelessness/ inadequate shelter
10	Child behavior problems/ behavioral health concerns
84	Truancy/educational neglect
59	Parental behavioral health concerns/ Inability to cope
42	Domestic violence
41	Lack of supervision
39	Inadequate basic needs
75	Inappropriate discipline
22	Inadequate caregivers
24	Other
30	Inadequate health care
45	Parent/child conflict
24	Child under 1 year old who has withdrawal symptoms/born affected by drug exposure
5	Child acting out sexually
7	Abandonment/lack of caretaker
15	Child substance abuse
8	Exposure to hazards
8	Sexual abuse (Unknown if CPSL perpetrator)
1	Injury caused by other person
0	Adoption disruption/dissolution
0	Isolation
0	Not reported
0	Placed for care/ Adoption in violation of law
0	Child under 1 year old who is identified as having fetal alcohol spectrum disorder

2017 REPORTS OF

TOTAL REPORTS

SUBSTANTIATED

investigated and substantiated by the

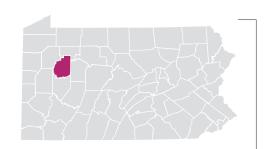
vary from statewide data which include

both county and regional investigations

REPORTS

CLARION COUNTY

RURAL / POPULATION • 38.939 / POPULATION UNDER 18 • 7.383

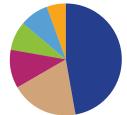


CHILD ABUSE REPORTS

23.3

PER 1,000 CHILDREN







17 (47.2%)

7 (19.4%)

Engaging in per se acts

4 (11.1%)

Physical abuse/bodily injury

3 (8.3%)

Serious physical neglect

3 (8.3%)

sexual abuse/exploitation

Reasonable likelihood

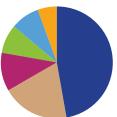
O (0.0%)

Serious mental injury

0 (0.0%)

By Proxy/medical abuse

0/88 > 10 10



Sexual abuse


Likelihood of

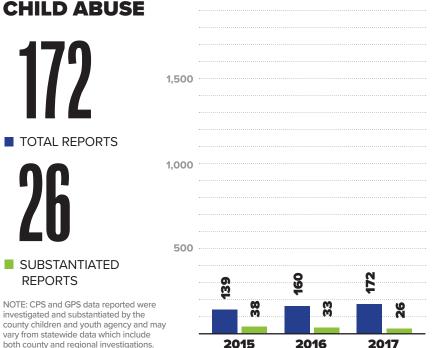
2 (5.6%)

of bodily injury

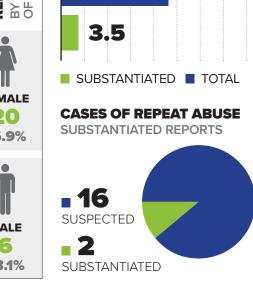
Munchausen Syndrome











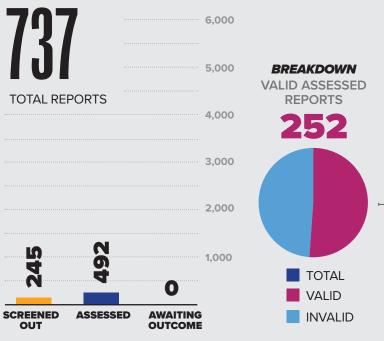


PROTECTIVE SERVICES ASSESSMENTS









NUMBER OF CHILDREN ASSESSED

721 TOTAL

345

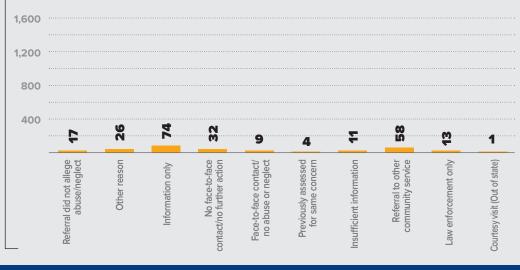
CHILDREN ASSESSED PER 1,000 CHILDREN

> 97.7 TOTAL

46.7

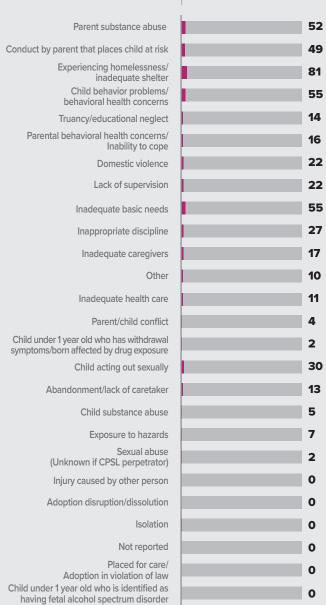
BREAKDOWN

REPORTS SCREENED OUT BY REASON



VALID GPS ALLEGATIONS BY TYPE

494



2017 REPORTS OF

TOTAL REPORTS

SUBSTANTIATED

NOTE: CPS and GPS data reported were

investigated and substantiated by the

RFPORTS

CHILD ABUSE

CLEARFIELD COUNTY

2.000

1.500

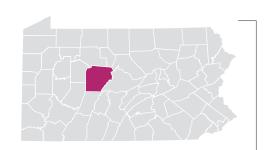
1,000

383

2015

2016

RURAL / POPULATION • 81.170 / POPULATION UNDER 18 • 15.289



CHILD ABUSE REPORTS

■ SUBSTANTIATED ■ TOTAL

CASES OF REPEAT ABUSE

SUBSTANTIATED REPORTS

SUSPECTED

SUBSTANTIATED

24.4

PER 1,000 CHILDREN







11 (39.3%)

Physical abuse/bodily injury

5 (17.9%)

Serious physical neglect

4 (14.3%)

Reasonable likelihood of bodily injury

1 (3.6%)

Likelihood of

0 (0.0%)

Engaging in per se acts

Munchausen Syndrome By Proxy/medical abuse



ALLEGATIONS

Sexual abuse

7 (25.0%)

sexual abuse/exploitation


O (0.0%)

Serious mental injury

0 (0.0%)

county children and youth agency and may vary from statewide data which include both county and regional investigations \$1,521,868

EXPENDITURES CHILD ABUSE **INVESTIGATIONS AND GENERAL** PROTECTIVE SERVICES ASSESSMENTS



SUBSTANTIATED REPORTS
BY GENDER
OF VICTIM

FEMALE

57.1%

MALE

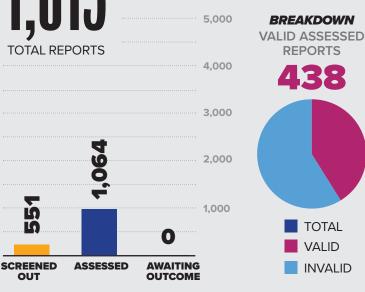
42.9%

373

2017

2017 FATALITIES 0/40 > † o † o **2017 NEAR FATALITIES** 0/88 > 10 10





NUMBER OF CHILDREN ASSESSED

> 1,514 TOTAL

> > **579** VALID

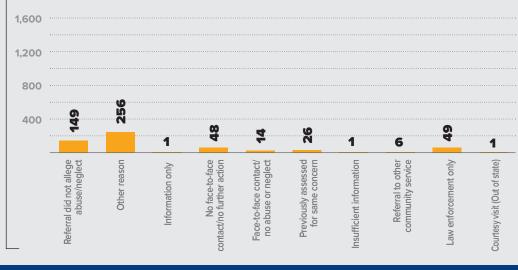
CHILDREN ASSESSED PER 1,000 CHILDREN

99.0 TOTAL

37.9
VALID

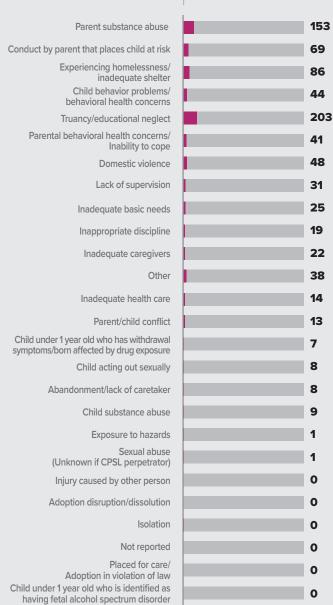
BREAKDOWN

REPORTS SCREENED OUT BY REASON



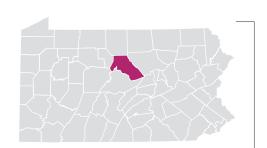
VALID GPS ALLEGATIONS BY TYPE

840



CLINTON COUNTY

RURAL // POPULATION • 39,536 / POPULATION UNDER 18 • 8,100



CHILD ABUSE REPORTS

■ SUBSTANTIATED ■ TOTAL

CASES OF REPEAT ABUSE

SUBSTANTIATED REPORTS

24.2

PER 1,000 CHILDREN

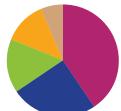
3.1

SUSPECTED

SUBSTANTIATED

0





13 (40.6%)

Physical abuse/bodily injury

8 (25.0%)

4 (12.6%)

Reasonable likelihood of bodily injury

2 (6.3%)

O (0.0%)

sexual abuse/exploitation

Serious mental injury

O (0.0%)

Munchausen Syndrome By Proxy/medical abuse



TOTAL ALLEGATIONS

Sexual abuse

5 (15.6%)

Serious physical neglect

Engaging in per se acts

Likelihood of

0 (0.0%)

2017 REPORTS OF **CHILD ABUSE**

TOTAL REPORTS

SUBSTANTIATED REPORTS

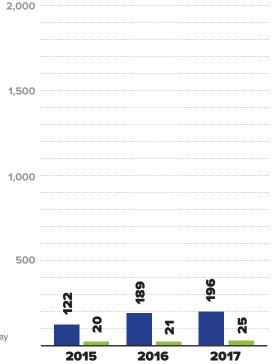
NOTE: CPS and GPS data reported were investigated and substantiated by the county children and youth agency and may vary from statewide data which include both county and regional investigations

\$829,730

EXPENDITURES CHILD ABUSE

PROTECTIVE SERVICES ASSESSMENTS

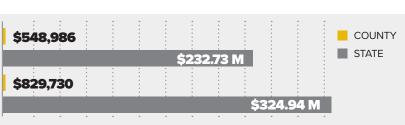
INVESTIGATIONS AND GENERAL



2016

2017

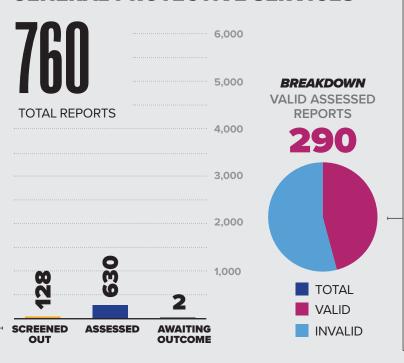




2017 FATALITIES 2/40 + † 2 † 0 **2017 NEAR FATALITIES** 0/88 > † 0 † 0



GENERAL PROTECTIVE SERVICES



NUMBER OF CHILDREN ASSESSED

> 951 TOTAL

> > **421**

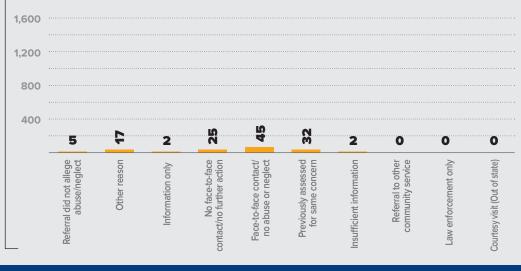
CHILDREN ASSESSED PER 1,000 CHILDREN

117.4 TOTAL

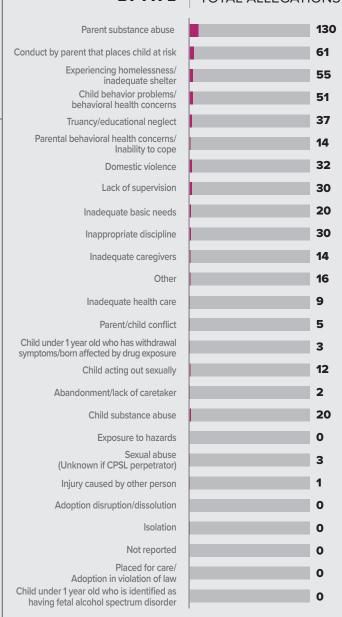
52.0 VALID

BREAKDOWN

REPORTS SCREENED OUT BY REASON



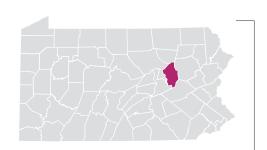
VALID GPS ALLEGATIONS BY TYPE



COLUMBIA COUNTY

2.000

RURAL / POPULATION • 66.772 / POPULATION UNDER 18 • 12.019



CHILD ABUSE REPORTS

SUBSTANTIATED TOTAL

CASES OF REPEAT ABUSE

SUBSTANTIATED REPORTS

10

SUSPECTED

SUBSTANTIATED

21.7

PER 1,000 CHILDREN





9 (34 6%)

Physical abuse/bodily injury

3 (11.5%)

Reasonable likelihood of bodily injury

2 (7.7%)

Serious physical neglect

2 (7.7%)

Engaging in per se acts

sexual abuse/exploitation

Serious mental injury

0 (0.0%)

Munchausen Syndrome By Proxy/medical abuse



10 (38.5%) Sexual abuse

0 (0.0%)

Likelihood of

0 (0.0%)

2017 REPORTS OF **CHILD ABUSE**

TOTAL REPORTS

SUBSTANTIATED REPORTS

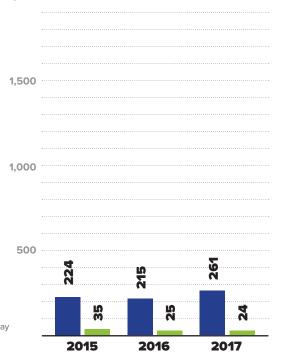
NOTE: CPS and GPS data reported were investigated and substantiated by the county children and youth agency and may vary from statewide data which include both county and regional investigations

\$525,142

EXPENDITURES CHILD ABUSE

INVESTIGATIONS AND GENERAL

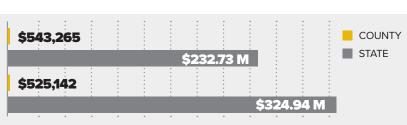
PROTECTIVE SERVICES ASSESSMENTS



2016

2017



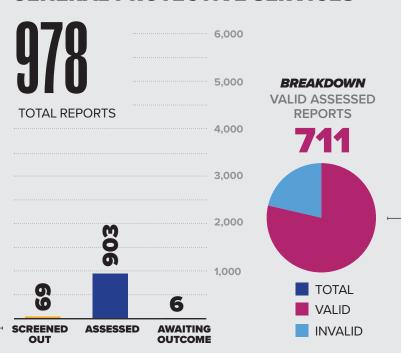


2017 FATALITIES 1/40 → † 0 † 1

2017 NEAR FATALITIES 0/88 > 10 10



GENERAL PROTECTIVE SERVICES



NUMBER OF CHILDREN ASSESSED

1,367

1.022

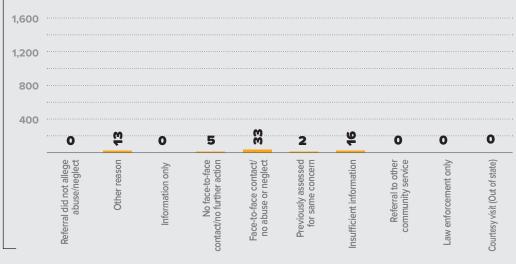
CHILDREN ASSESSED PER 1.000 **CHILDREN**

113.7 TOTAL

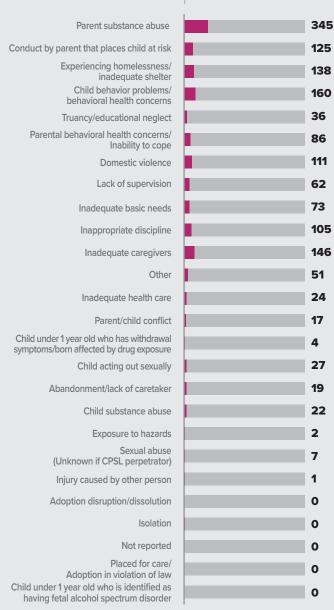
85.0 **VALID**

BREAKDOWN

REPORTS SCREENED OUT BY REASON



VALID GPS ALLEGATIONS BY TYPE



RURAL / POPULATION • 87.027 / POPULATION UNDER 18 • 18.726



CHILD ABUSE REPORTS

■ SUBSTANTIATED ■ TOTAL

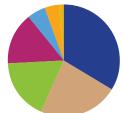
CASES OF REPEAT ABUSE

SUBSTANTIATED REPORTS

30.0

PER 1,000 CHILDREN







25 (33.8%)

17 (23.0%)

Engaging in per se acts

11 (14.9%)

Physical abuse/bodily injury

4 (5 4%)

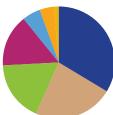
Likelihood of

3 (4.1%)

Reasonable likelihood of bodily injury

Serious mental injury

Munchausen Syndrome By Proxy/medical abuse



TOTAL ALLEGATIONS

Sexual abuse

13 (17.6%)

Serious physical neglect

sexual abuse/exploitation

1 (1.4%)

0 (0.0%)

2017 FATALITIES

0/40 > † o † o

2017 NEAR FATALITIES

2/88 h 1 1 1 1

RAWFORD COUNTY

2017 REPORTS OF **CHILD ABUSE**

TOTAL REPORTS

SUBSTANTIATED REPORTS

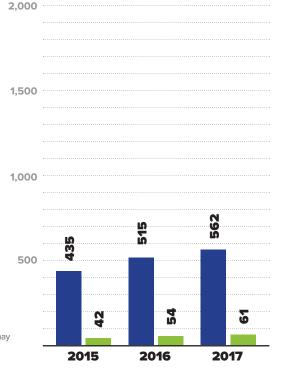
NOTE: CPS and GPS data reported were investigated and substantiated by the county children and youth agency and may vary from statewide data which include both county and regional investigations.

\$2,632,412

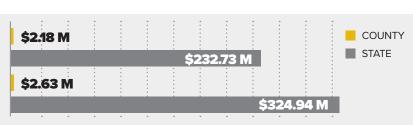
EXPENDITURES CHILD ABUSE

INVESTIGATIONS AND GENERAL

PROTECTIVE SERVICES ASSESSMENTS







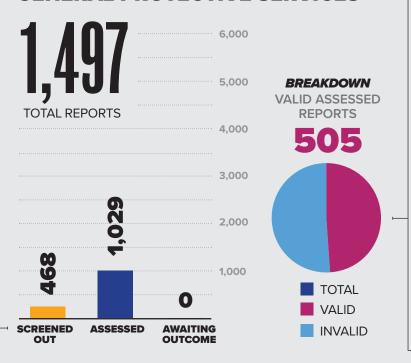
- 34

SUSPECTED

SUBSTANTIATED

2016 2017





NUMBER OF CHILDREN ASSESSED

1,673 TOTAL

809

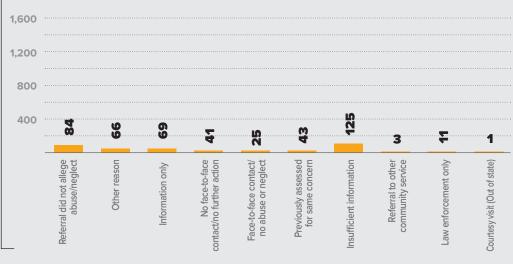
CHILDREN ASSESSED PER 1,000 CHILDREN

> 89.3 TOTAL

43.2

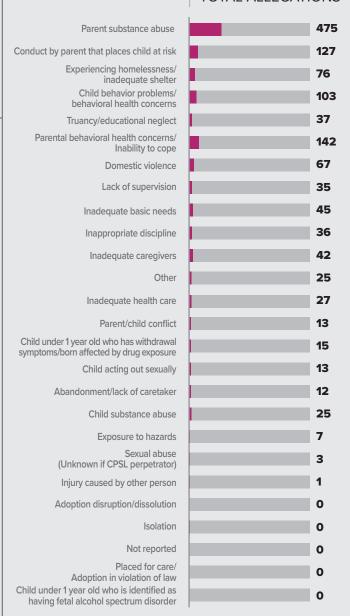
BREAKDOWN

REPORTS SCREENED OUT BY REASON



VALID GPS ALLEGATIONS BY TYPE

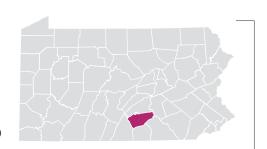
1,326TOTAL ALLEGATIONS



CUMBERLAND COUNTY

2.000

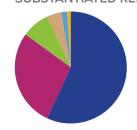
URBAN / POPULATION • 243.838 / POPULATION UNDER 18 • 49.680



CHILD ABUSE REPORTS

PER 1,000 CHILDREN







128 (57.1%) Sexual abuse

63 (281%)

Physical abuse/bodily injury

18 (8.0%) Serious physical neglect

9 (4 0%)

Engaging in per se acts

4 (1.8%)

Likelihood of sexual abuse/exploitation

2 (0.9%)

Serious mental injury

0 (0.0%)

Reasonable likelihood of bodily injury

0 (0.0%)

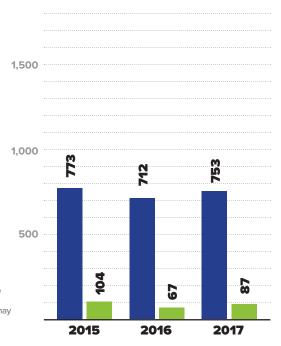
Munchausen Syndrome By Proxy/medical abuse



TOTAL REPORTS

SUBSTANTIATED REPORTS

NOTE: CPS and GPS data reported were investigated and substantiated by the county children and youth agency and may vary from statewide data which include both county and regional investigations








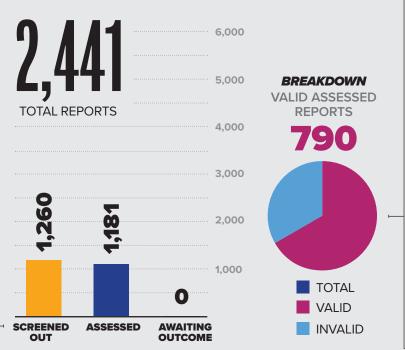


INVESTIGATIONS AND GENERAL PROTECTIVE SERVICES ASSESSMENTS









1,923

1,235

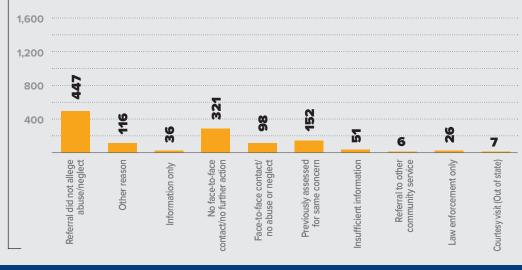
CHILDREN ASSESSED PER 1.000 **CHILDREN**

38.7 TOTAL

24.9 **VALID**

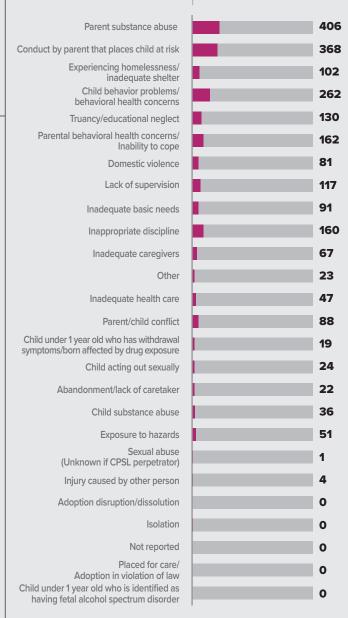
BREAKDOWN

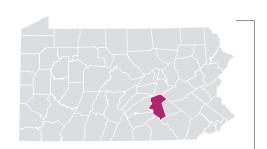
REPORTS SCREENED OUT BY REASON



VALID GPS ALLEGATIONS BY TYPE

2,261





CHILD ABUSE REPORTS

■ SUBSTANTIATED ■ TOTAL

CASES OF REPEAT ABUSE

SUBSTANTIATED REPORTS

23.6

PER 1,000 CHILDREN

3.0

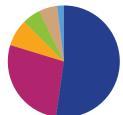
- 69

- 13

SUSPECTED

SUBSTANTIATED







215 (52.3%)

113 (275%)

Physical abuse/bodily injury

32 (78%)

Reasonable likelihood of bodily injury

Serious physical neglect

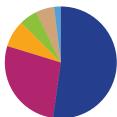
22 (5.4%)

Engaging in per se acts

sexual abuse/exploitation

0 (0.0%)

Munchausen Syndrome By Proxy/medical abuse



TOTAL ALLEGATIONS

Sexual abuse

22 (5.4%)

7 (17%)

Likelihood of

Serious mental injury

0 (0.0%)



URBAN / POPULATION • 271.962 / POPULATION UNDER 18 • 61.236

2017 REPORTS OF **CHILD ABUSE**

■ TOTAL REPORTS

SUBSTANTIATED REPORTS

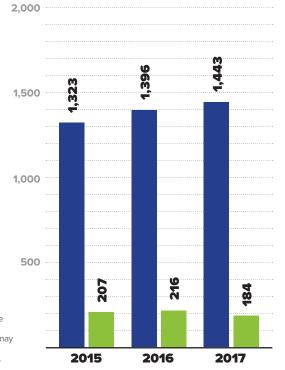
NOTE: CPS and GPS data reported were investigated and substantiated by the county children and youth agency and may vary from statewide data which include both county and regional investigations.

\$3,252,952

EXPENDITURES CHILD ABUSE

INVESTIGATIONS AND GENERAL

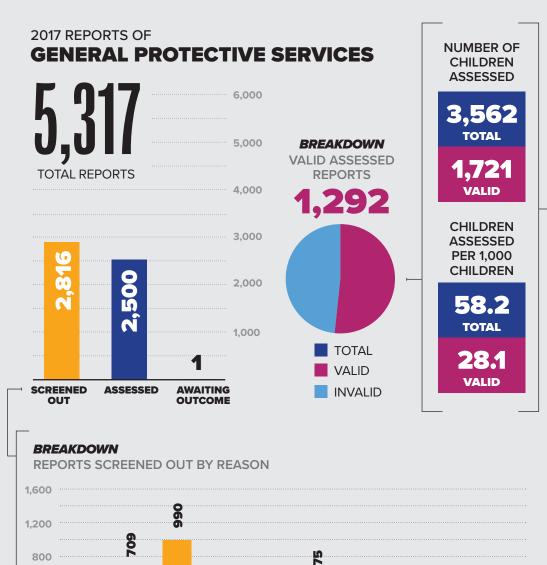
PROTECTIVE SERVICES ASSESSMENTS







2017 FATALITIES 1/40 → †1 †0 **2017 NEAR FATALITIES** 1/88 + † 0 † 1



2

No face-to-face contact/no further action

Information only

Face-to-face contact/ no abuse or neglect

Previously assessed for same concern

62

enforcement only

to other

Referral to community s

23

state)

of

(Ont

Courtesy visit

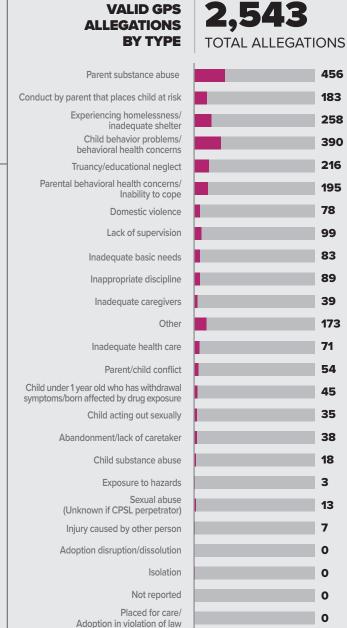
6

Insufficient information

400

Referral did not allege abuse/neglect

Other reason



Child under 1 year old who is identified as having fetal alcohol spectrum disorder

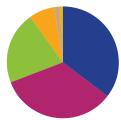
VALID GPS

DELAWARE COUNTY

URBAN / POPULATION • 562.316 / POPULATION UNDER 18 • 126.250







133 TOTAL ALLEGATIONS

47 (35.3%) Sexual abuse

45 (33 8%)

Physical abuse/bodily injury

28 (21.1%) Serious physical neglect

10 (7.5%)

Reasonable likelihood of bodily injury

2 (1.5%)

Engaging in per se acts

1 (1.5%)

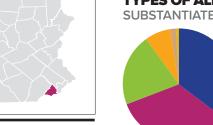
Serious mental injury

O (0.0%)

Likelihood of sexual abuse/exploitation

0 (0.0%)

Munchausen Syndrome By Proxy/medical abuse

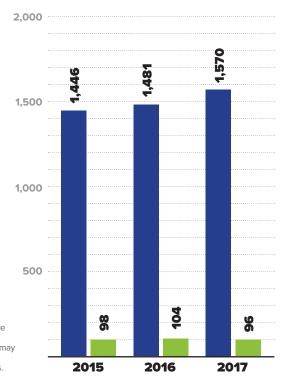


2017 REPORTS OF **CHILD ABUSE**

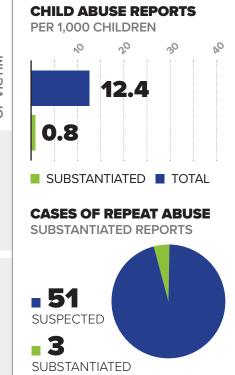
TOTAL REPORTS

SUBSTANTIATED REPORTS

NOTE: CPS and GPS data reported were investigated and substantiated by the county children and youth agency and may vary from statewide data which include both county and regional investigations.







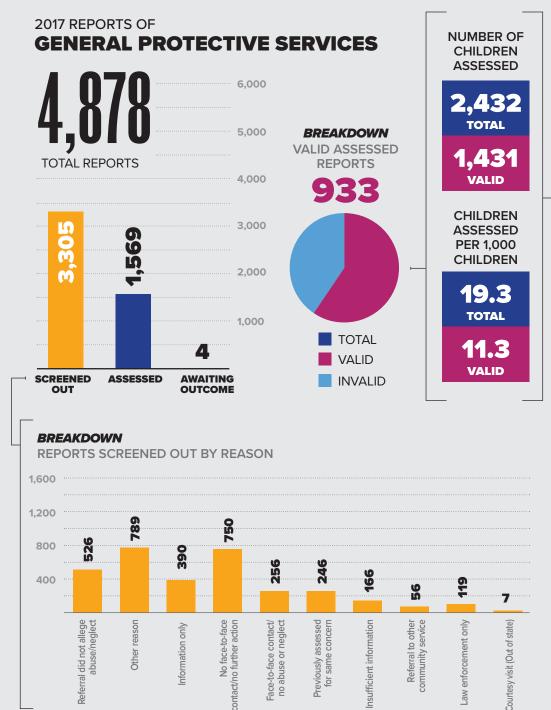
\$7,109,037 EXPENDITURES CHILD ABUSE **INVESTIGATIONS AND GENERAL**

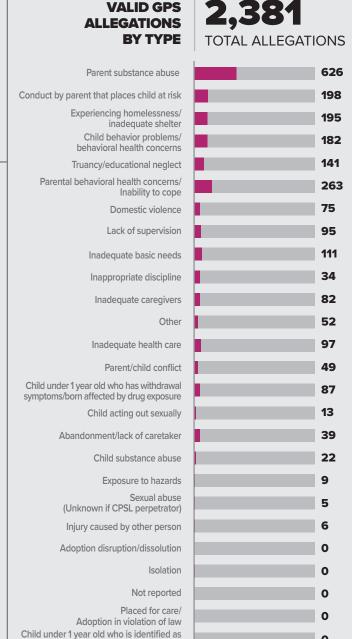
PROTECTIVE SERVICES ASSESSMENTS



2017 FATALITIES 2/40 h 12 10 **2017 NEAR FATALITIES** 4/88 + 13 11

NOTE: Expenditures include only state funding. A 4th Quarter Expenditure Report was not submitted for SFY 2016-17. Expenditures are through March 31, 2017.





having fetal alcohol spectrum disorder

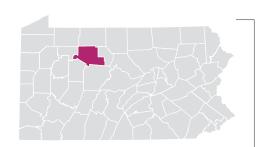
(Ont

Courtesy visit

VALID GPS

ELK COUNTY

RURAL // POPULATION • 31.111 / POPULATION UNDER 18 • 6.156



CHILD ABUSE REPORTS

SUBSTANTIATED TOTAL

CASES OF REPEAT ABUSE

SUBSTANTIATED REPORTS

10

O

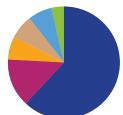
SUSPECTED

SUBSTANTIATED

20.0

PER 1,000 CHILDREN





TOTAL

Physical abuse/bodily injury

2 (6.9%)

Reasonable likelihood

2 (6.9%)

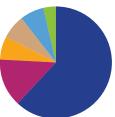
Likelihood of

1 (3.4%)

Serious physical neglect

O (0.0%)

Munchausen Syndrome



ALLEGATIONS

18 (62.1%) Sexual abuse

4 (13 8%)

of bodily injury

2 (6.9%)

Engaging in per se acts

sexual abuse/exploitation

Serious mental injury

0 (0.0%)

By Proxy/medical abuse

2017 REPORTS OF **CHILD ABUSE**

TOTAL REPORTS

SUBSTANTIATED REPORTS

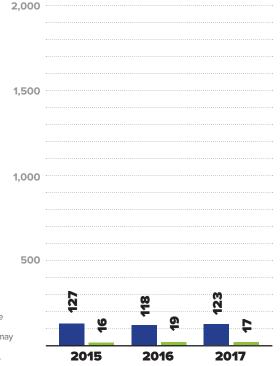
NOTE: CPS and GPS data reported were investigated and substantiated by the county children and youth agency and may vary from statewide data which include both county and regional investigations

\$386,873

EXPENDITURES CHILD ABUSE

PROTECTIVE SERVICES ASSESSMENTS


INVESTIGATIONS AND GENERAL



2016

2017

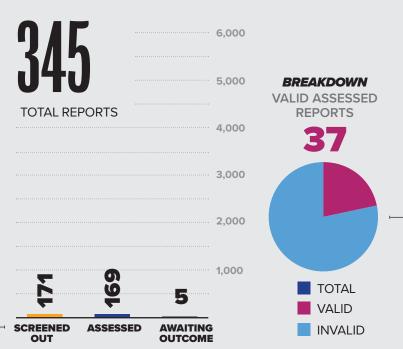




2017 FATALITIES 0/40 > † o † o **2017 NEAR FATALITIES** 0/88 > † 0 † 0



GENERAL PROTECTIVE SERVICES



NUMBER OF CHILDREN ASSESSED

> 233 TOTAL

> > 47

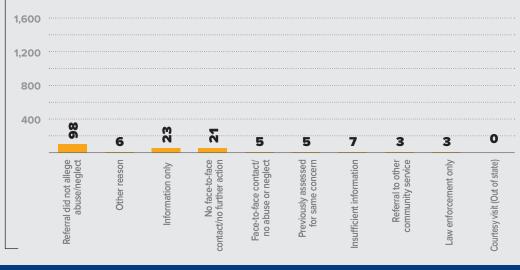
CHILDREN ASSESSED PER 1,000 CHILDREN

37.8 TOTAL

7.6 VALID

BREAKDOWN

REPORTS SCREENED OUT BY REASON

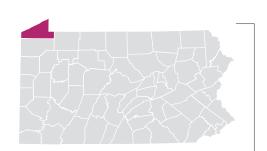


VALID GPS ALLEGATIONS BY TYPE

11	Parent substance abuse
5	Conduct by parent that places child at risk
4	Experiencing homelessness/ inadequate shelter
5	Child behavior problems/ behavioral health concerns
8	Truancy/educational neglect
5	Parental behavioral health concerns/ Inability to cope
4	Domestic violence
10	Lack of supervision
4	Inadequate basic needs
2	Inappropriate discipline
0	Inadequate caregivers
1	Other
1	Inadequate health care
0	Parent/child conflict
5	Child under 1 year old who has withdrawal symptoms/born affected by drug exposure
0	Child acting out sexually
1	Abandonment/lack of caretaker
0	Child substance abuse
0	Exposure to hazards
0	Sexual abuse (Unknown if CPSL perpetrator)
0	Injury caused by other person
0	Adoption disruption/dissolution
0	Isolation
0	Not reported
0	Placed for care/
0	Adoption in violation of law Child under 1 year old who is identified as having fetal alcohol spectrum disorder

ERIE COUNTY

URBAN / POPULATION • 279,133 / POPULATION UNDER 18 • 61,297

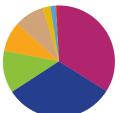


CHILD ABUSE REPORTS

20.2

PER 1,000 CHILDREN







44 (34.1%)

41 (31.8%)

Sexual abuse

16 (12 4%)

Reasonable likelihood

Engaging in per se acts

3 (2.3%)

Serious mental injury

2 (1.6%)

sexual abuse/exploitation

Munchausen Syndrome By Proxy/medical abuse



Physical abuse/bodily injury

Serious physical neglect

11 (8.5%)

of bodily injury

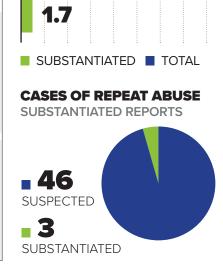
11 (8.5%)

Likelihood of

1 (0.8%)

2017 REPORTS OF 2.000 **CHILD ABUSE** 1.500 1,236 1,237 1,231 ■ TOTAL REPORTS 1,000 500 SUBSTANTIATED 102 NOTE: CPS and GPS data reported were investigated and substantiated by the county children and youth agency and may vary from statewide data which include 2015 2016 2017 both county and regional investigations.





\$4,590,575

EXPENDITURES CHILD ABUSE **INVESTIGATIONS AND GENERAL** PROTECTIVE SERVICES ASSESSMENTS




1/40 → †1 †0 **2017 NEAR FATALITIES** 1/88 + † 0 † 1

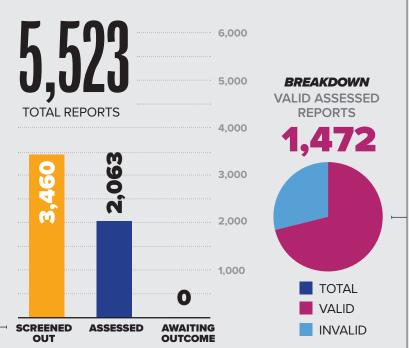
2017 FATALITIES

NOTE: Expenditures include only state funding

REPORTS



GENERAL PROTECTIVE SERVICES



NUMBER OF CHILDREN ASSESSED

2,947
TOTAL

1,907

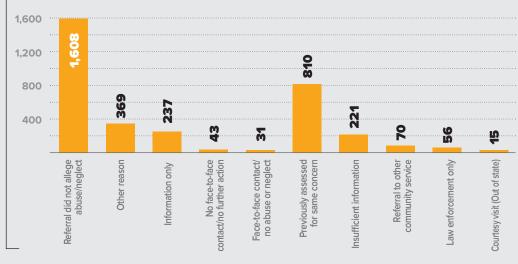
CHILDREN ASSESSED PER 1,000 CHILDREN

48.1 TOTAL

31.1 VALID

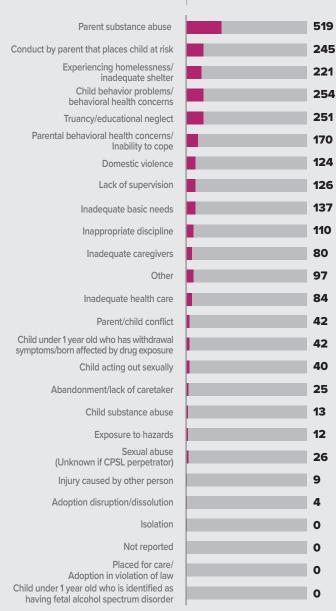
BREAKDOWN

REPORTS SCREENED OUT BY REASON



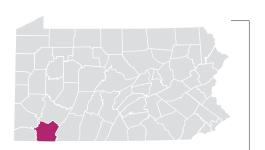
VALID GPS ALLEGATIONS BY TYPE

2,631



FAYETTE COUNTY

RURAL / POPULATION • 134.229 / POPULATION UNDER 18 • 26.266



CHILD ABUSE REPORTS

SUBSTANTIATED TOTAL

CASES OF REPEAT ABUSE

SUBSTANTIATED REPORTS

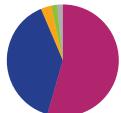
SUSPECTED

SUBSTANTIATED

24.3

PER 1,000 CHILDREN







35 (547%)

Physical abuse/bodily injury

25 (39.1%)

Sexual abuse

2 (3.1%)

Reasonable likelihood of bodily injury

Serious physical neglect

1 (1.6%)

Likelihood of

0 (0.0%)

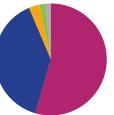
Engaging in per se acts

0 (0.0%)

Serious mental injury

O (0.0%)

Munchausen Syndrome By Proxy/medical abuse



1 (1.6%)

sexual abuse/exploitation

2017 REPORTS OF **CHILD ABUSE**

TOTAL REPORTS

SUBSTANTIATED REPORTS

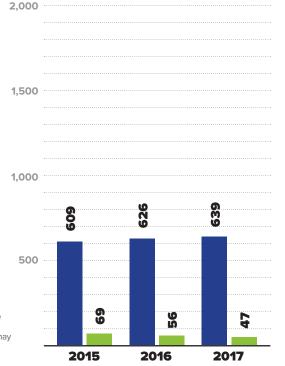
NOTE: CPS and GPS data reported were investigated and substantiated by the county children and youth agency and may vary from statewide data which include both county and regional investigations

\$1,524,902

EXPENDITURES CHILD ABUSE

PROTECTIVE SERVICES ASSESSMENTS

INVESTIGATIONS AND GENERAL



2016

2017



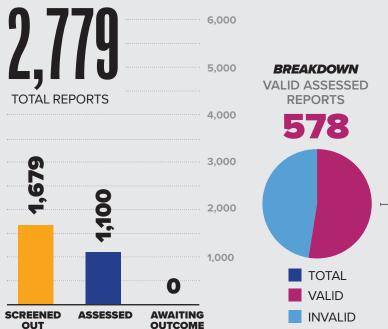




2017 FATALITIES 0/40 > † o † o **2017 NEAR FATALITIES** 2/88 h 1 1 11

NOTE: Expenditures include only state funding. A 4th Quarter Expenditure Report was not submitted for SFY 2016-17. Expenditures are through March 31, 2017.





1,747

815 VALID

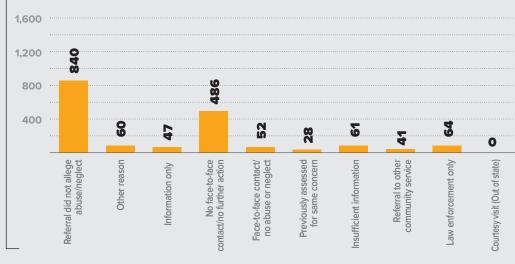
CHILDREN ASSESSED PER 1,000 CHILDREN

66.5 TOTAL

31.0 VALID

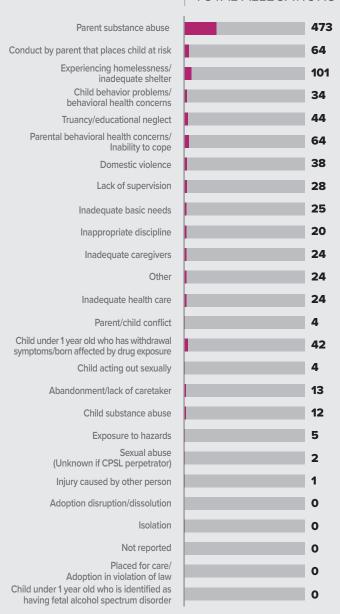
BREAKDOWN

REPORTS SCREENED OUT BY REASON



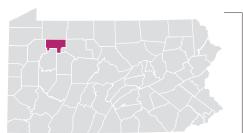
VALID GPS ALLEGATIONS BY TYPE

1,046
TOTAL ALLEGATIONS




FOREST COUNTY

RURAL // POPULATION • 7.493 / POPULATION UNDER 18 • 290










TOTAL REPORTS

SUBSTANTIATED REPORTS

NOTE: CPS and GPS data reported were investigated and substantiated by the county children and youth agency and may vary from statewide data which include both county and regional investigations

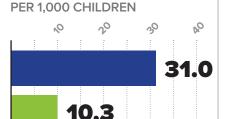






33.3%

CHILD ABUSE REPORTS



■ SUBSTANTIATED ■ TOTAL

CASES OF REPEAT ABUSE





SUBSTANTIATED

TYPES OF ALLEGATIONS

SUBSTANTIATED REPORTS



TOTAL ALLEGATIONS

1 (33.3%) Sexual abuse

1 (33.3%)

Physical abuse/bodily injury

1 (33.3%)

Reasonable likelihood of bodily injury

O (0.0%)

Serious physical neglect

0 (0.0%)

Engaging in per se acts

0 (0.0%)

Likelihood of sexual abuse/exploitation

0 (0.0%)


Serious mental injury

0 (0.0%)

Munchausen Syndrome By Proxy/medical abuse

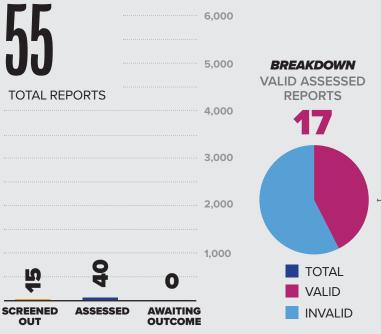
\$306,228

EXPENDITURES CHILD ABUSE INVESTIGATIONS AND GENERAL PROTECTIVE SERVICES ASSESSMENTS



2017 FATALITIES 0/40 > † o † o **2017 NEAR FATALITIES 1/88** ▶ † 1 † 0





50 TOTAL

19 VALID

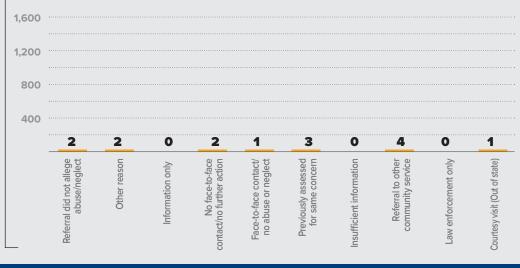
CHILDREN ASSESSED PER 1,000 CHILDREN

172.4 TOTAL

65.5 VALID

BREAKDOWN

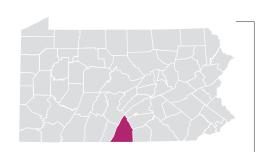
REPORTS SCREENED OUT BY REASON



VALID GPS ALLEGATIONS BY TYPE

2	Parent substance abuse
1	Conduct by parent that places child at risk
0	Experiencing homelessness/ inadequate shelter
4	Child behavior problems/ behavioral health concerns
2	Truancy/educational neglect
2	Parental behavioral health concerns/ Inability to cope
2	Domestic violence
2	Lack of supervision
0	Inadequate basic needs
1	Inappropriate discipline
0	Inadequate caregivers
2	Other
1	Inadequate health care
0	Parent/child conflict
0	Child under 1 year old who has withdrawal symptoms/born affected by drug exposure
2	Child acting out sexually
0	Abandonment/lack of caretaker
1	Child substance abuse
0	Exposure to hazards
0	Sexual abuse (Unknown if CPSL perpetrator)
0	Injury caused by other person
0	Adoption disruption/dissolution
0	Isolation
0	Not reported
0	Placed for care/
0	Adoption in violation of law Child under 1 year old who is identified as having fetal alcohol spectrum disorder

RURAL // POPULATION • 152,707 / POPULATION UNDER 18 • 34,973



CHILD ABUSE REPORTS

15.2

■ SUBSTANTIATED ■ TOTAL

CASES OF REPEAT ABUSE

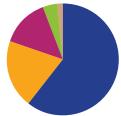
SUBSTANTIATED REPORTS

SUSPECTED

SUBSTANTIATED

PER 1,000 CHILDREN







43 (60.6%)

14 (19.7%)

Reasonable likelihood of bodily injury

Physical abuse/bodily injury

Serious physical neglect

1 (1.4%)

Engaging in per se acts

0 (0.0%)

sexual abuse/exploitation

Munchausen Syndrome By Proxy/medical abuse



ALLEGATIONS

Sexual abuse

10 (14.1%)

3 (4.2%)

Likelihood of

0 (0.0%)

Serious mental injury

0 (0.0%)

FRANKLIN COUNTY

2017 REPORTS OF **CHILD ABUSE**

■ TOTAL REPORTS

SUBSTANTIATED **RFPORTS**

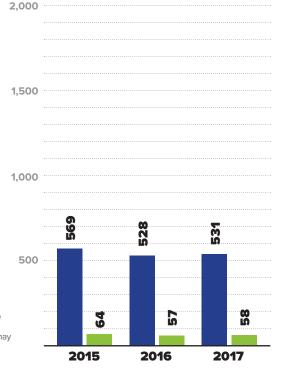
NOTE: CPS and GPS data reported were investigated and substantiated by the county children and youth agency and may vary from statewide data which include both county and regional investigations

\$1,384,691

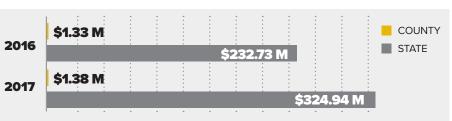
EXPENDITURES CHILD ABUSE

INVESTIGATIONS AND GENERAL

PROTECTIVE SERVICES ASSESSMENTS

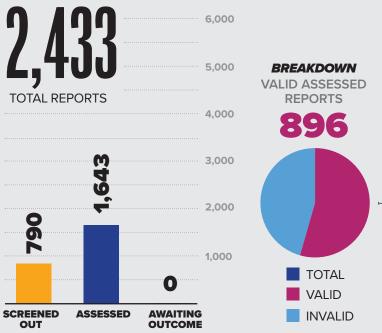






2017 FATALITIES 0/40 > † o † o **2017 NEAR FATALITIES** 0/88 > † 0 † 0





2,382

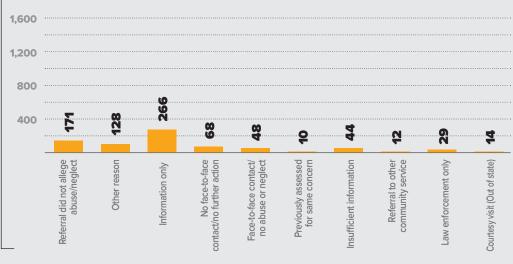
CHILDREN ASSESSED PER 1.000 **CHILDREN**

> 68.1 TOTAL

33.5 **VALID**

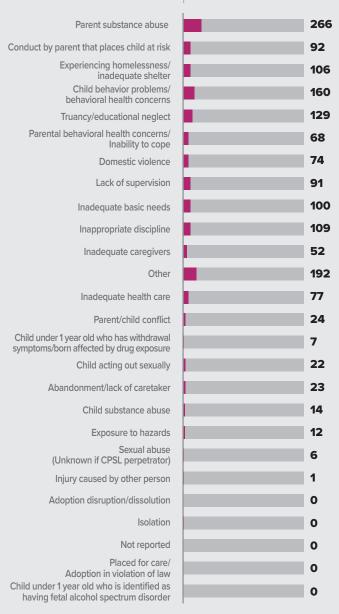
BREAKDOWN

REPORTS SCREENED OUT BY REASON



VALID GPS ALLEGATIONS BY TYPE

1,625



2017 REPORTS OF

TOTAL REPORTS

SUBSTANTIATED

NOTE: CPS and GPS data reported were

county children and youth agency and may

investigated and substantiated by the

vary from statewide data which include

both county and regional investigations

REPORTS

CHILD ABUSE

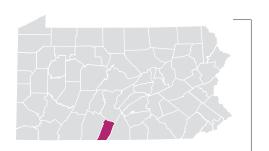
FULTON COUNTY

2.000

1.500

1,000

RURAL // POPULATION • 14.653 / POPULATION UNDER 18 • 3.149



CHILD ABUSE REPORTS

TYPES OF ALLEGATIONS

SUBSTANTIATED REPORTS



TOTAL ALLEGATIONS

8 (88.9%) Sexual abuse

1 (11.1%) Reasonable likelihood

of bodily injury

O (0.0%)

Physical abuse/bodily injury

0 (0.0%)

Serious physical neglect

0 (0%)

Engaging in per se acts

0 (0.0%)

Likelihood of sexual abuse/exploitation

O (0.0%)

Serious mental injury

0 (0.0%)

Munchausen Syndrome By Proxy/medical abuse



\$326,460

EXPENDITURES CHILD ABUSE INVESTIGATIONS AND GENERAL PROTECTIVE SERVICES ASSESSMENTS



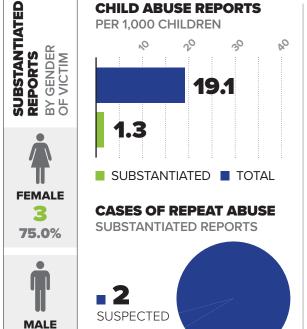
2016

2017

2015



25.0%

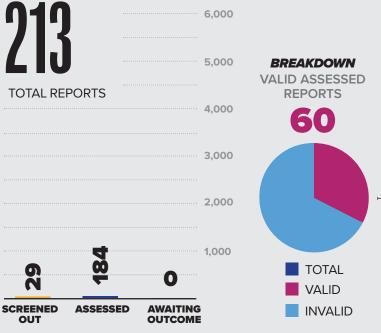


O

SUBSTANTIATED







> 266 TOTAL

> > 83

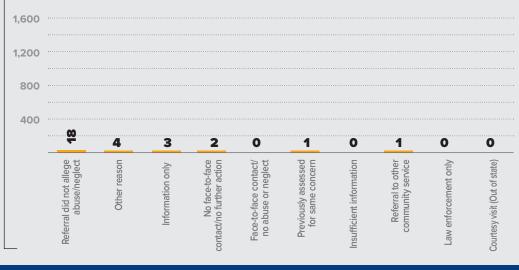
CHILDREN ASSESSED PER 1,000 CHILDREN

84.5 TOTAL

26.4 VALID

BREAKDOWN

REPORTS SCREENED OUT BY REASON



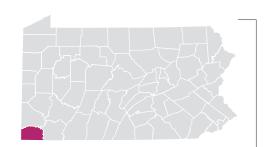
VALID GPS ALLEGATIONS BY TYPE

13	Parent substance abuse
6	Conduct by parent that places child at risk
3	Experiencing homelessness/ inadequate shelter
11	Child behavior problems/ behavioral health concerns
10	Truancy/educational neglect
2	Parental behavioral health concerns/ Inability to cope
15	Domestic violence
11	Lack of supervision
5	Inadequate basic needs
7	Inappropriate discipline
3	Inadequate caregivers
3	Other
5	Inadequate health care
2	Parent/child conflict
4	Child under 1 year old who has withdrawal symptoms/born affected by drug exposure
5	Child acting out sexually
0	Abandonment/lack of caretaker
0	Child substance abuse
0	Exposure to hazards
0	Sexual abuse (Unknown if CPSL perpetrator)
0	Injury caused by other person
0	Adoption disruption/dissolution
0	Isolation
0	Not reported
0	Placed for care/
0	Adoption in violation of law Child under 1 year old who is identified as having fetal alcohol spectrum disorder

REENE COUNTY

2.000

RURAL // POPULATION • 37.669 / POPULATION UNDER 18 • 7.190



CHILD ABUSE REPORTS

SUBSTANTIATED TOTAL

CASES OF REPEAT ABUSE

SUBSTANTIATED REPORTS

10

0

SUSPECTED

SUBSTANTIATED

28.0

PER 1,000 CHILDREN





TOTAL

Physical abuse/bodily injury

9 (33.3%)

6 (22.2%)

Reasonable likelihood of bodily injury

Serious physical neglect

0 (0.0%)

O (0.0%)

Likelihood of sexual abuse/exploitation

Serious mental injury

O (0.0%)

2017 FATALITIES

Munchausen Syndrome By Proxy/medical abuse

0/40 > † o † o

2017 NEAR FATALITIES

1/88 + † 0 † 1



ALLEGATIONS

10 (37.0%)

Sexual abuse

2 (7.4%)

Engaging in per se acts

0 (0.0%)

2017 REPORTS OF **CHILD ABUSE**

■ TOTAL REPORTS

SUBSTANTIATED REPORTS

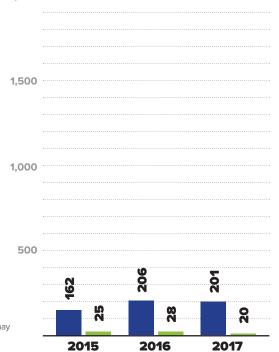
NOTE: CPS and GPS data reported were investigated and substantiated by the county children and youth agency and may vary from statewide data which include both county and regional investigations.

\$725.786

EXPENDITURES CHILD ABUSE

INVESTIGATIONS AND GENERAL

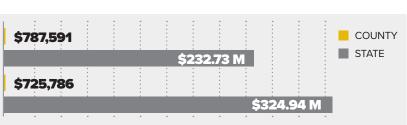
PROTECTIVE SERVICES ASSESSMENTS




2016

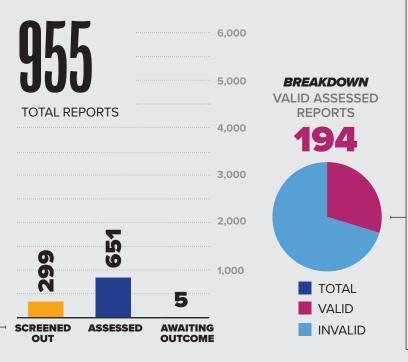
2017







GENERAL PROTECTIVE SERVICES



NUMBER OF CHILDREN ASSESSED

> 990 TOTAL

273

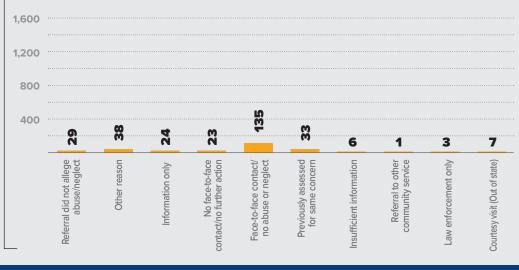
CHILDREN ASSESSED PER 1,000 CHILDREN

137.7 TOTAL

38.0 VALID

BREAKDOWN

REPORTS SCREENED OUT BY REASON



VALID GPS ALLEGATIONS BY TYPE

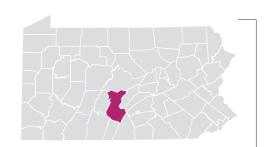
Parent substance abuse	119
Conduct by parent that places child at risk	44
Experiencing homelessness/ inadequate shelter	29
Child behavior problems/ behavioral health concerns	19
Truancy/educational neglect	37
Parental behavioral health concerns/ Inability to cope	21
Domestic violence	8
Lack of supervision	21
Inadequate basic needs	15
Inappropriate discipline	15
Inadequate caregivers	9
Other	14
Inadequate health care	2
Parent/child conflict	9
Child under 1 year old who has withdrawal symptoms/born affected by drug exposure	10
Child acting out sexually	5
Abandonment/lack of caretaker	7
Child substance abuse	2
Exposure to hazards	2
Sexual abuse (Unknown if CPSL perpetrator)	2
Injury caused by other person	1
Adoption disruption/dissolution	0
Isolation	0
Not reported	0
Placed for care/ Adoption in violation of law	0
Child under 1 year old who is identified as having fetal alcohol spectrum disorder	0

2017 REPORTS OF

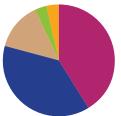
HUNTINGDON COUNTY

2.000

RURAL // POPULATION • 45.844 / POPULATION UNDER 18 • 8.711









12 (41.4%)

Physical abuse/bodily injury

11 (37.9%)

Sexual abuse

4 (13.8%)

Engaging in per se acts

1 (3.4%)

Serious physical neglect

1 (3.4%)

Reasonable likelihood

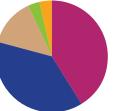
O (0.0%)

Likelihood of sexual abuse/exploitation

Serious mental injury

O (0.0%)

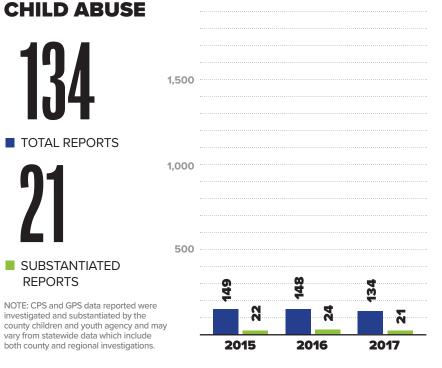
Munchausen Syndrome By Proxy/medical abuse

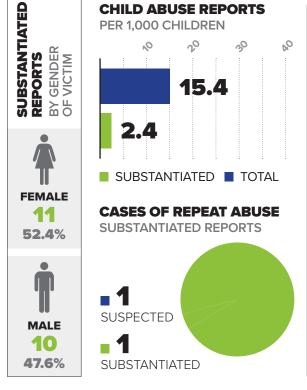


ALLEGATIONS

of bodily injury

0 (0.0%)





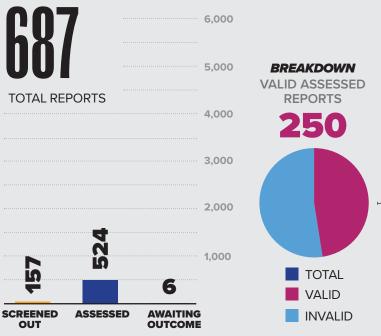


INVESTIGATIONS AND GENERAL PROTECTIVE SERVICES ASSESSMENTS



2017 FATALITIES 0/40 > † o † o **2017 NEAR FATALITIES** 0/88 > † 0 † 0





851 TOTAL

399 VALID

CHILDREN ASSESSED PER 1,000 CHILDREN

> 97.7 TOTAL

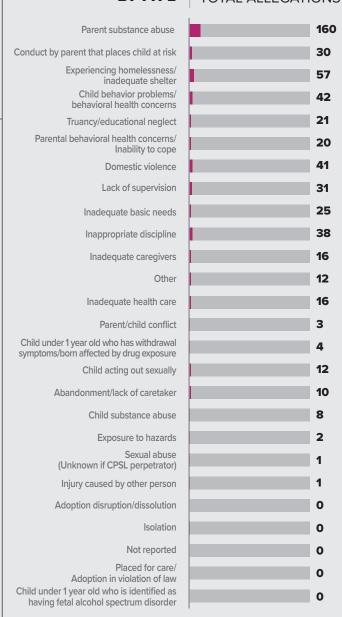
45.8

BREAKDOWN

REPORTS SCREENED OUT BY REASON

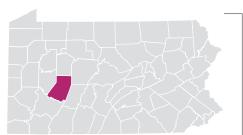


VALID GPS ALLEGATIONS BY TYPE



INDIANA COUNTY

RURAL / POPULATION • 87.491 / POPULATION UNDER 18 • 16.041



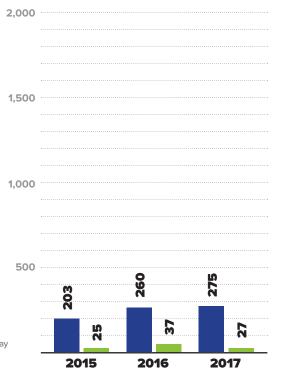


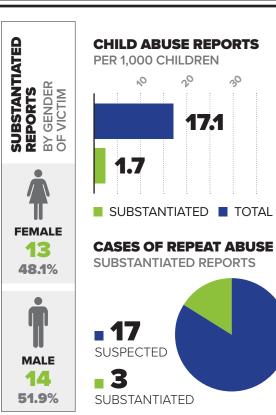
2017 REPORTS OF **CHILD ABUSE**

TOTAL REPORTS

SUBSTANTIATED REPORTS

NOTE: CPS and GPS data reported were investigated and substantiated by the county children and youth agency and may vary from statewide data which include both county and regional investigations







36 TOTAL ALLEGATIONS

14 (38.9%) Sexual abuse

9 (25.0%)

Physical abuse/bodily injury

6 (16.7%) Reasonable likelihood

of bodily injury **3** (8.3%)

Serious physical neglect **3** (8.3%)

Likelihood of sexual abuse/exploitation

1 (2.8%) Engaging in per se acts

0 (0.0%) Serious mental injury

0 (0.0%)

Munchausen Syndrome

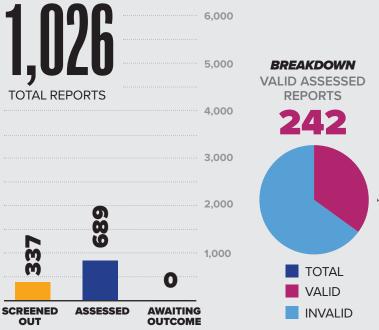
By Proxy/medical abuse **2017 FATALITIES** 0/40 > † o † o **2017 NEAR FATALITIES**

0/88 > † 0 † 0













332 VALID

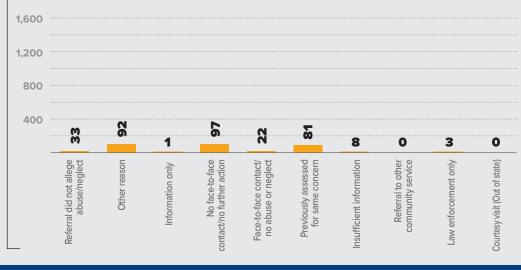
CHILDREN ASSESSED PER 1,000 CHILDREN

61.0 TOTAL

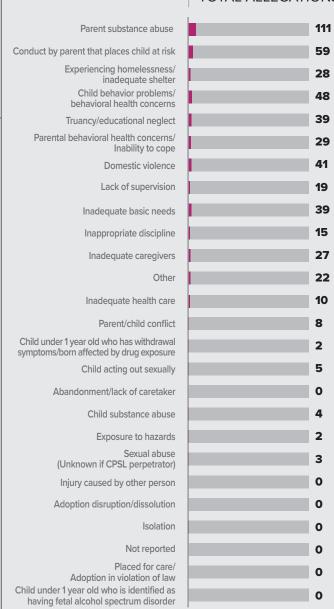
20.7 VALID



REPORTS SCREENED OUT BY REASON



VALID GPS ALLEGATIONS BY TYPE

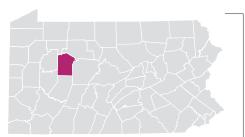


2017 REPORTS OF

CHILD ABUSE

EFFERSON COUNTY

RURAL / POPULATION • 44.575 / POPULATION UNDER 18 • 9.435

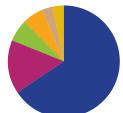


CHILD ABUSE REPORTS

18.7

PER 1,000 CHILDREN







21 (65.6%) Sexual abuse

5 (15.6%)

Physical abuse/bodily injury

2 (6.3%)

Serious physical neglect

2 (6.3%)

Reasonable likelihood of bodily injury

1 (3.1%)

Engaging in per se acts

1 (3.1%)

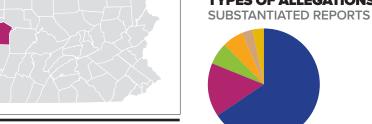
Serious mental injury

0 (0.0%)

Likelihood of sexual abuse/exploitation

0 (0.0%)


Munchausen Syndrome By Proxy/medical abuse



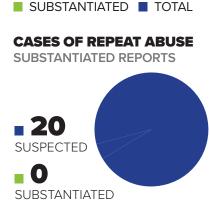
TOTAL REPORTS

SUBSTANTIATED REPORTS

NOTE: CPS and GPS data reported were investigated and substantiated by the county children and youth agency and may vary from statewide data which include both county and regional investigations.







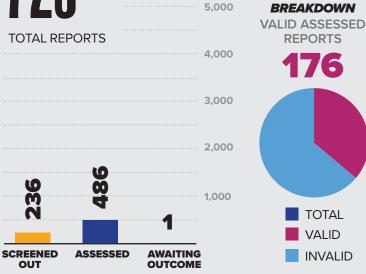


INVESTIGATIONS AND GENERAL PROTECTIVE SERVICES ASSESSMENTS



2017 FATALITIES 0/40 > † o † o **2017 NEAR FATALITIES** 0/88 > 10 10







690 TOTAL

228
VALID

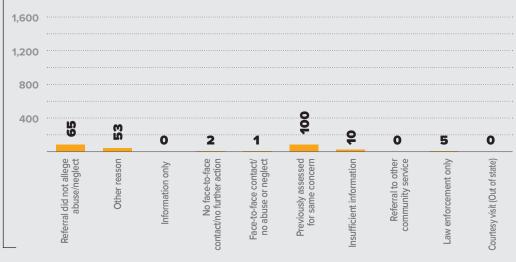
CHILDREN ASSESSED PER 1,000 CHILDREN

73.1 TOTAL

24.2 VALID



REPORTS SCREENED OUT BY REASON



VALID GPS ALLEGATIONS BY TYPE

281TOTAL ALLEGATIONS

34 Parent substance abuse Conduct by parent that places child at risk 19 Experiencing homelessness/ **37** inadequate shelter Child behavior problems/ 27 behavioral health concerns 29 Truancy/educational neglect Parental behavioral health concerns/ 15 Inability to cope 12 Domestic violence Lack of supervision 20 11 Inadequate basic needs 18 Inappropriate discipline Inadequate caregivers 6 13 Other Inadequate health care Parent/child conflict 8 Child under 1 year old who has withdrawal symptoms/born affected by drug exposure Child acting out sexually Abandonment/lack of caretaker Child substance abuse Exposure to hazards Sexual abuse (Unknown if CPSL perpetrator) Injury caused by other person Adoption disruption/dissolution Isolation Not reported

Placed for care/

Adoption in violation of law

Child under 1 year old who is identified as having fetal alcohol spectrum disorder

2017 REPORTS OF

TOTAL REPORTS

SUBSTANTIATED

NOTE: CPS and GPS data reported were

county children and youth agency and may

investigated and substantiated by the

vary from statewide data which include

both county and regional investigations

REPORTS

CHILD ABUSE

JUNIATA COUNTY

2.000

1.500

1,000

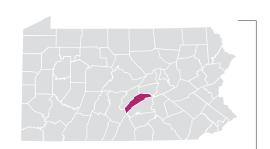
RURAL // POPULATION • 24,811 / POPULATION UNDER 18 • 5,595

9

2016

2017

2015



CHILD ABUSE REPORTS

PER 1,000 CHILDREN







11 (91.7%) Sexual abuse

1 (8.3%) Reasonable likelihood of bodily injury

O (0.0%)

Physical abuse/bodily injury

O (0.0%)

Serious physical neglect

0 (0.0%)

Engaging in per se acts

0 (0.0%)

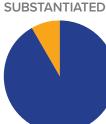
Likelihood of sexual abuse/exploitation

O (0.0%)

Serious mental injury

0 (0.0%)

Munchausen Syndrome By Proxy/medical abuse



SUBSTANTIATED REPORTS BY GENDER OF VICTIM 16.6 SUBSTANTIATED TOTAL **FEMALE CASES OF REPEAT ABUSE** SUBSTANTIATED REPORTS 71.4%

- 5

0

SUSPECTED

SUBSTANTIATED

\$368,912

EXPENDITURES CHILD ABUSE **INVESTIGATIONS AND GENERAL** PROTECTIVE SERVICES ASSESSMENTS

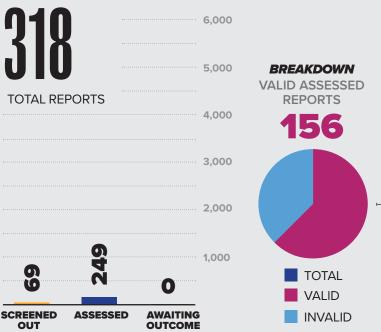


MALE

28.6%

2017 FATALITIES 0/40 > † o † o **2017 NEAR FATALITIES** 0/88 > † 0 † 0





327 TOTAL

192 VALID

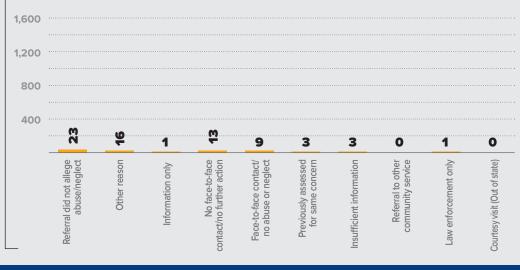
CHILDREN ASSESSED PER 1,000 CHILDREN

58.4 TOTAL

34.3 VALID

BREAKDOWN

REPORTS SCREENED OUT BY REASON

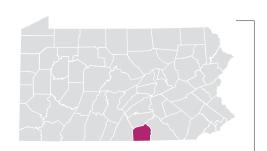


VALID GPS ALLEGATIONS BY TYPE

	1	
Parent substance abuse	3	86
Conduct by parent that places child at risk	3	4
Experiencing homelessness/ inadequate shelter	2	20
Child behavior problems/ behavioral health concerns	2	23
Truancy/educational neglect	2	20
Parental behavioral health concerns/ Inability to cope	1	5
Domestic violence	1	3
Lack of supervision	1	6
Inadequate basic needs	1	1
Inappropriate discipline	2	20
Inadequate caregivers	1	4
Other	6	•
Inadequate health care	1	1
Parent/child conflict	5	,
Child under 1 year old who has withdrawal symptoms/born affected by drug exposure	0)
Child acting out sexually	4	Ļ
Abandonment/lack of caretaker	2	<u>.</u>
Child substance abuse	4	Ļ
Exposure to hazards	0)
Sexual abuse (Unknown if CPSL perpetrator)	4	
Injury caused by other person	0)
Adoption disruption/dissolution	0)
Isolation	0)
Not reported	0)
Placed for care/ Adoption in violation of law	0)
Child under 1 year old who is identified as having fetal alcohol spectrum disorder)

LACKAWANNA COUNTY

URBAN // POPULATION • 213,006 / POPULATION UNDER 18 • 42,903

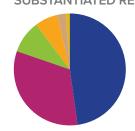


CHILD ABUSE REPORTS

16.7

PER 1,000 CHILDREN







■ **56** (47.9%) Sexual abuse

38 (32.5%)

Physical abuse/bodily injury

11 (9.4%)

Serious physical neglect

8 (6.8%)

Reasonable likelihood of bodily injury

3 (2.6%)

Engaging in per se acts

1 (0.9%)

Serious mental injury

0 (0.0%)

Likelihood of sexual abuse/exploitation

(0.0%)

Munchausen Syndrome By Proxy/medical abuse



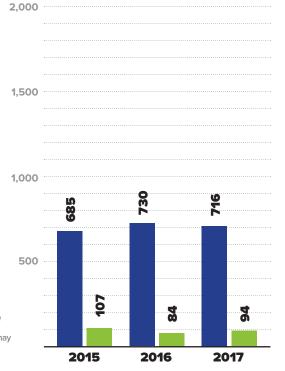
716

■ TOTAL REPORTS

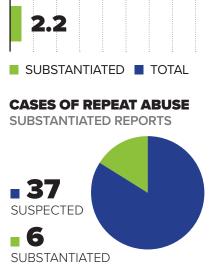
94

SUBSTANTIATED REPORTS

NOTE: CPS and GPS data reported were investigated and substantiated by the county children and youth agency and may vary from statewide data which include both county and regional investigations.







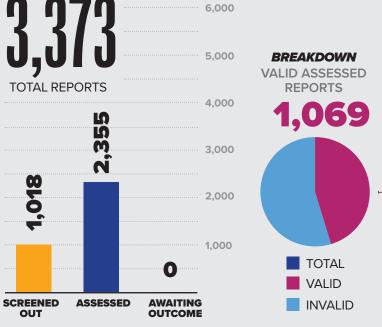


INVESTIGATIONS AND GENERAL PROTECTIVE SERVICES ASSESSMENTS



2017 FATALITIES
0/40 → † 0 † 0
2017 NEAR FATALITIES
1/88 → † 1 † 0





4,313 TOTAL

1,694

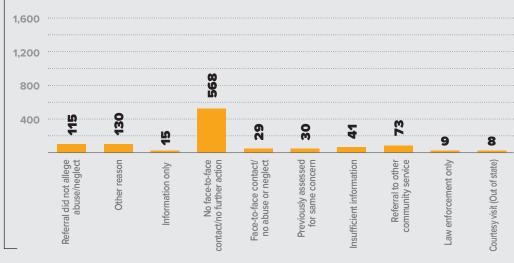
CHILDREN ASSESSED PER 1,000 CHILDREN

100.5

39.5 VALID

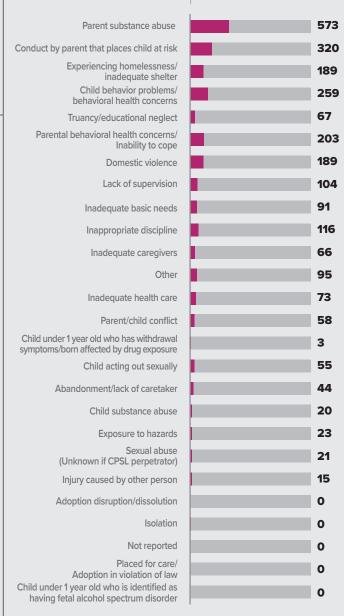
BREAKDOWN

REPORTS SCREENED OUT BY REASON

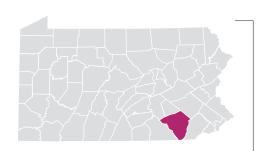


VALID GPS ALLEGATIONS BY TYPE

2,584



LANCASTER COUNTY



CHILD ABUSE REPORTS

16.0

SUBSTANTIATED TOTAL

CASES OF REPEAT ABUSE

SUBSTANTIATED REPORTS

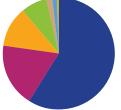
53

SUSPECTED

SUBSTANTIATED

PER 1,000 CHILDREN





286 TOTAL ALLEGATIONS

169 (59.1%)

Physical abuse/bodily injury

34 (11 9%)

of bodily injury

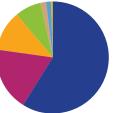
Serious physical neglect

5 (17%)

Engaging in per se acts

4 (14%)

Munchausen Syndrome



Sexual abuse

52 (18 2%)

Reasonable likelihood

21 (7.3%)

Likelihood of sexual abuse/exploitation

1 (0.3%)

Serious mental injury

0 (0.0%)

2017 FATALITIES

4/40 h 1 1 13

2017 NEAR FATALITIES

2/88 > † 2 † 0

By Proxy/medical abuse

URBAN / POPULATION • 533.110 / POPULATION UNDER 18 • 128.533

2017 REPORTS OF **CHILD ABUSE**

TOTAL REPORTS

SUBSTANTIATED REPORTS

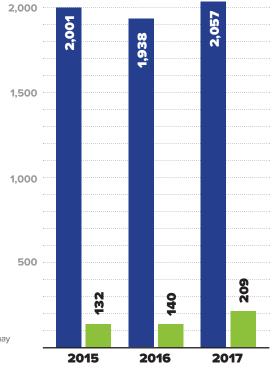
NOTE: CPS and GPS data reported were investigated and substantiated by the county children and youth agency and may vary from statewide data which include both county and regional investigations.

\$4,941,173

EXPENDITURES CHILD ABUSE


INVESTIGATIONS AND GENERAL

PROTECTIVE SERVICES ASSESSMENTS

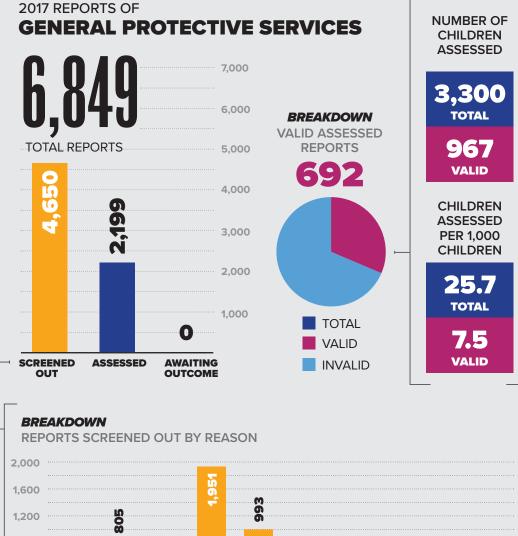








2016 2017



197

Previously assessed for same concern

Face-to-face contact/ no abuse or neglect

No face-to-face contact/no further action

161

Insufficient information

to other

Referral to community s

800

400

Referral did not allege abuse/neglect

Other

326

Information only

20

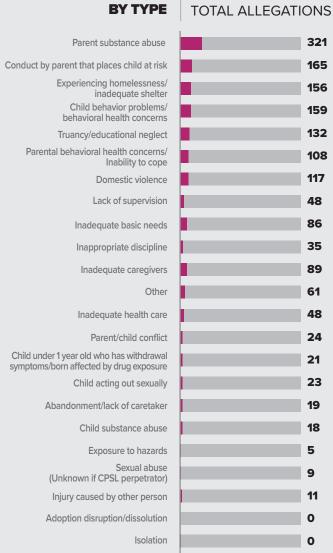
state)

of

(Ont

Courtesy visit

enforcement



Not reported

Placed for care/

Adoption in violation of law

Child under 1 year old who is identified as having fetal alcohol spectrum disorder

VALID GPS

ALLEGATIONS

1,655



LAWRENCE COUNTY

RURAL / POPULATION • 88.528 / POPULATION UNDER 18 • 18.038



CHILD ABUSE REPORTS

16.8

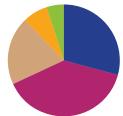
SUBSTANTIATED TOTAL

CASES OF REPEAT ABUSE

SUBSTANTIATED REPORTS

PER 1,000 CHILDREN





TOTAL

3 (7.3%)

2 (4 9%)

Serious physical neglect

O (0.0%)

Likelihood of

Serious mental injury

O (0.0%)

Munchausen Syndrome By Proxy/medical abuse



ALLEGATIONS

16 (39.0%)

Physical abuse/bodily injury

12 (29.3%) Sexual abuse

8 (19.5%)

Engaging in per se acts

Reasonable likelihood of bodily injury

sexual abuse/exploitation

0 (0.0%)

2017 REPORTS OF **CHILD ABUSE**

TOTAL REPORTS

SUBSTANTIATED REPORTS

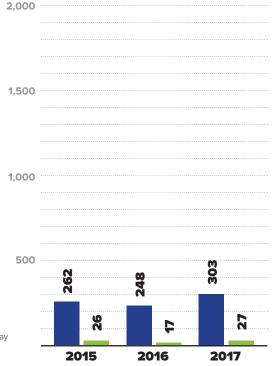
NOTE: CPS and GPS data reported were investigated and substantiated by the county children and youth agency and may vary from statewide data which include both county and regional investigations.

\$1,022,480

EXPENDITURES CHILD ABUSE

INVESTIGATIONS AND GENERAL

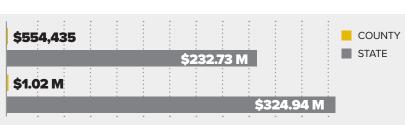
PROTECTIVE SERVICES ASSESSMENTS



2016

2017





8

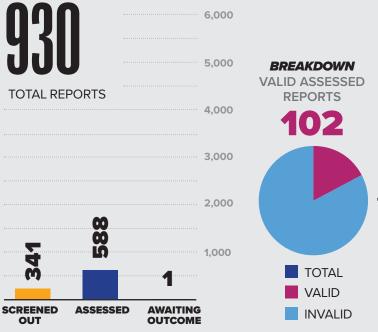
SUSPECTED

SUBSTANTIATED

2017 FATALITIES 1/40 → †1 †0

2017 NEAR FATALITIES 0/88 > † 0 † 0







881 TOTAL

142 VALID

CHILDREN ASSESSED PER 1,000 CHILDREN

48.8 TOTAL

7.9 VALID



REPORTS SCREENED OUT BY REASON



VALID GPS ALLEGATIONS BY TYPE

40	Parent substance abuse
18	Conduct by parent that places child at risk
28	Experiencing homelessness/ inadequate shelter
18	Child behavior problems/ behavioral health concerns
9	Truancy/educational neglect
18	Parental behavioral health concerns/ Inability to cope
3	Domestic violence
6	Lack of supervision
24	Inadequate basic needs
13	Inappropriate discipline
9	Inadequate caregivers
4	Other
1	Inadequate health care
6	Parent/child conflict
11	Child under 1 year old who has withdrawal symptoms/born affected by drug exposure
6	Child acting out sexually
7	Abandonment/lack of caretaker
0	Child substance abuse
2	Exposure to hazards
0	Sexual abuse (Unknown if CPSL perpetrator)
0	Injury caused by other person
0	Adoption disruption/dissolution
0	Isolation
0	Not reported
0	Placed for care/
0	Adoption in violation of law Child under 1 year old who is identified as having fetal alcohol spectrum disorder

2017 REPORTS OF

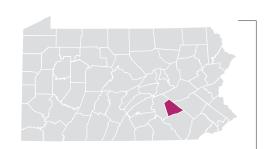
TOTAL REPORTS

SUBSTANTIATED

CHILD ABUSE

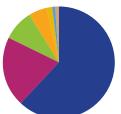
LEBANON COUNTY

URBAN / POPULATION • 136,950 / POPULATION UNDER 18 • 31,547



CHILD ABUSE REPORTS







70 (61.9%) Sexual abuse

23 (20.4%)

Physical abuse/bodily injury

10 (8.8%) Serious physical neglect

6 (5.3%) Reasonable likelihood

of bodily injury

2 (1.8%)

Serious mental injury

1 (0.9%)

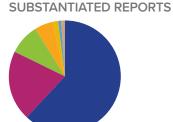
Engaging in per se acts

1 (0.9%)

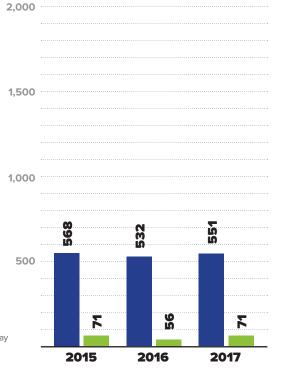
Likelihood of sexual abuse/exploitation

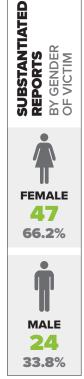
0 (0.0%)

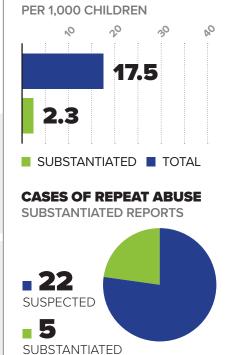
Munchausen Syndrome By Proxy/medical abuse



REPORTS NOTE: CPS and GPS data reported were investigated and substantiated by the county children and youth agency and may vary from statewide data which include both county and regional investigations.





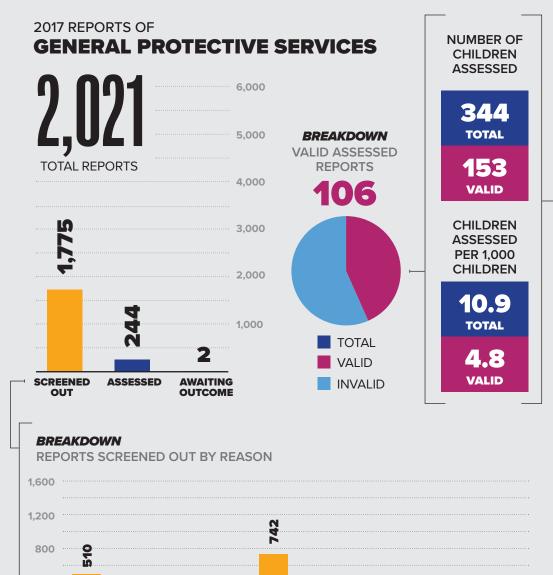


\$710,447

EXPENDITURES CHILD ABUSE **INVESTIGATIONS AND GENERAL** PROTECTIVE SERVICES ASSESSMENTS







109

Previously assessed for same concern

Insufficient information

Referral to community s

No face-to-face contact/no further action

only

Face-to-face contact/ no abuse or neglect 97

enforcement

9

state)

of

(Ont

Courtesy visit

400

Referral did not allege abuse/neglect 118

Other

ALLEGATIONS BY TYPE TOTAL ALLEGATIONS 17 Parent substance abuse Conduct by parent that places child at risk 13 Experiencing homelessness/ 36 inadequate shelter Child behavior problems/ 22 behavioral health concerns 41 Truancy/educational neglect Parental behavioral health concerns/ 13 Inability to cope 10 Domestic violence Lack of supervision 18 13 Inadequate basic needs 10 Inappropriate discipline 6 Inadequate caregivers 13 Other 17 Inadequate health care Parent/child conflict 11 Child under 1 year old who has withdrawal symptoms/born affected by drug exposure Child acting out sexually Abandonment/lack of caretaker 5 Child substance abuse Exposure to hazards Sexual abuse (Unknown if CPSL perpetrator) Injury caused by other person Adoption disruption/dissolution Isolation

Not reported

Placed for care/

Adoption in violation of law

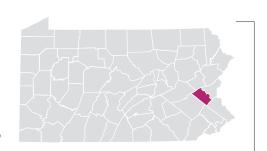
Child under 1 year old who is identified as having fetal alcohol spectrum disorder

VALID GPS



LEHIGH COUNTY

URBAN / POPULATION • 358,792 / POPULATION UNDER 18 • 82,056

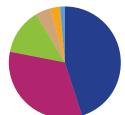


CHILD ABUSE REPORTS

19.4

PER 1,000 CHILDREN







79 (45.1%)

23 (13.1%)

Serious physical neglect

8 (4 6%)

5 (2.9%)

Reasonable likelihood

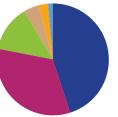
2 (1.1%)

Likelihood of sexual abuse/exploitation

Serious mental injury

0 (0.0%)

Munchausen Syndrome By Proxy/medical abuse



Sexual abuse

58 (33 1%)

Physical abuse/bodily injury

Engaging in per se acts

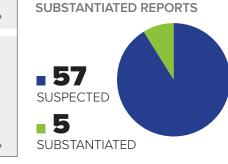
of bodily injury

0 (0.0%)









SUBSTANTIATED TOTAL

CASES OF REPEAT ABUSE



SUBSTANTIATED

investigated and substantiated by the

vary from statewide data which include

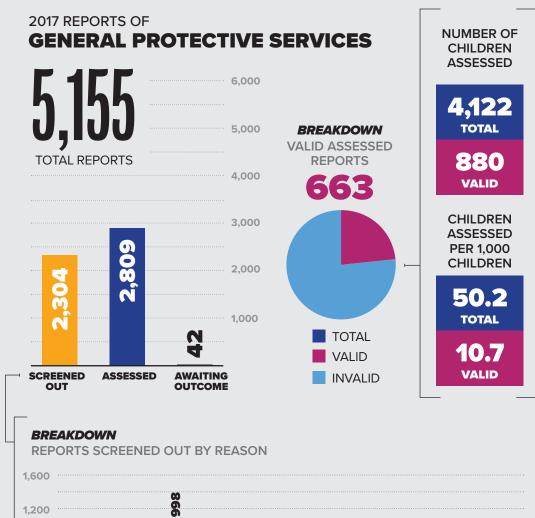
both county and regional investigations.

REPORTS

INVESTIGATIONS AND GENERAL PROTECTIVE SERVICES ASSESSMENTS







198

6

5

(Ont

Courtesy visit

184

Previously assessed for same concern

Face-to-face contact/ no abuse or neglect

15

1,200

800

400

Referral did not allege abuse/neglect

159

VALID GPS ALLEGATIONS BY TYPE

1,356 **TOTAL ALLEGATIONS**

230	Parent substance abuse
107	Conduct by parent that places child at risk
120	Experiencing homelessness/ inadequate shelter
146	Child behavior problems/ behavioral health concerns
90	Truancy/educational neglect
133	Parental behavioral health concerns/ Inability to cope
94	Domestic violence
50	Lack of supervision
63	Inadequate basic needs
52	Inappropriate discipline
51	Inadequate caregivers
52	Other
56	Inadequate health care
14	Parent/child conflict
28	Child under 1 year old who has withdrawal symptoms/born affected by drug exposure
24	Child acting out sexually
24	Abandonment/lack of caretaker
10	Child substance abuse
2	Exposure to hazards
9	Sexual abuse (Unknown if CPSL perpetrator)
1	Injury caused by other person
0	Adoption disruption/dissolution
0	Isolation
0	Not reported
0	Placed for care/ Adoption in violation of law
0	Child under 1 year old who is identified as having fetal alcohol spectrum disorder

■ TOTAL REPORTS

SUBSTANTIATED

NOTE: CPS and GPS data reported were investigated and substantiated by the

vary from statewide data which include

both county and regional investigations.

county children and youth agency and may

REPORTS

CHILD ABUSE

LUZERNE COUNTY

2.000

1.500

1,000

500

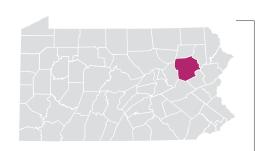
988

URBAN / POPULATION • 318,917 / POPULATION UNDER 18 • 62,686

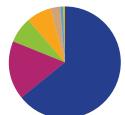
1,198

ě

2017









159 (64.4%) Sexual abuse

42 (17.0%)

Physical abuse/bodily injury

18 (7.3%)

Serious physical neglect

18 (7.3%)

Reasonable likelihood of bodily injury

7 (2.8%)

Engaging in per se acts

2 (0.8%)

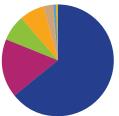
Likelihood of sexual abuse/exploitation

1 (0.4%)

Serious mental injury

0 (0.0%)

Munchausen Syndrome By Proxy/medical abuse



\$6,071,968


EXPENDITURES CHILD ABUSE **INVESTIGATIONS AND GENERAL** PROTECTIVE SERVICES ASSESSMENTS



2016

137

2015

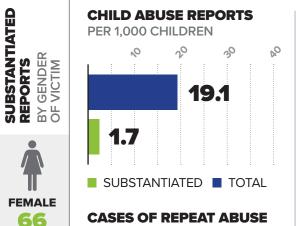


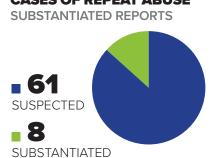
62.3%


MALE

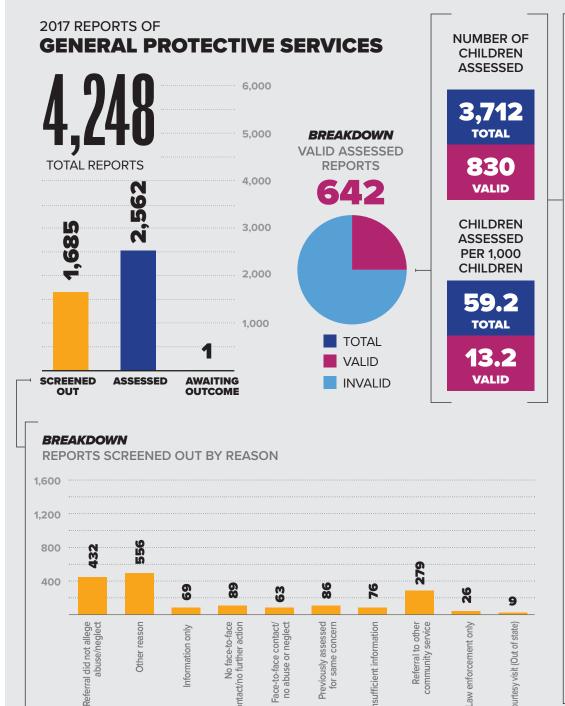
40

37.7%









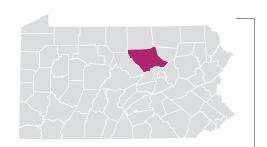
VALID GPS ALLEGATIONS BY TYPE

TOTAL ALLEGATIONS

	I	
Parent substance abuse		346
Conduct by parent that places child at risk		172
Experiencing homelessness/ inadequate shelter		99
Child behavior problems/ behavioral health concerns		83
Truancy/educational neglect		45
Parental behavioral health concerns/ Inability to cope		89
Domestic violence		84
Lack of supervision		42
Inadequate basic needs		40
Inappropriate discipline		26
Inadequate caregivers		60
Other		32
Inadequate health care		27
Parent/child conflict		13
Child under 1 year old who has withdrawal symptoms/born affected by drug exposure		11
Child acting out sexually		13
Abandonment/lack of caretaker		20
Child substance abuse		7
Exposure to hazards		9
Sexual abuse (Unknown if CPSL perpetrator)		5
Injury caused by other person		5
Adoption disruption/dissolution		0
Isolation		0
Not reported		0
Placed for care/ Adoption in violation of law		0
Child under 1 year old who is identified as having fetal alcohol spectrum disorder		0

Courtesy visit





CHILD ABUSE REPORTS

SUBSTANTIATED TOTAL

CASES OF REPEAT ABUSE

SUBSTANTIATED REPORTS

23.2

PER 1,000 CHILDREN

3.9

SUSPECTED

SUBSTANTIATED





120 TOTAL ALLEGATIONS

37 (30.8%)

33 (275%)

Physical abuse/bodily injury

32 (26.7%) Reasonable likelihood

10 (8.3%)

Serious physical neglect

8 (6.7%)

Engaging in per se acts

0 (0.0%)

sexual abuse/exploitation

Serious mental injury

Munchausen Syndrome By Proxy/medical abuse



Sexual abuse

of bodily injury

Likelihood of

0 (0.0%)

0 (0.0%)

LYCOMING COUNTY

RURAL / POPULATION • 116.313 / POPULATION UNDER 18 • 23.986

2017 REPORTS OF **CHILD ABUSE**

TOTAL REPORTS

SUBSTANTIATED REPORTS

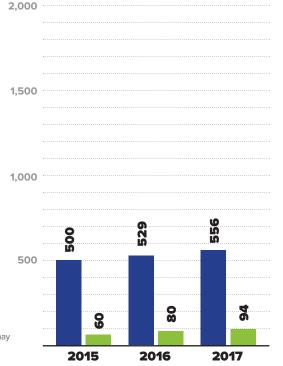
NOTE: CPS and GPS data reported were investigated and substantiated by the county children and youth agency and may vary from statewide data which include both county and regional investigations

\$1,846,595

EXPENDITURES CHILD ABUSE

PROTECTIVE SERVICES ASSESSMENTS

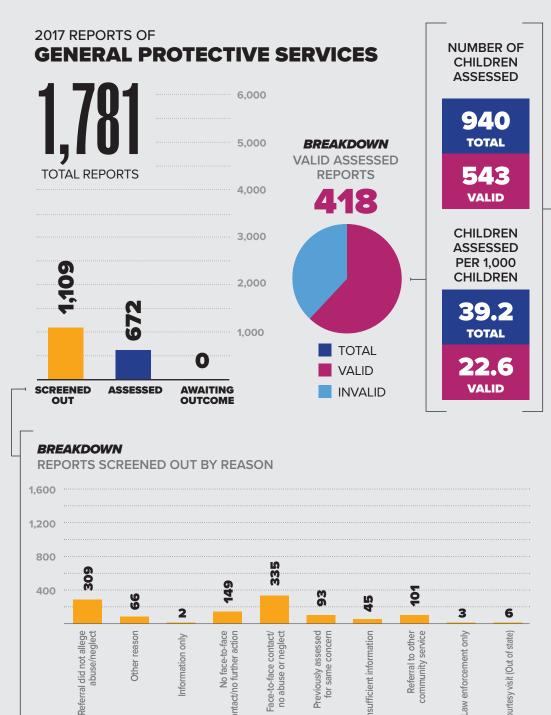
INVESTIGATIONS AND GENERAL







2017 FATALITIES 0/40 > † o † o **2017 NEAR FATALITIES** 0/88 > 10 10



VALID GPS ALLEGATIONS BY TYPE

12	Parent substance abuse
58	Conduct by parent that places child at risk
10	Experiencing homelessness/ inadequate shelter
59	Child behavior problems/ behavioral health concerns
34	Truancy/educational neglect
43	Parental behavioral health concerns/ Inability to cope
30	Domestic violence
48	Lack of supervision
32	Inadequate basic needs
17	Inappropriate discipline
25	Inadequate caregivers
56	Other
17	Inadequate health care
12	Parent/child conflict
5	Child under 1 year old who has withdrawal symptoms/born affected by drug exposure
13	Child acting out sexually
8	Abandonment/lack of caretaker
5	Child substance abuse
2	Exposure to hazards
6	Sexual abuse (Unknown if CPSL perpetrator)
0	Injury caused by other person
0	Adoption disruption/dissolution
2	Isolation
0	Not reported
0	Placed for care/ Adoption in violation of law
0	Child under 1 year old who is identified as having fetal alcohol spectrum disorder

TOTAL REPORTS

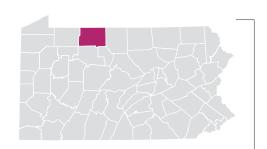
SUBSTANTIATED

RFPORTS

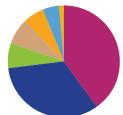
CHILD ABUSE

McKEAN COUNTY

RURAL / POPULATION • 42.609 / POPULATION UNDER 18 • 8.563









33 (40.2%)

Physical abuse/bodily injury

27 (32.9%)

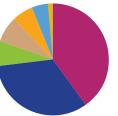
Serious physical neglect

Reasonable likelihood

4 (4 9%)

Likelihood of

Munchausen Syndrome By Proxy/medical abuse



Sexual abuse

6 (7.3%)

6 (73%)

Engaging in per se acts

5 (6.1%)

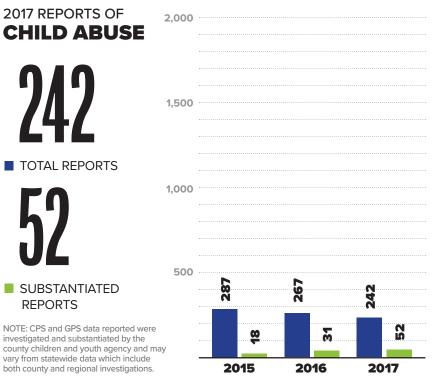
of bodily injury

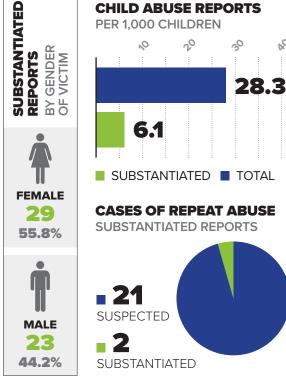
sexual abuse/exploitation

1 (1.2%)

Serious mental injury

O (0.0%)





\$1,132,750

EXPENDITURES CHILD ABUSE **INVESTIGATIONS AND GENERAL** PROTECTIVE SERVICES ASSESSMENTS



2017 FATALITIES 0/40 > † o † o **2017 NEAR FATALITIES** 1/88 + † 0 † 1



1,200

800

400

Referral did not allege abuse/neglect ξ

only

2

No face-to-face contact/no further action

Face-to-face contact/ no abuse or neglect Previously assessed for same concern

Insufficient information

Referral to community s

VALID GPS ALLEGATIONS BY TYPE

22

state)

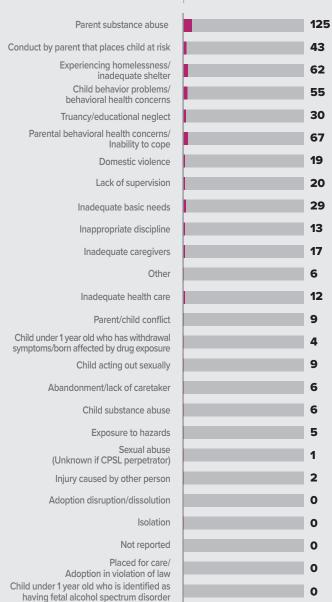
of

(Ont

Courtesy visit

9

enforcement



AERCER COUNTY



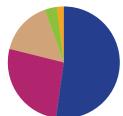
CHILD ABUSE REPORTS

21.0

PER 1,000 CHILDREN

3.0







57 (52.3%)

29 (26.6%)

Physical abuse/bodily injury

17 (15.6%)

Serious physical neglect

2 (1.8%)

Reasonable likelihood of bodily injury

0 (0.0%)

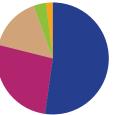
Likelihood of sexual abuse/exploitation

0 (0.0%)

Serious mental injury

0 (0.0%)

Munchausen Syndrome By Proxy/medical abuse



Sexual abuse

Engaging in per se acts

4 (3.7%)

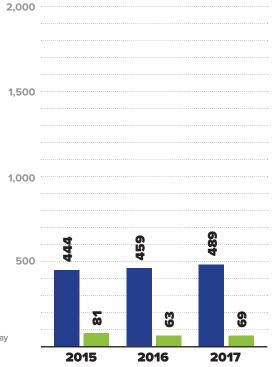
RURAL / POPULATION • 114.598 / POPULATION UNDER 18 • 23.287

2017 REPORTS OF **CHILD ABUSE**

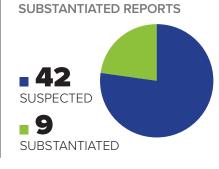
TOTAL REPORTS

SUBSTANTIATED REPORTS

NOTE: CPS and GPS data reported were investigated and substantiated by the county children and youth agency and may vary from statewide data which include both county and regional investigations.







■ SUBSTANTIATED ■ TOTAL

CASES OF REPEAT ABUSE





2017 FATALITIES 0/40 > † o † o **2017 NEAR FATALITIES** 1/88 + † 0 † 1



0

Face-to-face contact/ no abuse or neglect

No face-to-face contact/no further action

4

Insufficient information

Previously assessed for same concern

4

enforcement only

0

state)

ò

(Ont

Courtesy visit

3

to other

Referral to community s

800

400

Referral did not allege abuse/neglect

Other

104

only

BY TYPE TOTAL ALLEGATIONS 367 Parent substance abuse Conduct by parent that places child at risk 234 Experiencing homelessness/ 189 inadequate shelter Child behavior problems/ 137 behavioral health concerns 145 Truancy/educational neglect Parental behavioral health concerns/ 93 Inability to cope 112 Domestic violence Lack of supervision 50 46 Inadequate basic needs 55 Inappropriate discipline 25 Inadequate caregivers 23 Other 85 Inadequate health care Parent/child conflict 39 Child under 1 year old who has withdrawal **37** symptoms/born affected by drug exposure 26 Child acting out sexually Abandonment/lack of caretaker 6 18 Child substance abuse Exposure to hazards Sexual abuse (Unknown if CPSL perpetrator) Injury caused by other person Adoption disruption/dissolution Isolation Not reported Placed for care/

Adoption in violation of law

Child under 1 year old who is identified as having fetal alcohol spectrum disorder

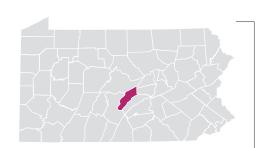
VALID GPS

ALLEGATIONS

1,696

MIFFLIN COUNTY

RURAL / POPULATION • 46.585 / POPULATION UNDER 18 • 10.531

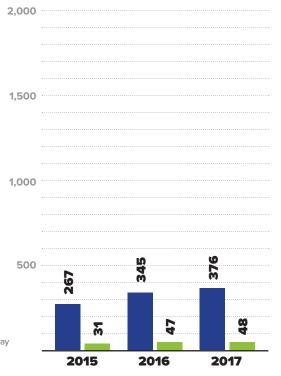


2017 REPORTS OF **CHILD ABUSE**

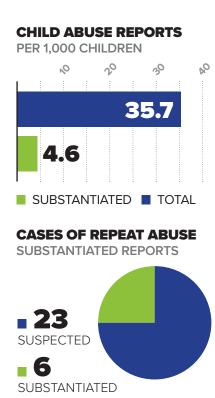
TOTAL REPORTS

SUBSTANTIATED REPORTS

NOTE: CPS and GPS data reported were investigated and substantiated by the county children and youth agency and may vary from statewide data which include both county and regional investigations.

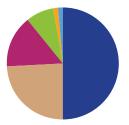








SUBSTANTIATED REPORTS



74 TOTAL ALLEGATIONS

37 (50.0%) Sexual abuse

18 (24.3%)

Engaging in per se acts

11 (14.9%)

Physical abuse/bodily injury

6 (8.1%)

Serious physical neglect

1 (1.4%)

Reasonable likelihood of bodily injury

1 (1.4%)

Likelihood of sexual abuse/exploitation

0 (0.0%)

Serious mental injury

0 (0.0%)

2017 FATALITIES

Munchausen Syndrome By Proxy/medical abuse

0/40 > † o † o

2017 NEAR FATALITIES

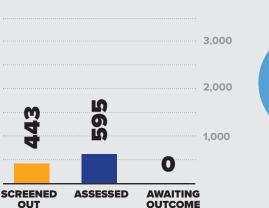
1/88 + † 0 † 1

\$1,814,718

EXPENDITURES CHILD ABUSE **INVESTIGATIONS AND GENERAL** PROTECTIVE SERVICES ASSESSMENTS









1,013

550 VALID

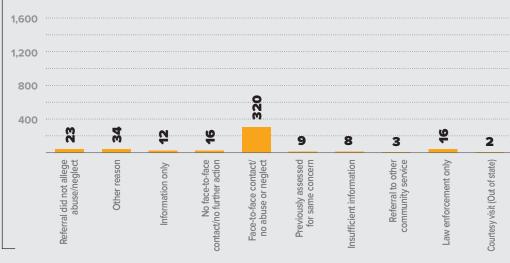
CHILDREN ASSESSED PER 1,000 CHILDREN

96.2 TOTAL

52.2 VALID



REPORTS SCREENED OUT BY REASON

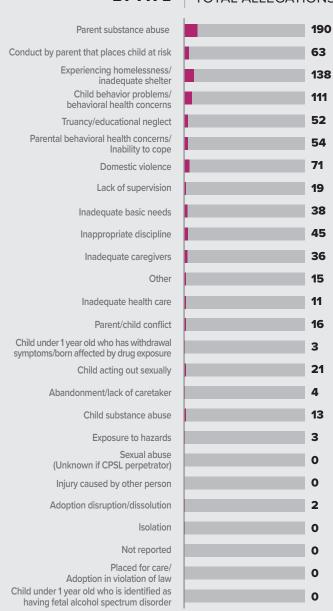


TOTAL

VALID

INVALID

VALID GPS ALLEGATIONS BY TYPE





CHILD ABUSE REPORTS

15.2

SUBSTANTIATED TOTAL

CASES OF REPEAT ABUSE

SUBSTANTIATED REPORTS

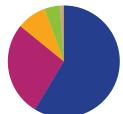
PER 1,000 CHILDREN

1.6

SUSPECTED

SUBSTANTIATED







54 (58 7%)

25 (272%)

Physical abuse/bodily injury

8 (87%)

Reasonable likelihood of bodily injury

4 (4.3%)

Serious physical neglect

1 (1.1%)

Engaging in per se acts

0 (0.0%)

Likelihood of sexual abuse/exploitation

Serious mental injury

0 (0.0%)

Munchausen Syndrome By Proxy/medical abuse

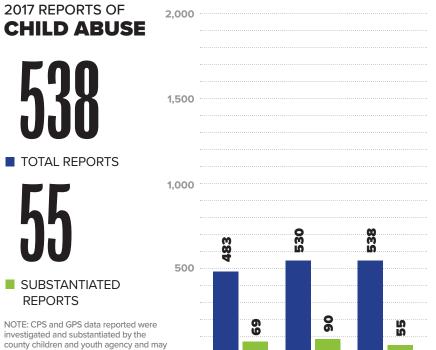


Sexual abuse

0 (0.0%)

MONROE COUNTY

RURAL / POPULATION • 167.126 / POPULATION UNDER 18 • 35.393



2015

2016

2017





2017 FATALITIES 2/40 + † 2 † 0 **2017 NEAR FATALITIES** 2/88 > † 2 † 0

NOTE: Expenditures include only state funding

vary from statewide data which include

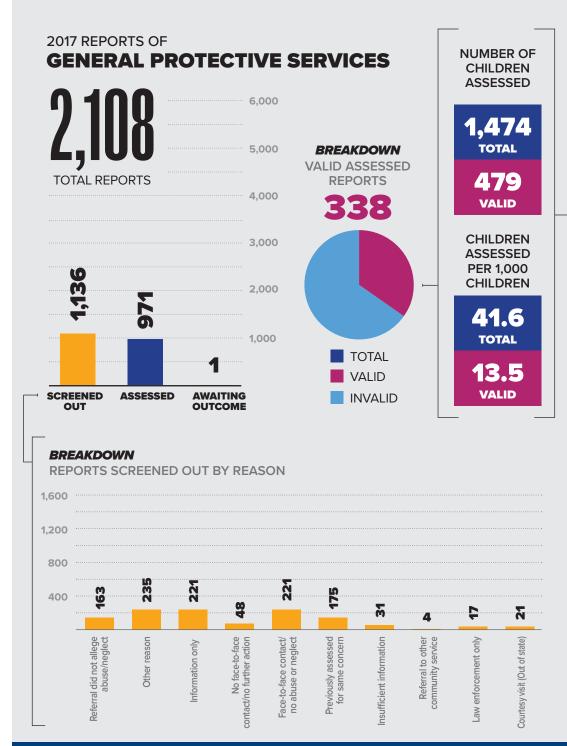
both county and regional investigations

\$3,095,276

EXPENDITURES CHILD ABUSE

INVESTIGATIONS AND GENERAL

PROTECTIVE SERVICES ASSESSMENTS



VALID GPS ALLEGATIONS BY TYPE

202	Parent substance abuse
74	Conduct by parent that places child at risk
63	Experiencing homelessness/ inadequate shelter
75	Child behavior problems/ behavioral health concerns
33	Truancy/educational neglect
55	Parental behavioral health concerns/ Inability to cope
49	Domestic violence
18	Lack of supervision
32	Inadequate basic needs
19	Inappropriate discipline
29	Inadequate caregivers
9	Other
11	Inadequate health care
18	Parent/child conflict
9	Child under 1 year old who has withdrawal symptoms/born affected by drug exposure
10	Child acting out sexually
18	Abandonment/lack of caretaker
4	Child substance abuse
3	Exposure to hazards
2	Sexual abuse (Unknown if CPSL perpetrator)
3	Injury caused by other person
0	Adoption disruption/dissolution
0	Isolation
0	Not reported
0	Placed for care/
0	Adoption in violation of law Child under 1 year old who is identified as having fetal alcohol spectrum disorder

■ TOTAL REPORTS

SUBSTANTIATED REPORTS

\$3,278,785

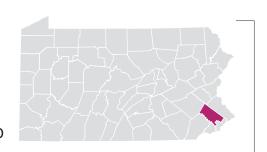
EXPENDITURES CHILD ABUSE

PROTECTIVE SERVICES ASSESSMENTS

INVESTIGATIONS AND GENERAL

MONTGOMERY COUNTY

URBAN / POPULATION • 815.876 / POPULATION UNDER 18 • 179.600



CHILD ABUSE REPORTS

PER 1,000 CHILDREN

9.2

■ SUBSTANTIATED ■ TOTAL

CASES OF REPEAT ABUSE

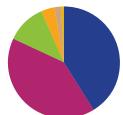
SUBSTANTIATED REPORTS

0.6

SUSPECTED

SUBSTANTIATED







62 (41.3%)

61 (40.7%)

Physical abuse/bodily injury

Serious physical neglect

6 (4 0%)

Reasonable likelihood of bodily injury

3 (2.0%)

Engaging in per se acts

1 (0.7%)

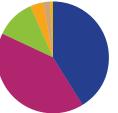
Serious mental injury

0 (0.0%)

Likelihood of

0 (0.0%)

Munchausen Syndrome By Proxy/medical abuse



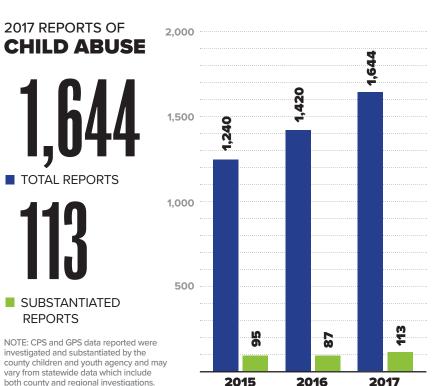
Sexual abuse

17 (11.3%)


sexual abuse/exploitation

2017 FATALITIES

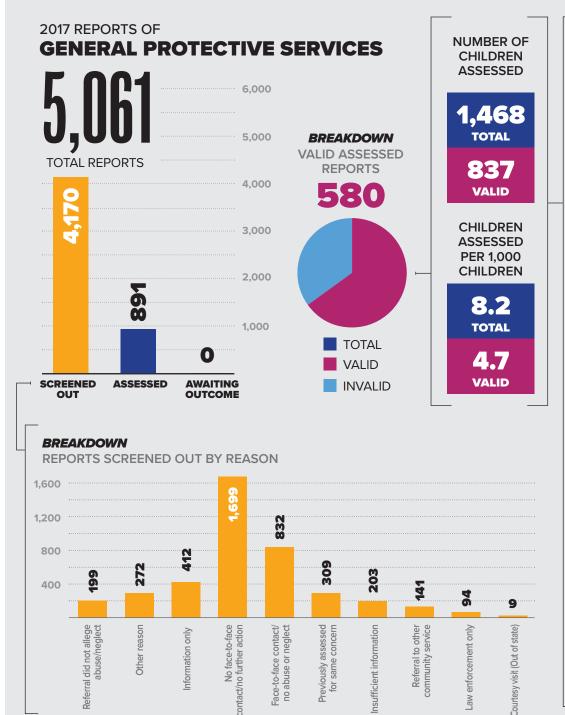
0/40 > † o † o







2017 NEAR FATALITIES 4/88 > †3 †1



Other

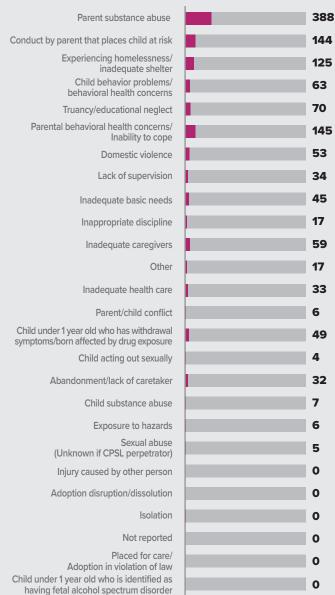
Referral to community s

(Ont

Courtesy visit

VALID GPS ALLEGATIONS BY TYPE

1,302 **TOTAL ALLEGATIONS**





TOTAL REPORTS

SUBSTANTIATED

NOTE: CPS and GPS data reported were

county children and youth agency and may

investigated and substantiated by the

vary from statewide data which include

both county and regional investigations.

RFPORTS

CHILD ABUSE

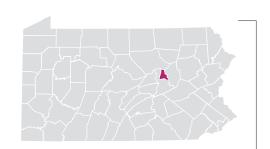
MONTOUR COUNTY

2.000

1.500

1,000

RURAL // POPULATION • 18.404 / POPULATION UNDER 18 • 3.793





SUBSTANTIATED REPORTS



TOTAL ALLEGATIONS

4 (571%) Sexual abuse

3 (42 9%)

Physical abuse/bodily injury

0 (0.0%)

Serious physical neglect

0 (0.0%)

Reasonable likelihood of bodily injury

0 (0.0%)

Engaging in per se acts

0 (0.0%)

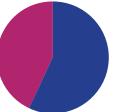
Likelihood of sexual abuse/exploitation

0 (0.0%)

Serious mental injury

0 (0.0%)

Munchausen Syndrome By Proxy/medical abuse



\$252,850

EXPENDITURES CHILD ABUSE INVESTIGATIONS AND GENERAL PROTECTIVE SERVICES ASSESSMENTS 2016 2017

2016

2017

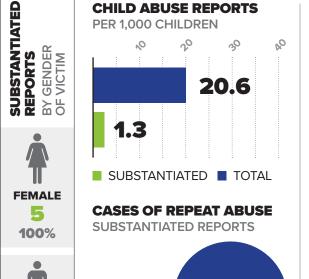
2015



MALE

O

0.0%





2017 FATALITIES 0/40 > † o † o **2017 NEAR FATALITIES** 0/88 > † 0 † 0



4

8

Face-to-face c no abuse or r

1

2

0

1,200

800

400

Referral did not allege abuse/neglect

NUMBER OF CHILDREN ASSESSED CHILDREN ASSESSED PER 1.000 **CHILDREN** 32.4

VALID GPS ALLEGATIONS BY TYPE



0	Parent substance abuse
0	Conduct by parent that places child at risk
0	Experiencing homelessness/ inadequate shelter
2	Child behavior problems/ behavioral health concerns
1	Truancy/educational neglect
0	Parental behavioral health concerns/ Inability to cope
0	Domestic violence
0	Lack of supervision
1	Inadequate basic needs
0	Inappropriate discipline
O C	Inadequate caregivers
O C	Other
0	Inadequate health care
1	Parent/child conflict
0	Child under 1 year old who has withdrawal symptoms/born affected by drug exposure
0	Child acting out sexually
0	Abandonment/lack of caretaker
O C	Child substance abuse
0	Exposure to hazards
0	Sexual abuse (Unknown if CPSL perpetrator)
0	Injury caused by other person
0	Adoption disruption/dissolution
0	Isolation
0	Not reported
0	Placed for care/ Adoption in violation of law
	Child under 1 year old who is identified as having fetal alcohol spectrum disorder

■ TOTAL REPORTS

SUBSTANTIATED

NOTE: CPS and GPS data reported were investigated and substantiated by the

vary from statewide data which include

both county and regional investigations.

county children and youth agency and may

REPORTS

CHILD ABUSE

NORTHAMPTON COUNTY

URBAN / POPULATION • 300.520 / POPULATION UNDER 18 • 61.996

1,084

2016

2017

2.000

1.500

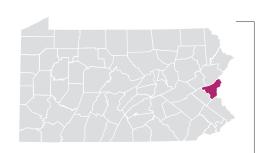
1,000

500

070

127

2015



CHILD ABUSE REPORTS

SUBSTANTIATED TOTAL

CASES OF REPEAT ABUSE

SUBSTANTIATED REPORTS

19.8

PER 1,000 CHILDREN

2.6

- 48

SUSPECTED

SUBSTANTIATED







56 (21.9%)

Physical abuse/bodily injury

of bodily injury

31 (12.1%)

Serious physical neglect

13 (5.1%)

Serious mental injury

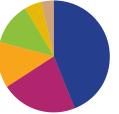
9 (3.5%)

Engaging in per se acts

O (0.0%)

sexual abuse/exploitation

Munchausen Syndrome By Proxy/medical abuse



113 (44.1%) Sexual abuse

34 (13 3%)


Reasonable likelihood

Likelihood of

0 (0.0%)

\$4,780,730

EXPENDITURES CHILD ABUSE **INVESTIGATIONS AND GENERAL** PROTECTIVE SERVICES ASSESSMENTS



SUBSTANTIATED REPORTS
BY GENDER
OF VICTIM

FEMALE

101

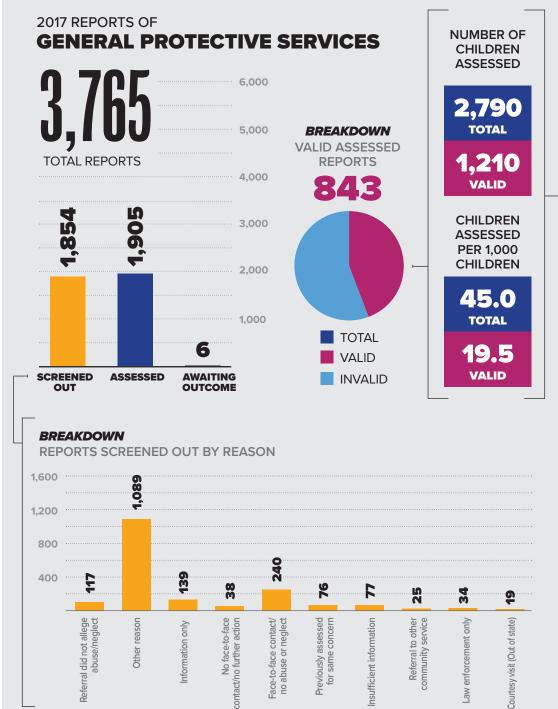
62.3%

MALE

61

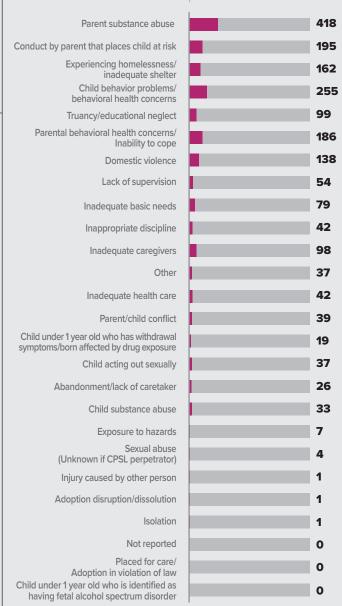
37.7%





VALID GPS ALLEGATIONS BY TYPE

1,973TOTAL ALLEGATIONS



NORTHUMBERLAND COUNTY

RURAL // POPULATION • 93,590 / POPULATION UNDER 18 • 18,495

2017 REPORTS OF CHILD ABUSE

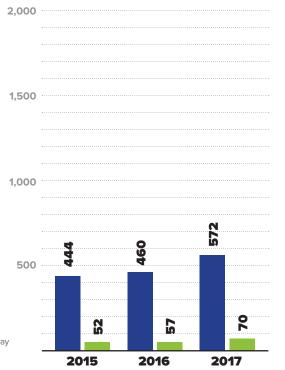
572

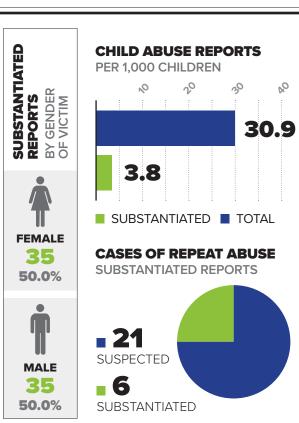
■ TOTAL REPORTS

70

SUBSTANTIATED REPORTS

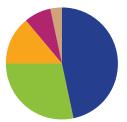
NOTE: CPS and GPS data reported were investigated and substantiated by the county children and youth agency and may vary from statewide data which include both county and regional investigations.







SUBSTANTIATED REPORTS



92 TOTAL ALLEGATIONS

43 (46.7%) Sexual abuse

26 (28.3%) Serious physical neglect

13 (14.1%)

Reasonable likelihood of bodily injury

7 (7.6%)

Physical abuse/bodily injury

3 (3.3%)

Engaging in per se acts

0 (0.0%)

Likelihood of sexual abuse/exploitation

0 (0.0%)

Serious mental injury

(0.0%)

Munchausen Syndrome By Proxy/medical abuse

2017 FATALITIES

1/40 → † 0 † 1

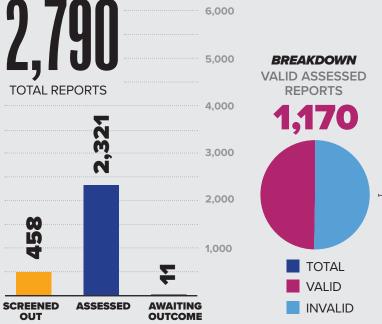
2017 NEAR FATALITIES

1/88 → † 0 † 1









NUMBER OF CHILDREN ASSESSED

3,882 TOTAL

1,843

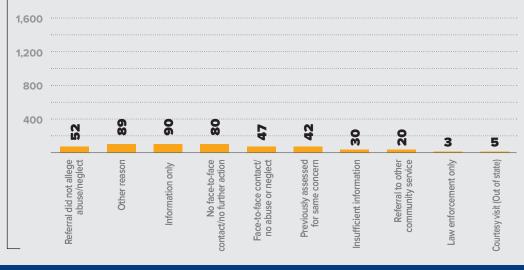
CHILDREN ASSESSED PER 1,000 CHILDREN

209.9

99.6

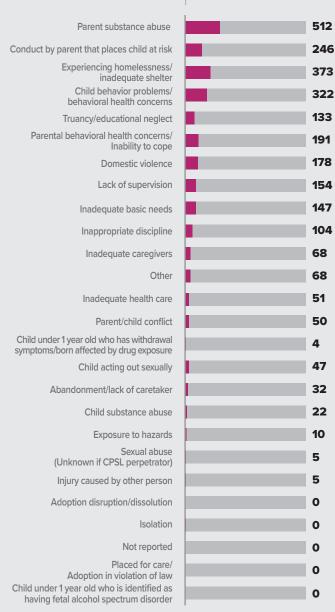


REPORTS SCREENED OUT BY REASON



VALID GPS ALLEGATIONS BY TYPE

2,722



TOTAL REPORTS

SUBSTANTIATED

\$577,049

EXPENDITURES CHILD ABUSE

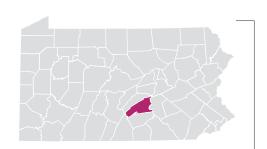
PROTECTIVE SERVICES ASSESSMENTS

INVESTIGATIONS AND GENERAL

REPORTS

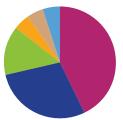
ERRY COUNTY

RURAL / POPULATION • 45.647 / POPULATION UNDER 18 • 10.052



21.9







9 (42.9%)

Physical abuse/bodily injury

6 (28.6%)

Sexual abuse

3 (14 3%)

Serious physical neglect

Reasonable likelihood

sexual abuse/exploitation

Serious mental injury

O (0.0%)

Munchausen Syndrome By Proxy/medical abuse

ALLEGATIONS

1 (4.8%)

of bodily injury

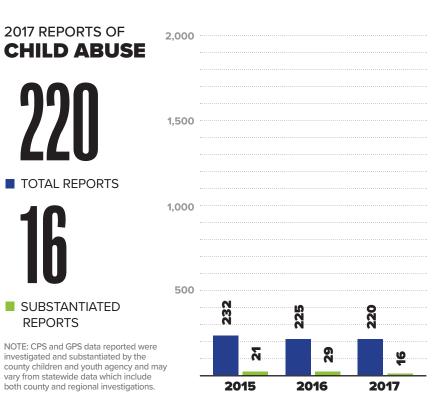
1 (4 8%)

Engaging in per se acts

1 (4.8%)

Likelihood of

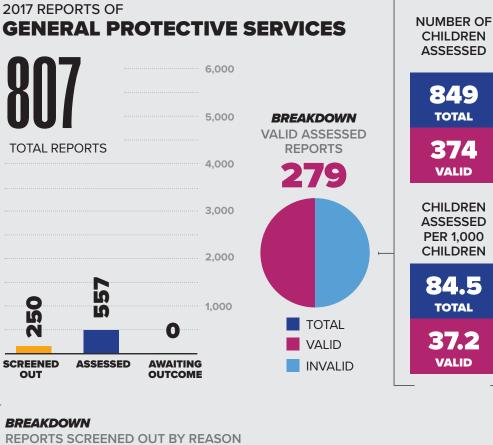
0 (0.0%)







2017 FATALITIES 0/40 > † o † o **2017 NEAR FATALITIES 1/88** ▶ † 1 † 0



7

Face-to-face c no abuse or r 7

2

1,600

1,200

800

400

Referral did not allege abuse/neglect

DREN SSSED VALID GPS ALLEGATIONS BY TYPE

Parent substance abuse	108
Conduct by parent that places child at risk	36
Experiencing homelessness/ inadequate shelter	44
Child behavior problems/ behavioral health concerns	66
Truancy/educational neglect	41
Parental behavioral health concerns/ Inability to cope	41
Domestic violence	21
Lack of supervision	35
Inadequate basic needs	12
Inappropriate discipline	24
Inadequate caregivers	19
Other	14
Inadequate health care	16
Parent/child conflict	18
Child under 1 year old who has withdrawal symptoms/born affected by drug exposure	9
Child acting out sexually	12
Abandonment/lack of caretaker	4
Child substance abuse	6
Exposure to hazards	1
Sexual abuse (Unknown if CPSL perpetrator)	2
Injury caused by other person	5
Adoption disruption/dissolution	0
Isolation	0
Not reported	0
Placed for care/ Adoption in violation of law	0
Child under 1 year old who is identified as having fetal alcohol spectrum disorder	0



TOTAL REPORTS

SUBSTANTIATED

NOTE: CPS and GPS data reported were

county children and youth agency and may

investigated and substantiated by the

vary from statewide data which include

both county and regional investigations

REPORTS

CHILD ABUSE

PHILADELPHIA COUNTY

6.000

5,000

4.000

3.000

2,000

1.000

5,300

2015

URBAN // POPULATION • 1.559.938 / POPULATION UNDER 18 • 345.809

5,367

2016



CHILD ABUSE REPORTS

17.2

SUBSTANTIATED TOTAL

CASES OF REPEAT ABUSE

SUBSTANTIATED REPORTS

293

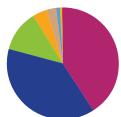
SUBSTANTIATED

SUSPECTED

63

PER 1,000 CHILDREN





1,378 TOTAL ALLEGATIONS

566 (41.1%)

525 (38.1%)

Sexual abuse

167 (12 1%)

Reasonable likelihood

Likelihood of

7 (0.5%)

Serious mental injury

2 (0.1%)

Munchausen Syndrome By Proxy/medical abuse

11/40 h 6 +5

2017 NEAR FATALITIES

23/88 ▶ † 11 † 12



Physical abuse/bodily injury

Serious physical neglect

57 (4.1%)

of bodily injury

38 (2.8%)

Engaging in per se acts

16 (1.2%)

sexual abuse/exploitation

2017 FATALITIES

\$119,777,114

EXPENDITURES CHILD ABUSE **INVESTIGATIONS AND GENERAL** PROTECTIVE SERVICES ASSESSMENTS



SUBSTANTIATED REPORTS
BY GENDER
OF VICTIM

FEMALE

623

61.1%

MALE

396

38.9%

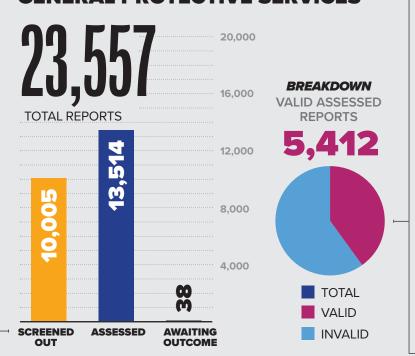
GENDER: VICTIM

5,964

1,019

2017





NUMBER OF CHILDREN ASSESSED

19,811 TOTAL

7,438

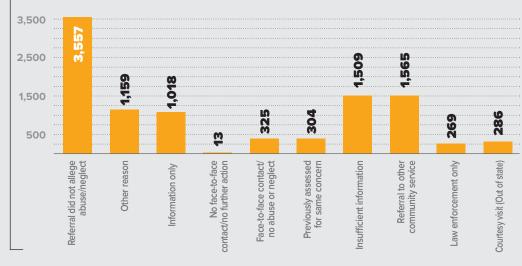
CHILDREN ASSESSED PER 1,000 CHILDREN

57.3 TOTAL

21.5 VALID

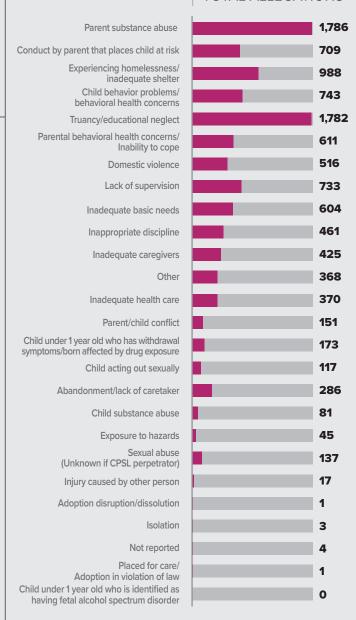
BREAKDOWN

REPORTS SCREENED OUT BY REASON



VALID GPS ALLEGATIONS BY TYPE

11,112





TOTAL REPORTS

SUBSTANTIATED REPORTS

CHILD ABUSE

PIKE COUNTY

RURAL // POPULATION • 56,210 / POPULATION UNDER 18 • 11,119



CHILD ABUSE REPORTS







4 (40.0%) Sexual abuse

3 (30.0%)

Physical abuse/bodily injury

2 (20.0%) Serious mental injury

1 (10.0%)

Reasonable likelihood of bodily injury

0 (0.0%) Serious physical neglect

0 (0.0%)

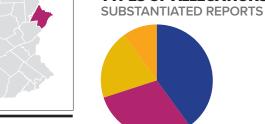
Engaging in per se acts

0 (0.0%)


Likelihood of sexual abuse/exploitation

(0.0%)

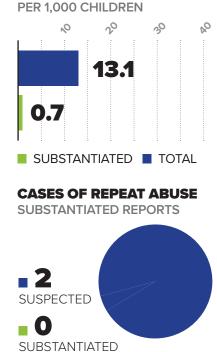
Munchausen Syndrome By Proxy/medical abuse



NOTE: CPS and GPS data reported were investigated and substantiated by the county children and youth agency and may vary from statewide data which include both county and regional investigations








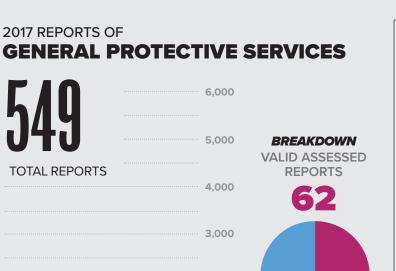
\$396,206

EXPENDITURES CHILD ABUSE INVESTIGATIONS AND GENERAL PROTECTIVE SERVICES ASSESSMENTS



25.0%

2017 FATALITIES 0/40 > † o † o **2017 NEAR FATALITIES** 0/88 b # 0 # 0



2.000

1,000

TOTAL VALID

INVALID





95 VALID



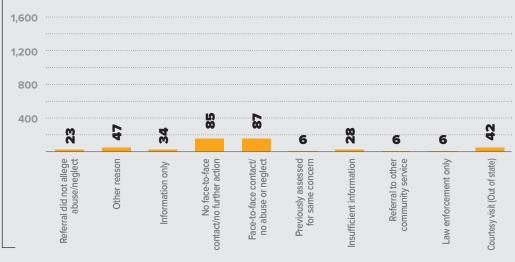








REPORTS SCREENED OUT BY REASON

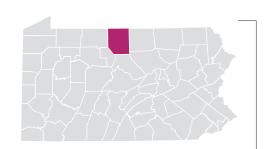


VALID GPS ALLEGATIONS BY TYPE

	1	
26		Parent substance abuse
9		Conduct by parent that places child at risk
14		Experiencing homelessness/ inadequate shelter
14		Child behavior problems/ behavioral health concerns
20		Truancy/educational neglect
4		Parental behavioral health concerns/ Inability to cope
6		Domestic violence
13		Lack of supervision
7		Inadequate basic needs
4		Inappropriate discipline
5		Inadequate caregivers
4		Other
4		Inadequate health care
1		Parent/child conflict
2		Child under 1 year old who has withdrawal symptoms/born affected by drug exposure
4		Child acting out sexually
6		Abandonment/lack of caretaker
3		Child substance abuse
0		Exposure to hazards
1		Sexual abuse (Unknown if CPSL perpetrator)
1		Injury caused by other person
0		Adoption disruption/dissolution
0		Isolation
0		Not reported
0		Placed for care/ Adoption in violation of law
0		Child under 1 year old who is identified as having fetal alcohol spectrum disorder

POTTER COUNTY

RURAL // POPULATION • 17.239 / POPULATION UNDER 18 • 3.658



CHILD ABUSE REPORTS

SUBSTANTIATED TOTAL

CASES OF REPEAT ABUSE

SUBSTANTIATED REPORTS

20.5

PER 1,000 CHILDREN

4.6

SUSPECTED

SUBSTANTIATED

O







10 (417%) Sexual abuse

8 (33.3%)

Physical abuse/bodily injury

6 (25.0%)

Reasonable likelihood of bodily injury

O (0.0%)

Serious physical neglect

0 (0.0%)

Engaging in per se acts

0 (0.0%)

Likelihood of sexual abuse/exploitation

0 (0.0%)

Serious mental injury

0 (0.0%)

Munchausen Syndrome By Proxy/medical abuse



TOTAL ALLEGATIONS

2017 REPORTS OF **CHILD ABUSE**

TOTAL REPORTS

SUBSTANTIATED **RFPORTS**

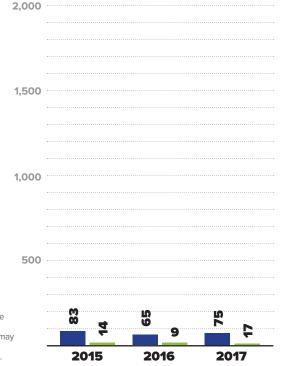
NOTE: CPS and GPS data reported were investigated and substantiated by the county children and youth agency and may vary from statewide data which include both county and regional investigations.

\$412,421

EXPENDITURES CHILD ABUSE

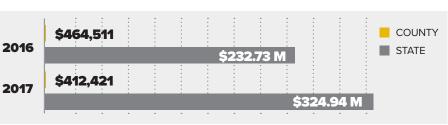
INVESTIGATIONS AND GENERAL

PROTECTIVE SERVICES ASSESSMENTS

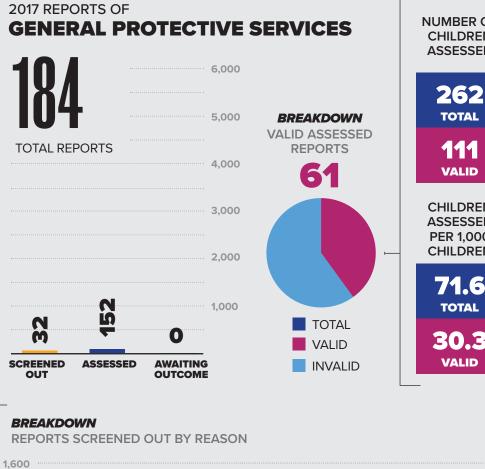


2017





2017 FATALITIES 0/40 > † o † o **2017 NEAR FATALITIES** 0/88 > † 0 † 0



1,200

800

400

Referral did not allege abuse/neglect

1

3

2

Face-to-face c no abuse or r

3

0

0

1

NUMBER OF CHILDREN ASSESSED 262 **CHILDREN ASSESSED** PER 1.000 **CHILDREN** 71.6 30.3

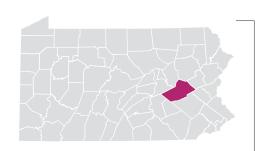
VALID GPS ALLEGATIONS BY TYPE

20	Parent substance abuse
2	Conduct by parent that places child at risk
39	Experiencing homelessness/ inadequate shelter
13	Child behavior problems/ behavioral health concerns
7	Truancy/educational neglect
11	Parental behavioral health concerns/ Inability to cope
8	Domestic violence
7	Lack of supervision
14	Inadequate basic needs
7	Inappropriate discipline
1	Inadequate caregivers
4	Other
8	Inadequate health care
1	Parent/child conflict
2	Child under 1 year old who has withdrawal symptoms/born affected by drug exposure
0	Child acting out sexually
0	Abandonment/lack of caretaker
0	Child substance abuse
6	Exposure to hazards
0	Sexual abuse (Unknown if CPSL perpetrator)
0	Injury caused by other person
0	Adoption disruption/dissolution
0	Isolation
0	Not reported
0	Placed for care/
0	Adoption in violation of law Child under 1 year old who is identified as having fetal alcohol spectrum disorder



SCHUYLKILL COUNTY

RURAL / POPULATION • 145.503 / POPULATION UNDER 18 • 28.550

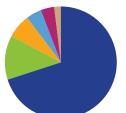


CHILD ABUSE REPORTS

20.6

PER 1,000 CHILDREN





158 TOTAL ALLEGATIONS

111 (70.3%) Sexual abuse

20 (12 7%)

Serious physical neglect

11 (7.0%)

Reasonable likelihood of bodily injury

7 (4 4%) Likelihood of

sexual abuse/exploitation

6 (3.8%)

Physical abuse/bodily injury

3 (1.9%)

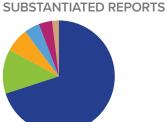
Engaging in per se acts

0 (0.0%)

Serious mental injury

0 (0.0%)

Munchausen Syndrome By Proxy/medical abuse

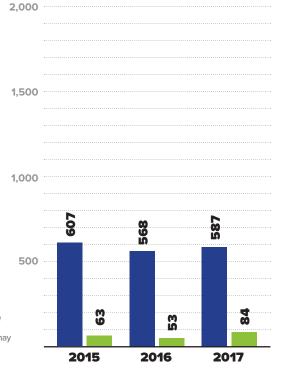


2017 REPORTS OF **CHILD ABUSE**

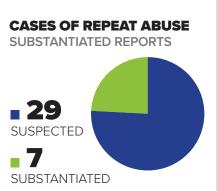
TOTAL REPORTS

SUBSTANTIATED REPORTS

NOTE: CPS and GPS data reported were investigated and substantiated by the county children and youth agency and may vary from statewide data which include both county and regional investigations







SUBSTANTIATED TOTAL

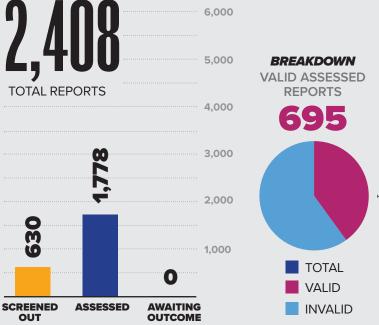
\$3,265,321

EXPENDITURES CHILD ABUSE **INVESTIGATIONS AND GENERAL** PROTECTIVE SERVICES ASSESSMENTS



2017 FATALITIES 0/40 > † o † o **2017 NEAR FATALITIES** 2/88 h 10 12





NUMBER OF CHILDREN ASSESSED

2,761 TOTAL

1,013

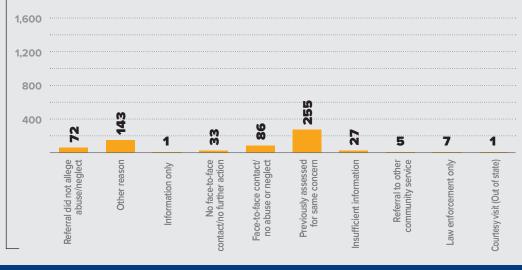
CHILDREN ASSESSED PER 1,000 CHILDREN

96.7

35.5 VALID

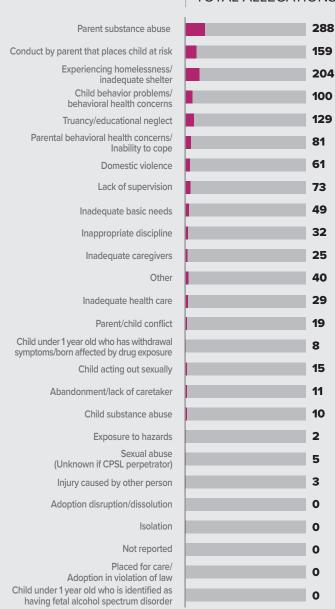


REPORTS SCREENED OUT BY REASON



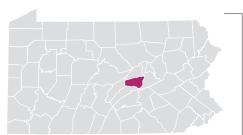
VALID GPS ALLEGATIONS BY TYPE

1,343TOTAL ALLEGATIONS



SNYDER COUNTY

RURAL / POPULATION • 40.246 / POPULATION UNDER 18 • 8.750






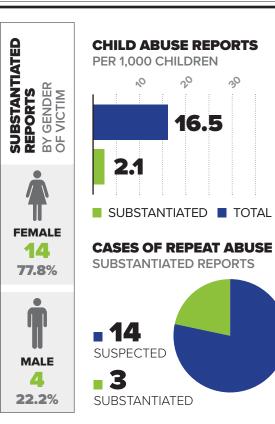
2017 REPORTS OF **CHILD ABUSE**

TOTAL REPORTS

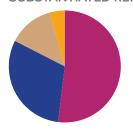
SUBSTANTIATED REPORTS

NOTE: CPS and GPS data reported were investigated and substantiated by the county children and youth agency and may vary from statewide data which include both county and regional investigations.









TOTAL ALLEGATIONS

12 (52.2%)

Physical abuse/bodily injury

7 (30.4%)

Sexual abuse

3 (13.0%)

Engaging in per se acts

1 (4.3%)

Reasonable likelihood of bodily injury

0 (0.0%)

Serious physical neglect

O (0.0%)

Likelihood of sexual abuse/exploitation

0 (0.0%)

Serious mental injury

O (0.0%)

Munchausen Syndrome By Proxy/medical abuse

\$578,875

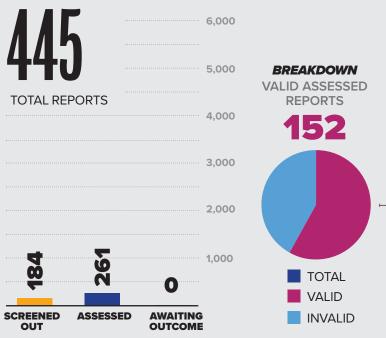
EXPENDITURES CHILD ABUSE **INVESTIGATIONS AND GENERAL** PROTECTIVE SERVICES ASSESSMENTS



2017 FATALITIES 0/40 > † o † o **2017 NEAR FATALITIES**

0/88 > † 0 † 0





NUMBER OF CHILDREN ASSESSED

> 376 TOTAL

213 VALID

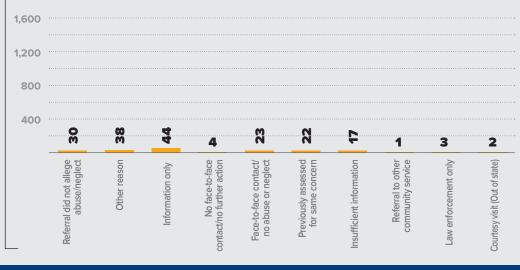
CHILDREN ASSESSED PER 1,000 CHILDREN

43.0 TOTAL

24.3 VALID

BREAKDOWN

REPORTS SCREENED OUT BY REASON

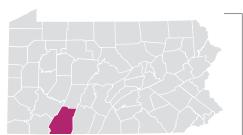


VALID GPS ALLEGATIONS BY TYPE

Parent substance abuse	44
Conduct by parent that places child at risk	40
Experiencing homelessness/ inadequate shelter	20
Child behavior problems/ behavioral health concerns	22
Truancy/educational neglect	18
Parental behavioral health concerns/ Inability to cope	7
Domestic violence	24
Lack of supervision	21
Inadequate basic needs	15
Inappropriate discipline	21
Inadequate caregivers	14
Other	11
Inadequate health care	2
Parent/child conflict	12
Child under 1 year old who has withdrawal symptoms/born affected by drug exposure	0
Child acting out sexually	21
Abandonment/lack of caretaker	2
Child substance abuse	6
Exposure to hazards	1
Sexual abuse (Unknown if CPSL perpetrator)	0
Injury caused by other person	0
Adoption disruption/dissolution	0
Isolation	0
Not reported	0
Placed for care/ Adoption in violation of law	0
Child under 1 year old who is identified as having fetal alcohol spectrum disorder	0

SOMERSET COUNTY

RURAL / POPULATION • 76.201 / POPULATION UNDER 18 • 14.038



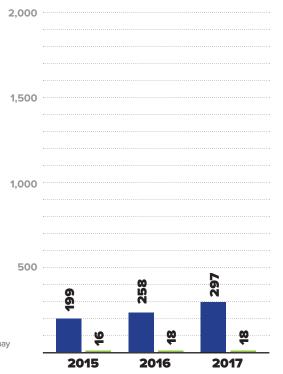


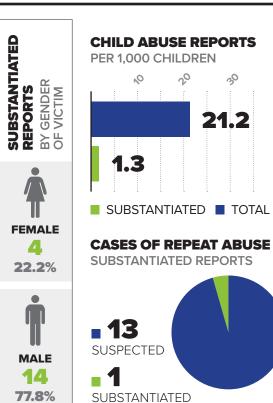
2017 REPORTS OF **CHILD ABUSE**

TOTAL REPORTS

SUBSTANTIATED REPORTS

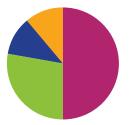
NOTE: CPS and GPS data reported were investigated and substantiated by the county children and youth agency and may vary from statewide data which include both county and regional investigations







SUBSTANTIATED REPORTS



TOTAL **ALLEGATIONS**

9 (50.0%)

Physical abuse/bodily injury

5 (27.8%)

Serious physical neglect

2 (11.1%)

Sexual abuse

2 (11.1%)

Reasonable likelihood of bodily injury

0 (0.0%)

Engaging in per se acts

O (0.0%)

Likelihood of sexual abuse/exploitation

0 (0.0%)

Serious mental injury

O (0.0%)

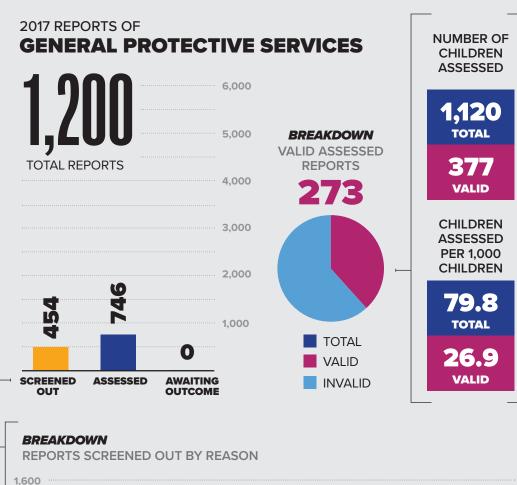
Munchausen Syndrome By Proxy/medical abuse

\$1,173,758

EXPENDITURES CHILD ABUSE **INVESTIGATIONS AND GENERAL** PROTECTIVE SERVICES ASSESSMENTS



2017 FATALITIES 0/40 > † o † o **2017 NEAR FATALITIES** 0/88 > † 0 † 0



56

Previously assessed for same concern

Ξ

Insufficient information

4

Referral to community s

9

enforcement

5

state)

of

(Ont

Courtesy visit

1,200

800

400

Referral did not allege abuse/neglect 197

26

only

Information

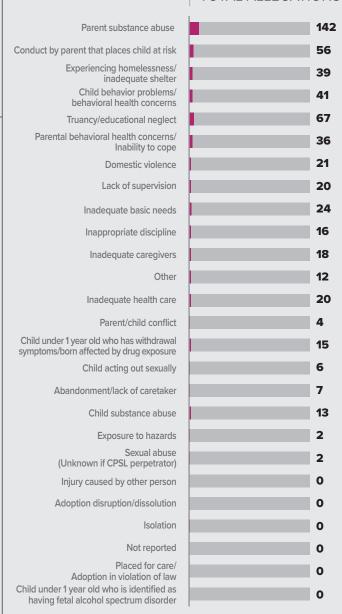
2

No face-to-face contact/no further action

8

Face-to-face contact/ no abuse or neglect

VALID GPS ALLEGATIONS BY TYPE







2017 REPORTS OF

TOTAL REPORTS

SUBSTANTIATED

NOTE: CPS and GPS data reported were

county children and youth agency and may

investigated and substantiated by the

vary from statewide data which include

both county and regional investigations.

REPORTS

CHILD ABUSE

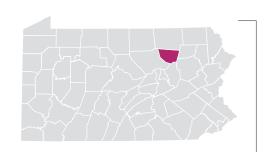
SULLIVAN COUNTY

2.000

1.500

1,000

RURAL // POPULATION • 6.302 / POPULATION UNDER 18 • 779



CHILD ABUSE REPORTS

PER 1,000 CHILDREN







2 (100.0%)

Physical abuse/bodily injury

0 (0.0%)

Sexual abuse

O (0.0%)

Serious physical neglect

0 (0.0%)

Reasonable likelihood of bodily injury

0 (0.0%)

Engaging in per se acts

0 (0.0%)

Likelihood of sexual abuse/exploitation

0 (0.0%)

Serious mental injury

O (0.0%)

Munchausen Syndrome By Proxy/medical abuse



\$201,131

EXPENDITURES CHILD ABUSE INVESTIGATIONS AND GENERAL PROTECTIVE SERVICES ASSESSMENTS

2016 2017

2016

2017

2015



O

SUBSTANTIATED

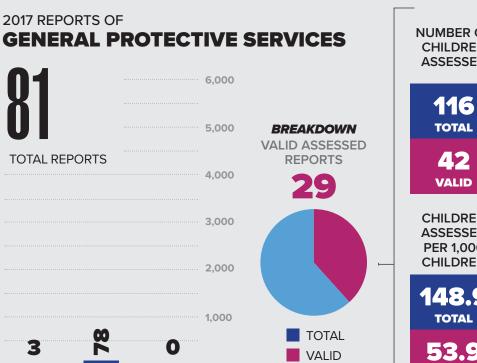
MALE

100%

SUBSTANTIATED REPORTS

BY GENDER OF VICTIM 24.4 2.6 SUBSTANTIATED TOTAL **FEMALE CASES OF REPEAT ABUSE** SUBSTANTIATED REPORTS 0.0% SUSPECTED

> **2017 FATALITIES** 0/40 > † o † o **2017 NEAR FATALITIES** 0/88 > † 0 † 0



ASSESSED AWAITING OUTCOME

SCREENED INVALID



TOTAL

VALID

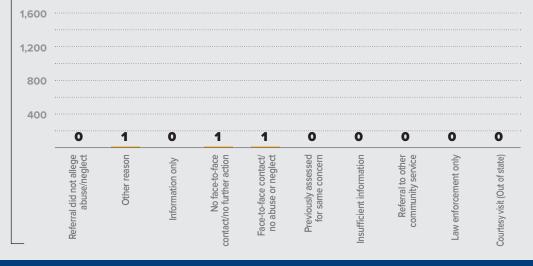
CHILDREN ASSESSED PER 1.000 CHILDREN

148.9

53.9 VALID

BREAKDOWN

REPORTS SCREENED OUT BY REASON



VALID GPS ALLEGATIONS BY TYPE



16	Parent substance abuse
4	Conduct by parent that places child at risk
2	Experiencing homelessness/ inadequate shelter
5	Child behavior problems/ behavioral health concerns
1	Truancy/educational neglect
9	Parental behavioral health concerns/ Inability to cope
1	Domestic violence
2	Lack of supervision
3	Inadequate basic needs
0	Inappropriate discipline
2	Inadequate caregivers
2	Other
0	Inadequate health care
0	Parent/child conflict
0	Child under 1 year old who has withdrawal symptoms/born affected by drug exposure
5	Child acting out sexually
1	Abandonment/lack of caretaker
3	Child substance abuse
0	Exposure to hazards
0	Sexual abuse (Unknown if CPSL perpetrator)
0	Injury caused by other person
0	Adoption disruption/dissolution
0	Isolation
0	Not reported
0	Placed for care/
0	Adoption in violation of law Child under 1 year old who is identified as having fetal alcohol spectrum disorder

2017 REPORTS OF

TOTAL REPORTS

SUBSTANTIATED

NOTE: CPS and GPS data reported were

county children and youth agency and may

investigated and substantiated by the

vary from statewide data which include

both county and regional investigations

RFPORTS

CHILD ABUSE

SUSQUEHANNA COUNTY

RURAL // POPULATION • 41.832 / POPULATION UNDER 18 • 8.218

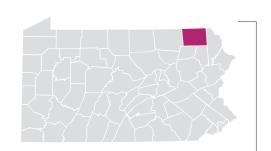
2.000

1.500

1,000

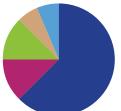
3

2015





SUBSTANTIATED REPORTS



TOTAL ALLEGATIONS

10 (62 5%) Sexual abuse

2 (12 5%)

Physical abuse/bodily injury

2 (12.5%)

Serious physical neglect

1 (6.3%)

Engaging in per se acts

1 (6.3%)

Likelihood of sexual abuse/exploitation

0 (0.0%)

Reasonable likelihood of bodily injury

O (0.0%)

Serious mental injury

0 (0.0%)

Munchausen Syndrome By Proxy/medical abuse



\$590,120

EXPENDITURES CHILD ABUSE INVESTIGATIONS AND GENERAL PROTECTIVE SERVICES ASSESSMENTS



2016

6

159

2017

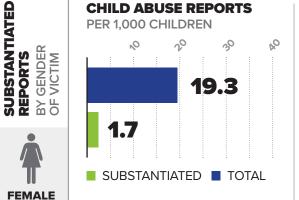


10

71.4%

MALE

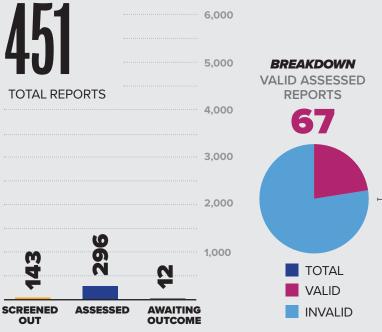
28.6%











> 447 **TOTAL**

> > 93 VALID

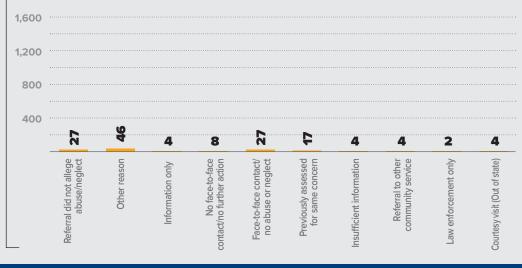
CHILDREN ASSESSED PER 1.000 **CHILDREN**

54.4 TOTAL

VALID

BREAKDOWN

REPORTS SCREENED OUT BY REASON



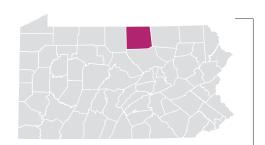
VALID GPS ALLEGATIONS BY TYPE

Parent substance abuse	38
Conduct by parent that places child at risk	17
Experiencing homelessness/ inadequate shelter	7
Child behavior problems/ behavioral health concerns	6
Truancy/educational neglect	15
Parental behavioral health concerns/ Inability to cope	5
Domestic violence	11
Lack of supervision	4
Inadequate basic needs	6
Inappropriate discipline	3
Inadequate caregivers	3
Other	4
Inadequate health care	4
Parent/child conflict	0
Child under 1 year old who has withdrawal symptoms/born affected by drug exposure	3
Child acting out sexually	0
Abandonment/lack of caretaker	1
Child substance abuse	0
Exposure to hazards	0
Sexual abuse (Unknown if CPSL perpetrator)	3
Injury caused by other person	0
Adoption disruption/dissolution	0
Isolation	0
Not reported	0
Placed for care/ Adoption in violation of law	0
Child under 1 year old who is identified as having fetal alcohol spectrum disorder	0



TIOGA COUNTY

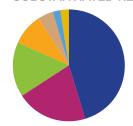
RURAL // POPULATION • 42,031 / POPULATION UNDER 18 • 8,441



CHILD ABUSE REPORTS

PER 1,000 CHILDREN





44 TOTAL ALLEGATIONS

20 (45.5%) Sexual abuse

9 (20.5%)

Physical abuse/bodily injury

7 (15.9%) Serious physical neglect

4 (9.1%)

Reasonable likelihood of bodily injury

2 (4.5%)

Engaging in per se acts

1 (2.3%)

Likelihood of sexual abuse/exploitation

1 (2.3%)

Serious mental injury

(0.0%)

Munchausen Syndrome By Proxy/medical abuse



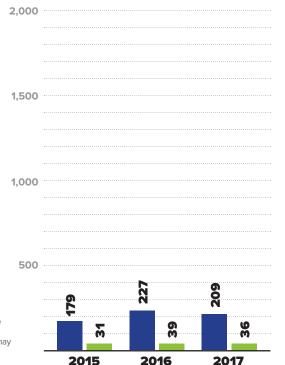
209

■ TOTAL REPORTS

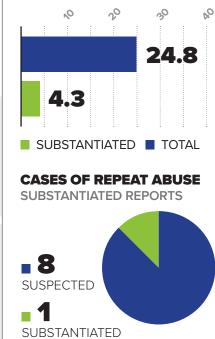
36

SUBSTANTIATED REPORTS

NOTE: CPS and GPS data reported were investigated and substantiated by the county children and youth agency and may vary from statewide data which include both county and regional investigations.







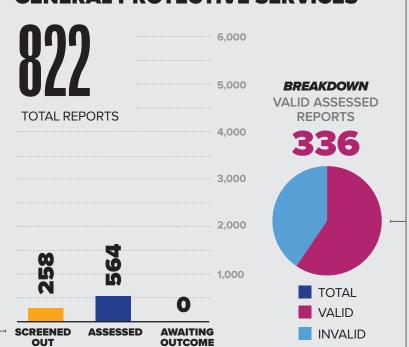


INVESTIGATIONS AND GENERAL PROTECTIVE SERVICES ASSESSMENTS



2017 FATALITIES
0/40 > † 0 † 0
2017 NEAR FATALITIES
0/88 > † 0 † 0





> 952 TOTAL

530 VALID

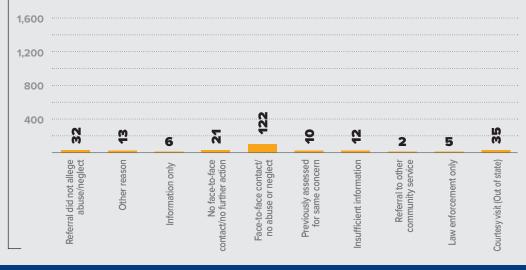
CHILDREN ASSESSED PER 1,000 CHILDREN

112.8

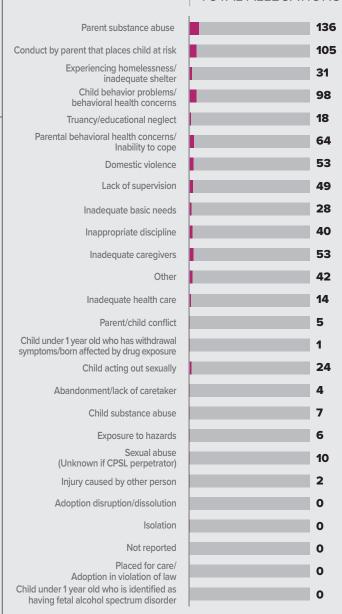
62.8 VALID



REPORTS SCREENED OUT BY REASON

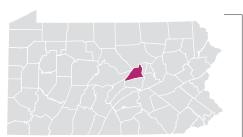


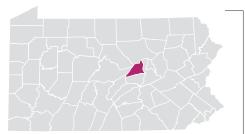
VALID GPS ALLEGATIONS BY TYPE



UNION COUNTY

RURAL // POPULATION • 45.178 / POPULATION UNDER 18 • 8.114






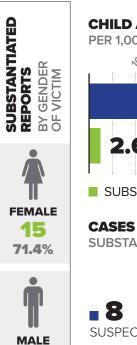
2017 REPORTS OF **CHILD ABUSE**

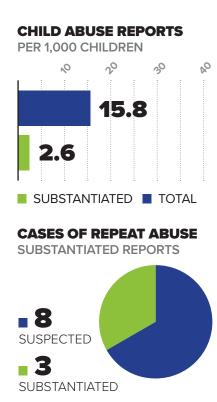
TOTAL REPORTS

SUBSTANTIATED REPORTS

NOTE: CPS and GPS data reported were investigated and substantiated by the county children and youth agency and may vary from statewide data which include both county and regional investigations

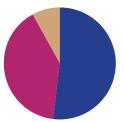








SUBSTANTIATED REPORTS



TOTAL ALLEGATIONS

13 (52.0%) Sexual abuse

10 (40.0%)

Physical abuse/bodily injury

2 (8.0%)

Engaging in per se acts

0 (0.0%)

Serious physical neglect

0 (0.0%)

Reasonable likelihood of bodily injury

0 (0.0%)

Likelihood of sexual abuse/exploitation

0 (0.0%)

Serious mental injury

0 (0.0%)

Munchausen Syndrome By Proxy/medical abuse

\$401,557

EXPENDITURES CHILD ABUSE **INVESTIGATIONS AND GENERAL** PROTECTIVE SERVICES ASSESSMENTS

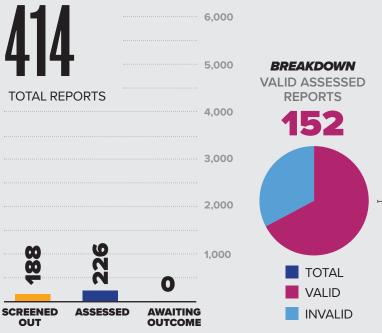


6

28.6%

2017 FATALITIES 0/40 > † o † o **2017 NEAR FATALITIES** 0/88 > † 0 † 0





> 310 TOTAL

189 VALID

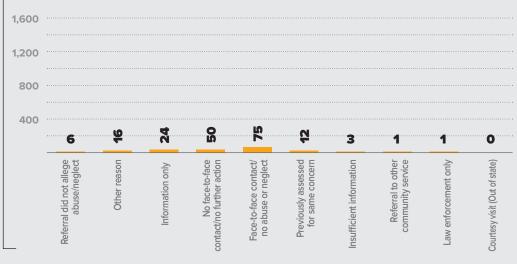
CHILDREN ASSESSED PER 1,000 CHILDREN

38.2 TOTAL

23.3 VALID

BREAKDOWN

REPORTS SCREENED OUT BY REASON



VALID GPS ALLEGATIONS BY TYPE

58		Parent substance abuse
10		Conduct by parent that places child at risk
14		Experiencing homelessness/ inadequate shelter
28		Child behavior problems/ behavioral health concerns
21		Truancy/educational neglect
27		Parental behavioral health concerns/ Inability to cope
19		Domestic violence
10		Lack of supervision
5		Inadequate basic needs
12		Inappropriate discipline
5		Inadequate caregivers
10		Other
8		Inadequate health care
5		Parent/child conflict
1		Child under 1 year old who has withdrawal symptoms/born affected by drug exposure
5		Child acting out sexually
2		Abandonment/lack of caretaker
5		Child substance abuse
0		Exposure to hazards
0		Sexual abuse (Unknown if CPSL perpetrator)
0		Injury caused by other person
0		Adoption disruption/dissolution
0		Isolation
0		Not reported
0		Placed for care/
0		Adoption in violation of law Child under 1 year old who is identified as having fetal alcohol spectrum disorder
	1	J



VENANGO COUNTY

RURAL / POPULATION • 53.460 / POPULATION UNDER 18 • 10.886









21 (37.5%) Sexual abuse

15 (26.8%)

Physical abuse/bodily injury

12 (21.4%) Serious physical neglect

6 (10.7%) Reasonable likelihood

of bodily injury

2 (3.6%)

Engaging in per se acts 0 (0.0%)

Likelihood of sexual abuse/exploitation

0 (0.0%)

Serious mental injury

0 (0.0%)

Munchausen Syndrome By Proxy/medical abuse

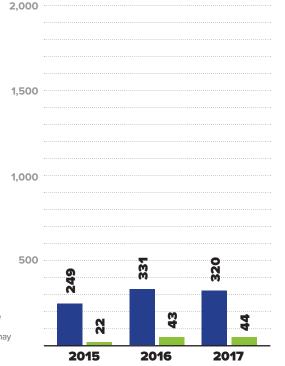


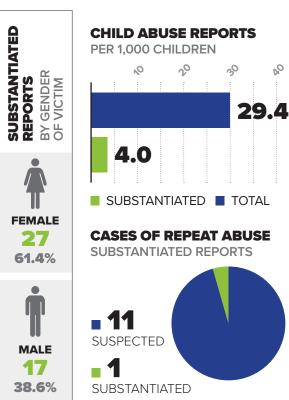
2017 REPORTS OF **CHILD ABUSE**

TOTAL REPORTS

SUBSTANTIATED REPORTS

NOTE: CPS and GPS data reported were investigated and substantiated by the county children and youth agency and may vary from statewide data which include both county and regional investigations

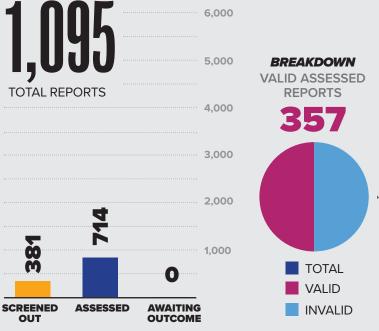






2017 FATALITIES 0/40 > † o † o **2017 NEAR FATALITIES** 0/88 > 10 10





1,163
TOTAL

504 VALID

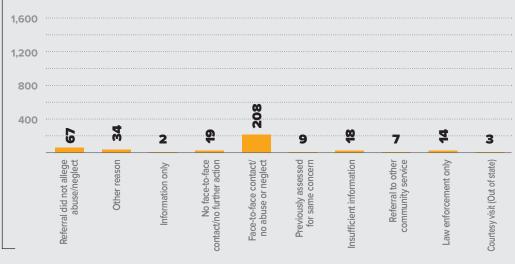
CHILDREN ASSESSED PER 1,000 CHILDREN

106.8 TOTAL

46.3 VALID

BREAKDOWN

REPORTS SCREENED OUT BY REASON



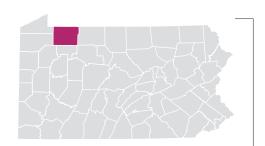
VALID GPS ALLEGATIONS BY TYPE

Parent substance abuse	175
Conduct by parent that places child at risk	71
Experiencing homelessness/ inadequate shelter	90
Child behavior problems/ behavioral health concerns	86
Truancy/educational neglect	42
Parental behavioral health concerns/ Inability to cope	56
Domestic violence	33
Lack of supervision	34
Inadequate basic needs	25
Inappropriate discipline	24
Inadequate caregivers	11
Other	5
Inadequate health care	16
Parent/child conflict	18
Child under 1 year old who has withdrawal symptoms/born affected by drug exposure	19
Child acting out sexually	26
Abandonment/lack of caretaker	15
Child substance abuse	8
Exposure to hazards	4
Sexual abuse (Unknown if CPSL perpetrator)	3
Injury caused by other person	0
Adoption disruption/dissolution	0
Isolation	0
Not reported	0
Placed for care/ Adoption in violation of law	0
Child under 1 year old who is identified as having fetal alcohol spectrum disorder	0



REN COUNTY

RURAL / POPULATION • 40.649 / POPULATION UNDER 18 • 8.050



CHILD ABUSE REPORTS

■ SUBSTANTIATED ■ TOTAL

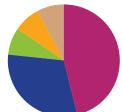
CASES OF REPEAT ABUSE

17.8

PER 1,000 CHILDREN

1.0







6 (46.2%)

Physical abuse/bodily injury

4 (30.8%)

1 (7.7%)

Serious physical neglect

Reasonable likelihood

0 (0.0%)

sexual abuse/exploitation

Serious mental injury

Munchausen Syndrome By Proxy/medical abuse



TOTAL ALLEGATIONS

Sexual abuse

1 (7.7%)

of bodily injury

1 (77%)

Engaging in per se acts

Likelihood of

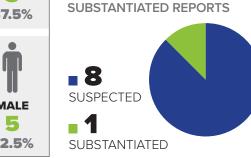
0 (0.0%)

O (0.0%)

2017 REPORTS OF 2.000 **CHILD ABUSE** 1.500 TOTAL REPORTS 1,000 SUBSTANTIATED







\$834,497

EXPENDITURES CHILD ABUSE INVESTIGATIONS AND GENERAL PROTECTIVE SERVICES ASSESSMENTS



2017 FATALITIES 0/40 > † o † o **2017 NEAR FATALITIES** 0/88 > 10 10

NOTE: Expenditures include only state funding

REPORTS

NOTE: CPS and GPS data reported were

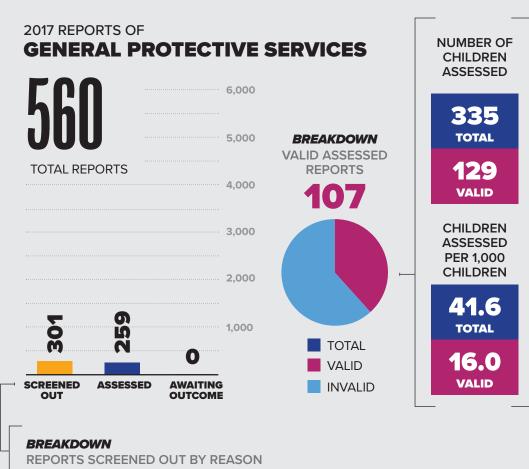
investigated and substantiated by the county children and youth agency and may

vary from statewide data which include

both county and regional investigations

4

2015



Face-to-face c no abuse or r 0

2

1,600

1,200

800

400

Referral did not allege abuse/neglect

VALID GPS ALLEGATIONS BY TYPE

	1	
Parent substance abuse	3	37
Conduct by parent that places child at risk	1	16
Experiencing homelessness/ inadequate shelter		20
Child behavior problems/ behavioral health concerns	3	30
Truancy/educational neglect	8	8
Parental behavioral health concerns/ Inability to cope	1	16
Domestic violence	8	8
Lack of supervision	4	4
Inadequate basic needs	1	11
Inappropriate discipline		3
Inadequate caregivers	2	2
Other		6
Inadequate health care	2	2
Parent/child conflict		2
Child under 1 year old who has withdrawal symptoms/born affected by drug exposure		6
Child acting out sexually		4
Abandonment/lack of caretaker	3	3
Child substance abuse		0
Exposure to hazards		0
Sexual abuse (Unknown if CPSL perpetrator)		0
Injury caused by other person		0
Adoption disruption/dissolution		0
Isolation		0
Not reported		0
Placed for care/ Adoption in violation of law		0
Child under 1 year old who is identified as having fetal alcohol spectrum disorder		0

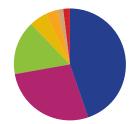


WASHINGTON COUNTY

RURAL // POPULATION • 208,269 / POPULATION UNDER 18 • 41,396









■ **26** (44.8%) Sexual abuse

16 (27.6%)

Physical abuse/bodily injury

9 (15.5%) Serious physical neglect

3 (4.3%)

Serious mental injury

2 (3.4%)

Reasonable likelihood of bodily injury

1 (1.7%)

Engaging in per se acts

1 (1.7%)

Munchausen Syndrome By Proxy/medical abuse

0 (0.0%)

Likelihood of sexual abuse/exploitation



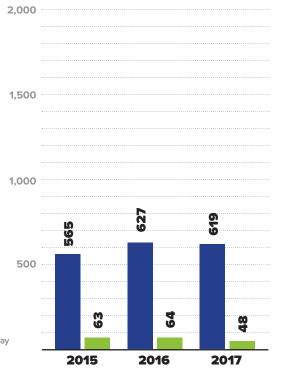
619

■ TOTAL REPORTS

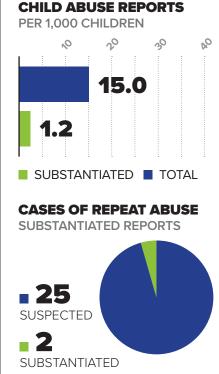
48

SUBSTANTIATED REPORTS

NOTE: CPS and GPS data reported were investigated and substantiated by the county children and youth agency and may vary from statewide data which include both county and regional investigations.









INVESTIGATIONS AND GENERAL
PROTECTIVE SERVICES ASSESSMENTS



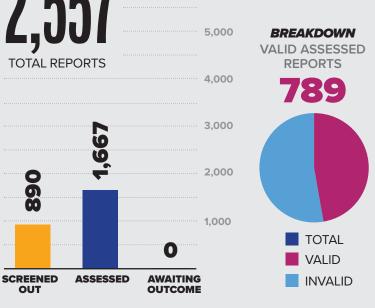
2017 FATALITIES

0/40 → † 0 † 0

2017 NEAR FATALITIES

0/88 → † 0 † 0





2,195 **TOTAL**

> 982 VALID

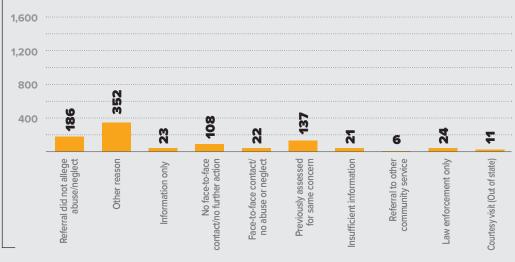
CHILDREN ASSESSED PER 1.000 CHILDREN

53.0 TOTAL

23.7 VALID



REPORTS SCREENED OUT BY REASON



VALID GPS ALLEGATIONS BY TYPE

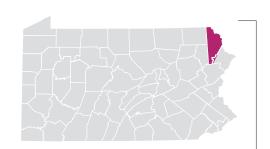
1,365





WAYNE COUNTY

RURAL // POPULATION • 51.307 / POPULATION UNDER 18 • 9.019



CHILD ABUSE REPORTS

SUBSTANTIATED TOTAL

CASES OF REPEAT ABUSE

SUBSTANTIATED REPORTS

23.3

PER 1,000 CHILDREN

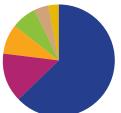
3.0

SUSPECTED

SUBSTANTIATED



SUBSTANTIATED REPORTS



TOTAL

Reasonable likelihood

5 (7.1%)

Serious physical neglect

3 (4 3%)

Engaging in per se acts

2 (2.9%)

Serious mental injury

0 (0.0%)

sexual abuse/exploitation

O (0.0%)

Munchausen Syndrome By Proxy/medical abuse



ALLEGATIONS

44 (62 9%) Sexual abuse

10 (14 3%)

Physical abuse/bodily injury

6 (8.6%)

of bodily injury

Likelihood of

2017 REPORTS OF **CHILD ABUSE**

TOTAL REPORTS

SUBSTANTIATED REPORTS

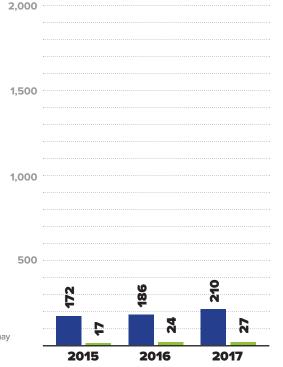
NOTE: CPS and GPS data reported were investigated and substantiated by the county children and youth agency and may vary from statewide data which include both county and regional investigations

\$514,195

EXPENDITURES CHILD ABUSE

PROTECTIVE SERVICES ASSESSMENTS

INVESTIGATIONS AND GENERAL



2016

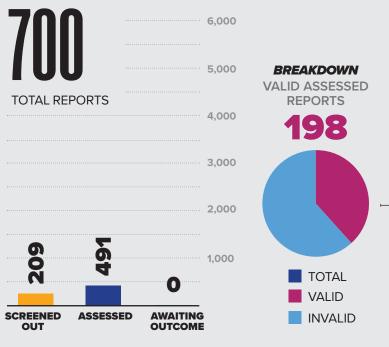
2017





2017 FATALITIES 0/40 > † o † o **2017 NEAR FATALITIES** 0/88 > † 0 † 0





751 TOTAL

299 VALID

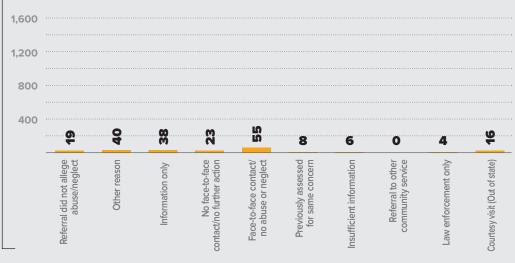
CHILDREN ASSESSED PER 1,000 CHILDREN

83.3 TOTAL

33.2 VALID

BREAKDOWN

REPORTS SCREENED OUT BY REASON



VALID GPS ALLEGATIONS BY TYPE

	I	
Parent substance abuse		105
Conduct by parent that places child at risk		27
Experiencing homelessness/ inadequate shelter		29
Child behavior problems/ behavioral health concerns		56
Truancy/educational neglect		18
Parental behavioral health concerns/ Inability to cope		47
Domestic violence		12
Lack of supervision		13
Inadequate basic needs		18
Inappropriate discipline		11
Inadequate caregivers		22
Other		7
Inadequate health care		6
Parent/child conflict		11
Child under 1 year old who has withdrawal symptoms/born affected by drug exposure		3
Child acting out sexually		16
Abandonment/lack of caretaker		3
Child substance abuse		4
Exposure to hazards		0
Sexual abuse (Unknown if CPSL perpetrator)		0
Injury caused by other person		1
Adoption disruption/dissolution		0
Isolation		0
Not reported		0
Placed for care/ Adoption in violation of law		0
Child under 1 year old who is identified as having fetal alcohol spectrum disorder		0

2017 REPORTS OF

TOTAL REPORTS

SUBSTANTIATED

investigated and substantiated by the

vary from statewide data which include

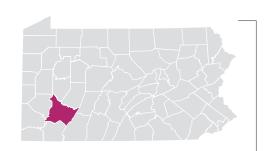
both county and regional investigations.

REPORTS

CHILD ABUSE

WESTMORELAND COUNTY

URBAN / POPULATION • 359.377 / POPULATION UNDER 18 • 67.889



CHILD ABUSE REPORTS

17.3

PER 1,000 CHILDREN

1.6



SUBSTANTIATED REPORTS



114 (61.0%)

28 (15.0%)

23 (12.3%)

Reasonable likelihood of bodily injury

10 (5.3%)

Serious physical neglect

8 (4.3%)

Engaging in per se acts

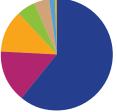
3 (1.6%)

sexual abuse/exploitation

1 (0.5%)

0 (0.0%)

Munchausen Syndrome By Proxy/medical abuse



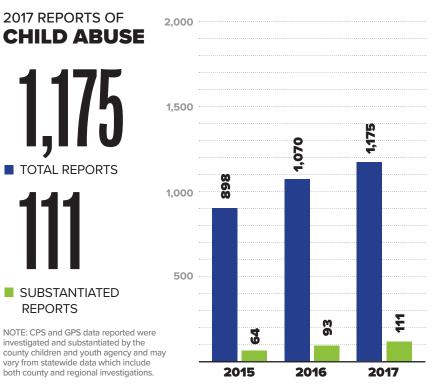
187 TOTAL ALLEGATIONS

Sexual abuse

Physical abuse/bodily injury

Likelihood of

Serious mental injury







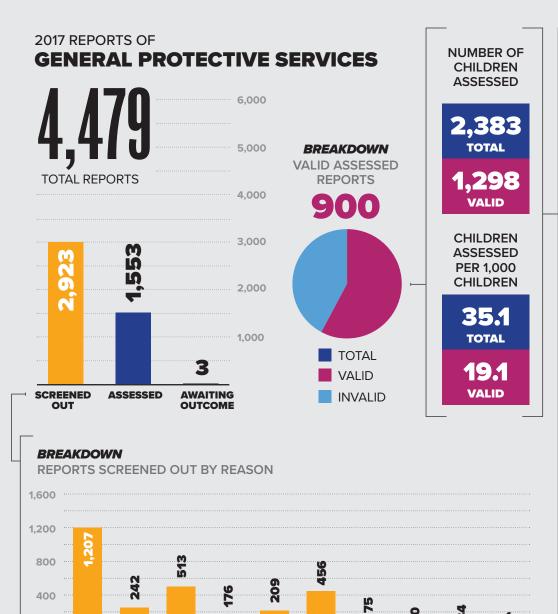
SUBSTANTIATED TOTAL











No face-to-face contact/no further action

Information only

Referral did not allege abuse/neglect

Other I

Face-to-face contact/ no abuse or neglect

Previously assessed for same concern

Insufficient information

34

enforcement

1

state)

of

(Ont

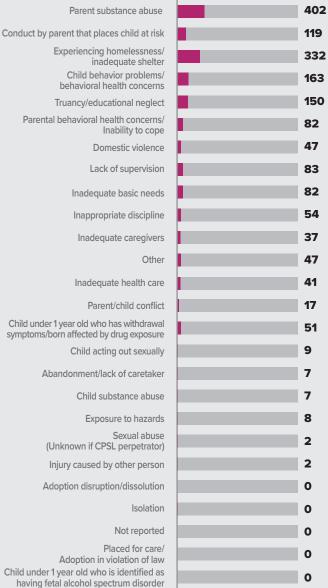
Courtesy visit

5

to other

Referral to community s

VALID GPS ALLEGATIONS BY TYPE Parent substance abuse

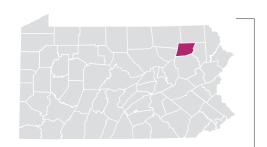




WYOMING COUNTY

2.000

RURAL / POPULATION • 27.975 / POPULATION UNDER 18 • 5.700



CHILD ABUSE REPORTS

15.6

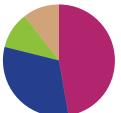
SUBSTANTIATED TOTAL

CASES OF REPEAT ABUSE

SUBSTANTIATED REPORTS

PER 1,000 CHILDREN







9 (47.4%)

Physical abuse/bodily injury

6 (31.6%)

Sexual abuse

2 (10.5%)

Serious physical neglect

Reasonable likelihood

O (0.0%)

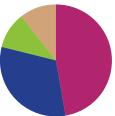
Likelihood of

0 (0.0%)

Serious mental injury

O (0.0%)

Munchausen Syndrome By Proxy/medical abuse



2 (10.5%)

Engaging in per se acts

(0.0%)

of bodily injury

sexual abuse/exploitation



TOTAL REPORTS

SUBSTANTIATED **RFPORTS**

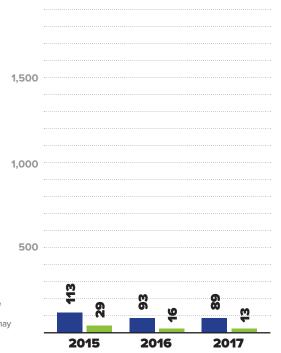
NOTE: CPS and GPS data reported were investigated and substantiated by the county children and youth agency and may vary from statewide data which include both county and regional investigations

\$508,322

EXPENDITURES CHILD ABUSE

PROTECTIVE SERVICES ASSESSMENTS


INVESTIGATIONS AND GENERAL



2016

2017





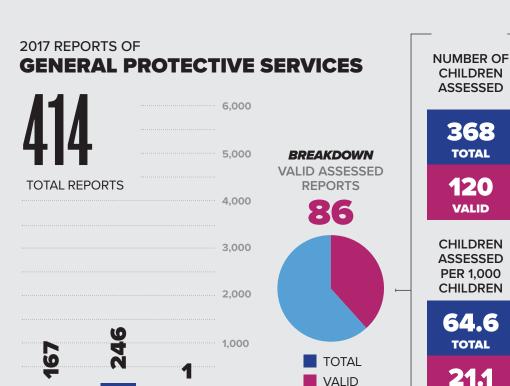
- 5

0

SUSPECTED

SUBSTANTIATED

2017 FATALITIES 0/40 > † o † o **2017 NEAR FATALITIES** 1/88 > †1 †0





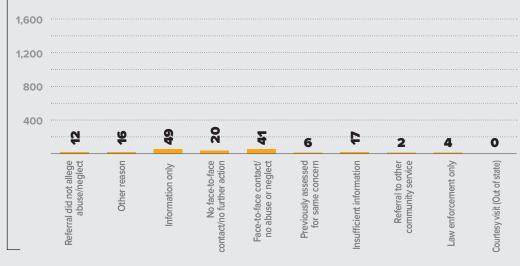
SCREENED

REPORTS SCREENED OUT BY REASON

AWAITING

OUTCOME

ASSESSED



INVALID

VALID GPS ALLEGATIONS BY TYPE

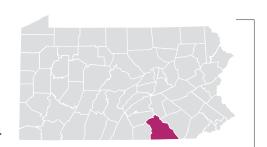
177TOTAL ALLEGATIONS

Parent substance abuse	45
Conduct by parent that places child at risk	19
Experiencing homelessness/ inadequate shelter	5
Child behavior problems/ behavioral health concerns	13
Truancy/educational neglect	20
Parental behavioral health concerns/ Inability to cope	19
Domestic violence	1
Lack of supervision	5
Inadequate basic needs	7
Inappropriate discipline	8
Inadequate caregivers	5
Other	4
Inadequate health care	12
Parent/child conflict	1
Child under 1 year old who has withdrawal symptoms/born affected by drug exposure	3
Child acting out sexually	0
Abandonment/lack of caretaker	2
Child substance abuse	8
Exposure to hazards	0
Sexual abuse (Unknown if CPSL perpetrator)	0
Injury caused by other person	0
Adoption disruption/dissolution	0
Isolation	0
Not reported	0
Placed for care/ Adoption in violation of law	0
Child under 1 year old who is identified as having fetal alcohol spectrum disorder	0

VALID



URBAN / POPULATION • 440.604 / POPULATION UNDER 18 • 99.034



CHILD ABUSE REPORTS

SUBSTANTIATED TOTAL

CASES OF REPEAT ABUSE

SUBSTANTIATED REPORTS

SUSPECTED

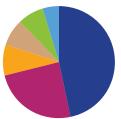
SUBSTANTIATED

16

22.2

PER 1,000 CHILDREN







119 (46.7%)

63 (247%)

Physical abuse/bodily injury

22 (8 6%)

of bodily injury

20 (7.8%)

Engaging in per se acts

19 (7.5%)

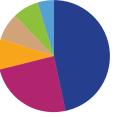
Serious physical neglect

sexual abuse/exploitation

Serious mental injury

0 (0.0%)

Munchausen Syndrome By Proxy/medical abuse



Sexual abuse

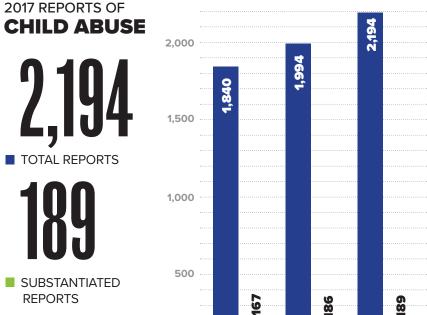
Reasonable likelihood

12 (4.7%)

Likelihood of

0 (0.0%)

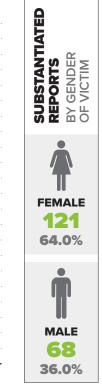
YORK COUNTY




2015

2016

2017





2017 FATALITIES 1/40 → † 0 † 1 **2017 NEAR FATALITIES** 2/88 **† 1 † 1**

NOTE: Expenditures include only state funding

NOTE: CPS and GPS data reported were investigated and substantiated by the

vary from statewide data which include

both county and regional investigations.

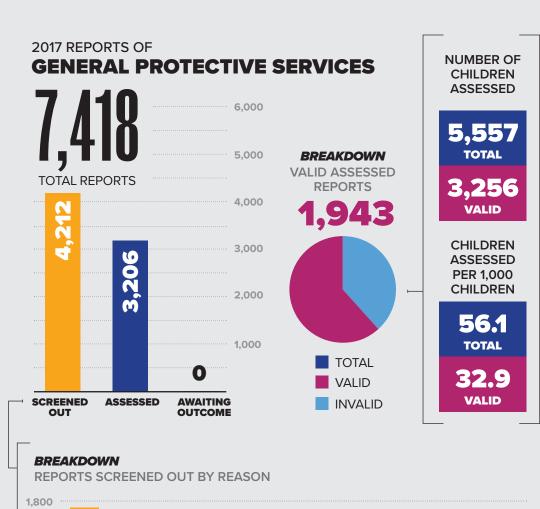
county children and youth agency and may

\$3,916,284

EXPENDITURES CHILD ABUSE

INVESTIGATIONS AND GENERAL

PROTECTIVE SERVICES ASSESSMENTS



726

Previously assessed for same concern

42

Insufficient information

129

enforcement

state)

of

(Ont

Courtesy visit

37

to other

Referral to community s

1,194

Other

222

Information only

35

No face-to-face contact/no further action

<u>m</u>

Face-to-face contact/ no abuse or neglect

1.600

1.200

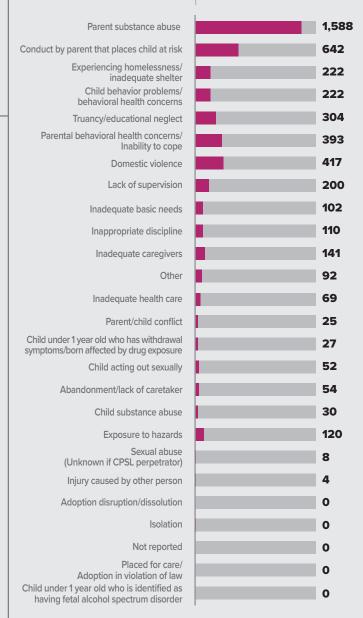
800

400

Referral did not allege abuse/neglect

VALID GPS ALLEGATIONS BY TYPE

4,822



TO REPORT SUSPECTED CHILD ABUSE, CALL CHILDLINE AT

1.800.932.0313 TDD // 1.866.872.1677

www.KeepKidsSafe.pa.gov

