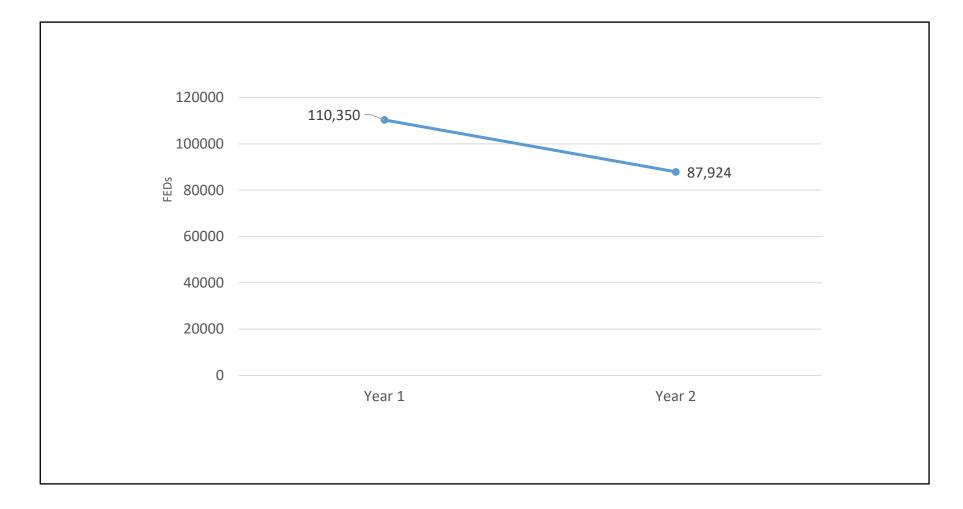


FED MEDICAL DIRECTOR REVIEWS

Tyrone Williams, Chief, Assessment Unit Office of Long-Term Living Department of Human Services

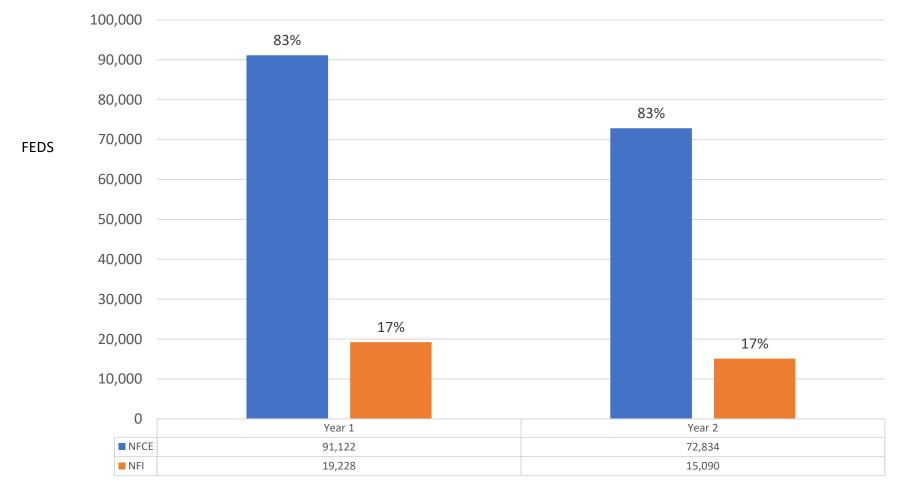


Completed FEDs MA LTSS Year 1 (4/1/19-3/31/20) vs. Year 2 (4/1/20-3/31/21)





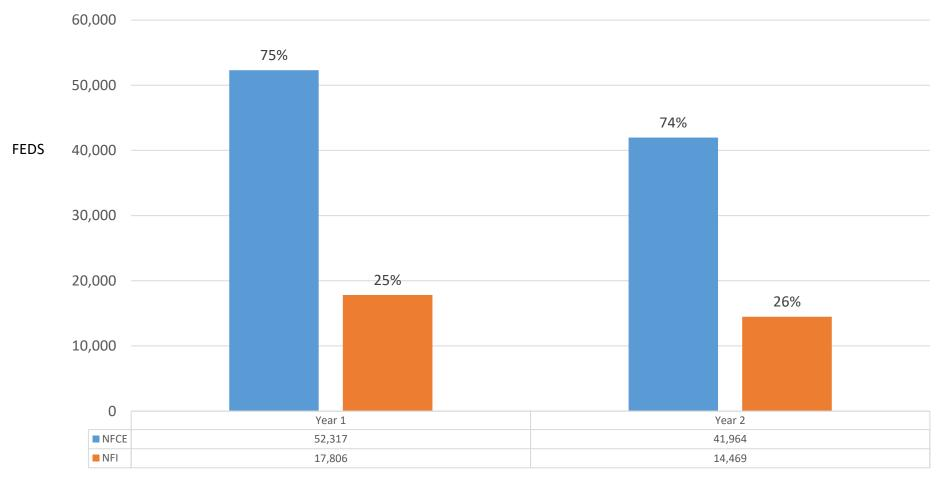
FED Outcomes MA LTSS Year 1 vs. Year 2



■ NFCE ■ NFI



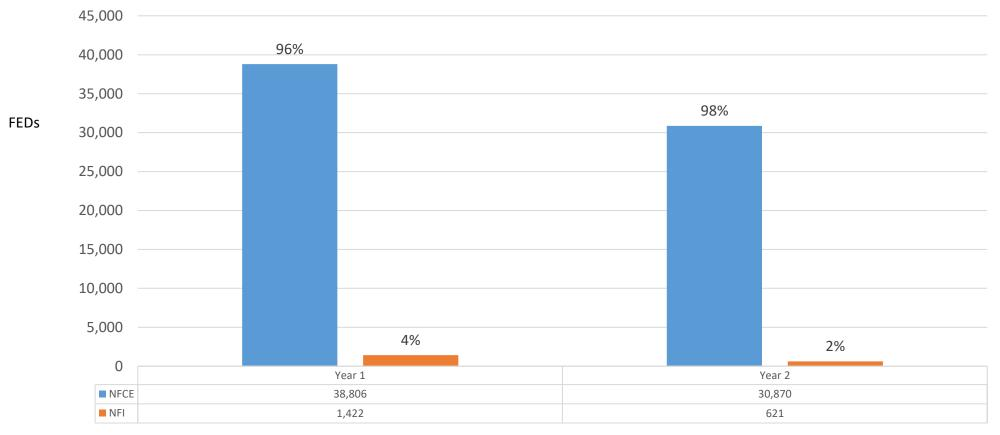
HCBS FED Outcomes Year 1 vs. Year 2



NFCE NFI



Nursing Facility FED Outcomes Year 1 vs. Year 2



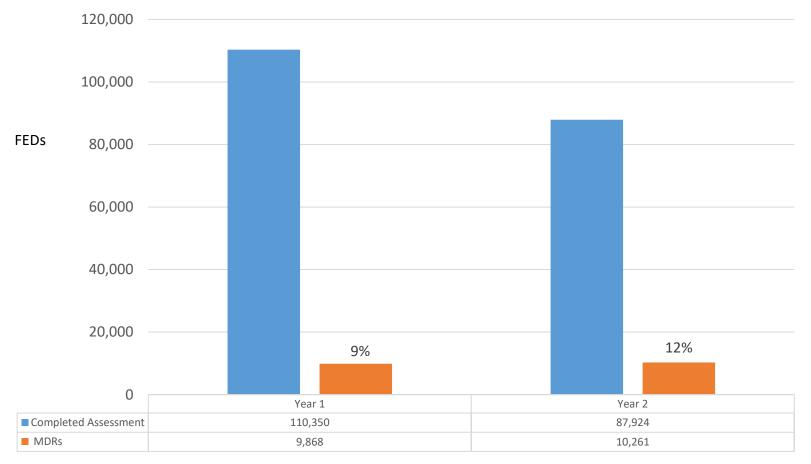
NFCE NFI



OLTL Medical Reviews



Medical Reviews MA-Funded LTSS



Completed Assessment MDRs



Medical Reviews MA-Funded LTSS

April 2019-March 2020

April 2020-March 2021

FED R	esult	Initial FED Result	Assessor Agreed	Assessor Disagreed*	MDR Agreed	MDR Disagreed	FED Result	Initial FED Result	Assessor Agreed	Assessor Disagreed*	MDR Agreed	MDR Disagreed
NFO	CE	3608	3546 (98%)	62 (2%)	3328 (92%)	280 (8%)	NFCE	4321	4290 (99%)	31 (1%)	4088 (95%)	233 (5%)
NF	-1	6260	5594 (89%)	666 (11%)	5416 (87%)	844 (13%)	NFI	5940	5642 (95%)	298 (5%)	5602 ((94%)	338 (6%)

Over a two-year period:

- 20,129 medical reviews were conducted (10%).
- 91% conducted for HCBS services.
- 9% conducted for Nursing Facilities.
- NFIs drove 61% of the Medical Director Reviews.
- 6% of NFCE outcomes were overturned by medical review.
- 10% of NFI outcomes were overturned by medical review.



HBCS Medical Reviews

April 2019-March 2020

April 2020-March 2021

FED Result	Initial FED Result	Assessor Agreed	Assessor Disagreed*	MDR Agreed	MDR Disagreed	FED Result	Initial FED Result	Assessor Agreed	Assessor Disagreed*	MDR Agreed	MDR Disagreed
NFCE	3393	3355 (98%)	38 (2%)	3137 (92%)	256 (8%)	NFCE	4159	4137 (99%)	22 (1%)	3942 (95%)	217 (5%)
NFI	5245	4879 (93%)	366 (7%)	4685 (89%)	560 (11%)	NFI	5480	5276 (96%)	204 (4%)	5221 (95%)	259 (5%)

Over a two-year period:

- 6% of NFCE outcomes were overturned by medical review.
- 8% of NFI outcomes were overturned by medical review.



Nursing Facility Medical Reviews

April 2019-March 2020

April 2020-March 2021

FED Result	Initial FED Result	Assessor Agreed	Assessor Disagreed*	MDR Agreed	MDR Disagreed	FED Result	Initial FED Result	Assessor Agreed	Assessor Disagreed*	MDR Agreed	MDR Disagreed
NFCE	215	191 (89%)	24 (11%)	191 (89%)	24 (11%)	NFCE	162	153 (94%)	9 (6%)	146 (90%)	16 (10%)
NFI	1015	715 (70%)	300 (30%)	731 (72%)	284 (28%)	NFI	460	366 (80%)	94 (20%)	381 (83%)	79 (17%)

Over a two-year period:

- 11% of NFCE outcomes were overturned by medical review.
- 25% of NFI outcomes were overturned by medical review.

