OLTL Updates LTSS Subcommittee Meeting February 9, 2021

Jamie Buchenauer Deputy Secretary Office of Long-Term Living



Agenda

- COVID-19 Updates
- Enrollment Updates
- Monitoring Report Updates
 - Person-Centered Service Plan (PCSP) Changes





- 1915(c) Waiver Appendix K Transition Plan
 - OLTL issued updated guidance documents outlining changes to Appendix K for the CHC 1915(c) Waiver on January 5, 2021.
 - The most significant revision to the Appendix K guidance is the flexibility for the remote provision of Adult Daily Living Services.
 - OLTL is in the process of applying for an extension to the Appendix K provisions based on recent federal guidance.



Vaccine Strategy

- Direct Care Workers
 - Direct Care Workers serving Home and Community-Based Services
 Participants are eligible to receive a vaccine under Phase 1A.
 - Any individuals providing services through the participant-directed model can obtain a letter to verify employment from PPL, if needed.
- Unpaid Family Caregivers
 - Eligible under Phase 1A. The Department developed a letter available on the COVID-19 website for unpaid caregivers if asked for verification.



Vaccine Strategy

- Participants
 - Many Participants served in OLTL home and community-based waivers are now eligible to receive the vaccine under Phase 1A.
 - OLTL has developed guidance for CHC-MCOs to assist participants in scheduling and/or receiving the vaccine.



- Regional Response Health Collaborative Program (RRHC)
 Program Transition
 - Federal funding for the RRHC program ended on December 30, 2020.
 - The Wolf Administration has prioritized the allocation of limited funds to continue providing facilities with support during COVID-19 facility outbreaks.
 - This state-funded effort will leverage the expertise of the health systems through the Regional Congregate Care Assistance Teams (RCAT), a new, more limited, version of the RRHC.
 - Starting December 31, 2020 through February 28, 2021, RCAT will provide
 COVID-19 outbreak support to facilities.



- Regional Response Health Collaborative Program (RRHC)
 Program Transition (continued)
 - Continued support that will be offered to the RCAT-eligible facilities are:
 - Call Centers currently utilized under the RRHC program will remain available.
 - PPE will be provided with existing and new vendors.
 - Staffing assistance will continue to be provided by existing and new contracted agencies, as well as the PA National Guard, but will be more limited.
 - Testing assistance is available as resources permit through the Pennsylvania
 Department of Health's vendors. Facilities experiencing a current outbreak or support
 from a RRHC or DOH vendor will be enrolled in testing support first, and then the
 program will expand based on availability of resources.
 - Tomorrow's Healthcare portal will still be accessible; webinars will be scheduled as needed.



Enrollment Updates



Average Number of Days in Enrollment Status

Status	7/31/20	8/26/20	9/22/20	10/30/2020	11/30/2020	12/30/2020	1/28/2021	Description
Status	7/31/20	0/20/20	3/22/20	10/30/2020	11/30/2020	12/30/2020		·
								Referral Received, outreaching to
READY_ASSESSMENT	11	. 12	12	13	18	10	8	Applicant/Representative to schedule Visit
SCHEDULED	3	4	5	4	8	5	4	In Home Visit has been scheduled
ASSESSMENT_INPROC								
ESS	1	. 1	1	1	4	1	1	In Home Visit completed and under review
MA_PA_600_REVIEW	4	4	5	5	10	7	5	PA 600: Received to be entered in COMPASS
PC & FED Pending	4	. 5	6	4	. 9	5	4	PC and FED Requested
PC Pending/FED								
Received	32	33	35	36	37	34	36	PC Pending/FED Received
PC Received/FED								
Pending	8	6	7	5	11	7	5	PC Received/FED Pending
APP_REVIEW	2	2	2	1	5	1	1	Medical Director Review Pending
OLTL_READY	39	48	42	33	27	14	12	Eligibility under review by OLTL
								Functionally eligible, pending nursing facility
READY_TRANSITION	77	76	61	59	65	65		discharge
APPROVED	16	18	17	16	21	17	15	Functionally Eligible, 1768 sent to CAO
1768 DENIAL	3	3	9	3	8	2		Functionally ineligible, notice pending
_								Financial Approval Received, enrollment in
FINANCIAL APPROVAL	8	5	3	2	6	7		Process of being finalized
_								Pending acceptance by OBRA or Act 150
MMS_READY	21	23	10	12	28	6		Service Coordinator
_								Financial Denial Received, application in
FINANCIAL_DENIAL	0	1	0	3	4	1		process of completion



Current IEB Report – All Waivers

	2018QTR2	2018QTR3	2018QTR4	2019QTR1	2019QTR2	2019QTR3	2019QTR4	2020QTR1	2020QTR2	2020QRT3	2020 QRT4
Grand Total	25464	25505	24283	25320	26335	24752	34711	33402	25890	26398	26213
Complete	15842	15795	14703	15607	16277	17347	15617	21513	17820	16180	18098
Complete in 90 Days	12252	12833	12186	12068	14343	13188	13027	18963	15441	14918	17428
Complete > 90 Days With Excuse	351	350	400	344	435	484	483	1126	536	648	408
Compliance Percentage	80%	83%	86%	80%	91%	79%	87%	93%	90%	96%	99%
Average Days To Complete	59	56	52	60	52	56	56	52	57	45	41

- 1. All unduplicated applications in process this quarter
- 2. Total unduplicated applications completed this quarter
- 3. Total unduplicated applications completed during the quarter in 90 days
- 4. Total unduplicated applications completed during the quarter and over 90 days, but with excuse of a delayed enrollment
- 5. Using the above fields = (row 3 + row 4)/ row 2
- 6. Average to complete excluding excused applications

Note: Reapplications removed



Current IEB Report

Over 60	2018QTR2	2018QTR3	2018QTR4	2019QTR1	2019QTR2	2019QTR3	2019QTR4	2020QTR1	2020QTR2	2020QRT3	2020 QRT4
Grand Total	14948	15072	14140	14937	15771	15134	23082	20441	16309	16848	16775
Complete	9303	9442	8586	9323	9885	10827	10267	12967	11172	10282	11658
Complete in 90 Days	7246	7604	7063	7312	8804	8447	8605	11421	9700	9500	11233
Complete > 90 Days With Excuse	234	231	275	221	272	322	336	684	327	392	267
Compliance Percentage	80%	83%	85%	81%	92%	75%	81%	93%	90%	96%	99%
Average Days To Complete	57	56	52	58	50	54	55	52	56	45	40

Under 60	2018QTR2	2018QTR3	2018QTR4	2019QTR1	2019QTR2	2019QTR3	2019QTR4	2020QTR1	2020QTR2	2020QRT3	2020 QRT4
Grand Total	10516	10433	10143	10383	10565	9597	11628	12101	9580	9335	9438
Complete	6539	6353	6114	6279	6392	6499	5350	7951	6648	5898	6439
Complete in 90 Days	5006	5229	4948	4751	5539	4720	4422	7006	5741	5418	6195
Complete > 90 Days With Excuse	117	119	130	123	163	162	147	418	209	256	141
Compliance Percentage	83%	78%	84%	84%	89%	75%	85%	93%	90%	96%	98%
Average Days To Complete	62	55	70	63	55	60	59	53	57	47	41

- 1. All unduplicated applications in process this quarter
- 2. Total unduplicated applications completed this quarter
- 3. Total unduplicated applications completed during the quarter in 90 days
- 4. Total unduplicated applications completed during the quarter and over 90 days, but with excuse of a delayed enrollment
- 5. Using the above fields = (row 3 + row 4)/ row 2
- 6. Average to complete excluding excused applications

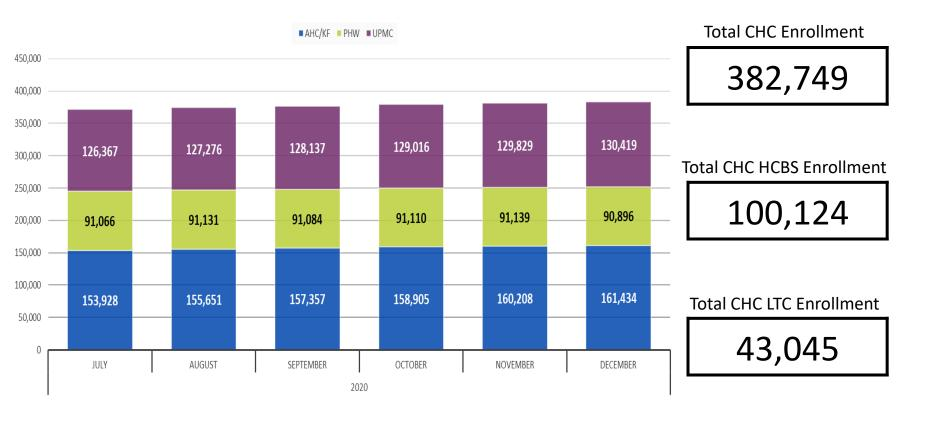
Note: Reapplications removed



CHC Monthly Enrollment – December 2020

CHC Statewide Enrollments Trends by MCO

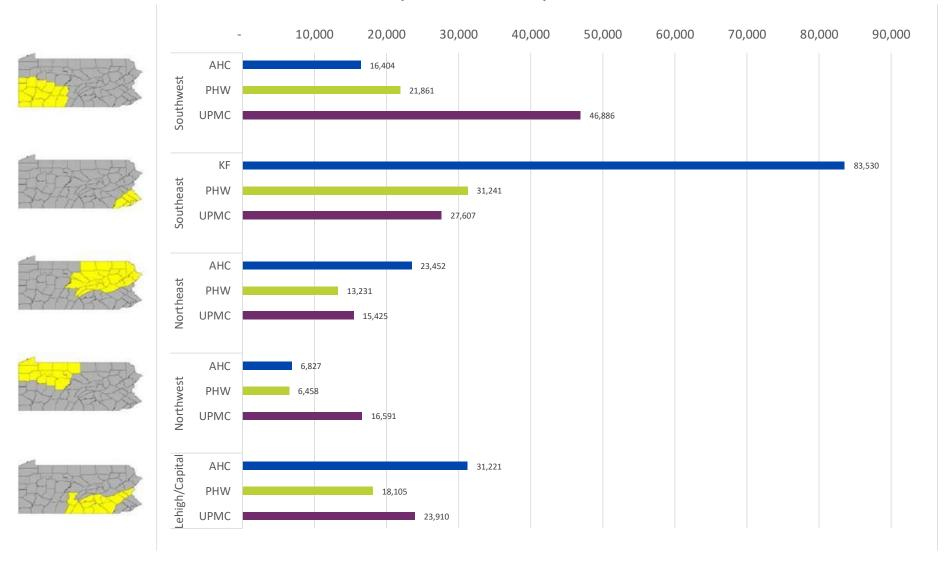
Data Period: Dec 2020





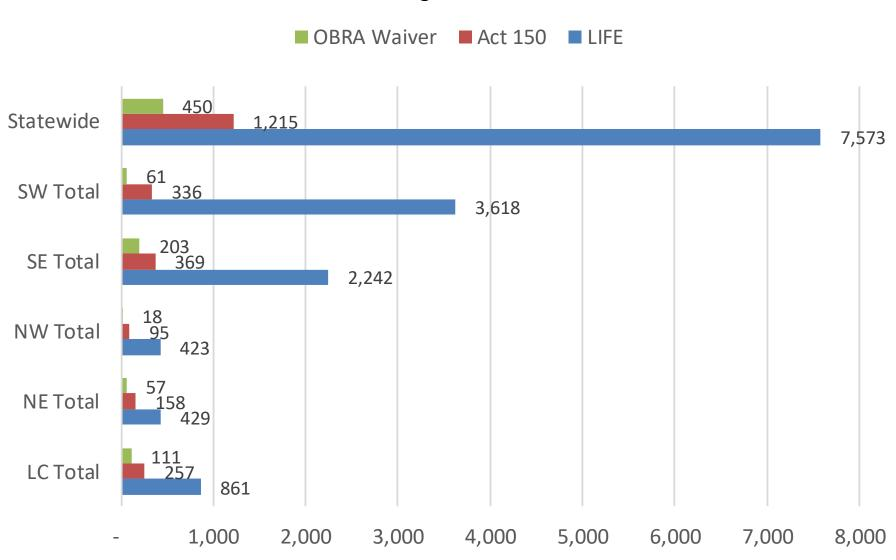
CHC Monthly Enrollment By Zone – December 2020

CHC Monthly Enrollment by Zone and MCO



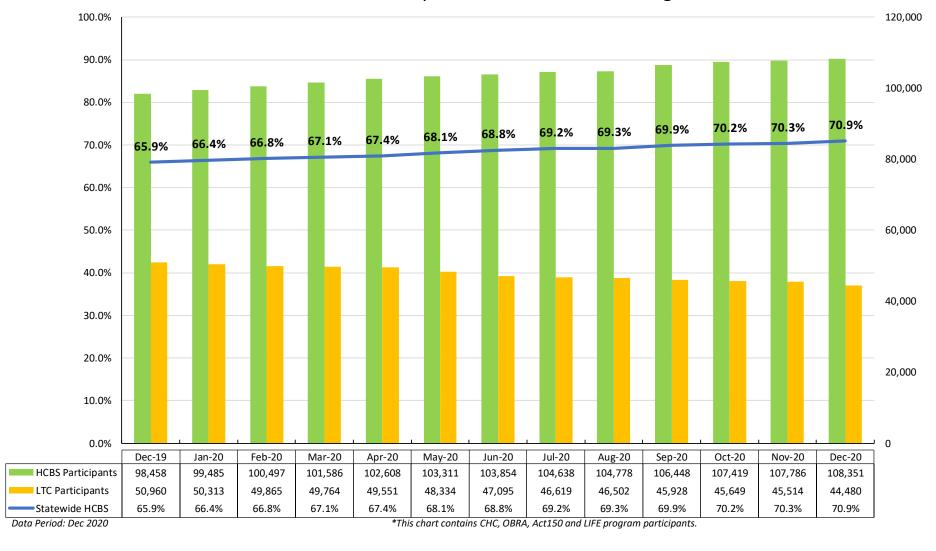
OLTL Program Enrollment – December 2020

OLTL Program Enrollment



OLTL Enrollment Data - December 2020

Statewide LTSS Population and HCBS Percentage



Monitoring Report Update:

Person-Centered Service Plan (PCSP) Changes



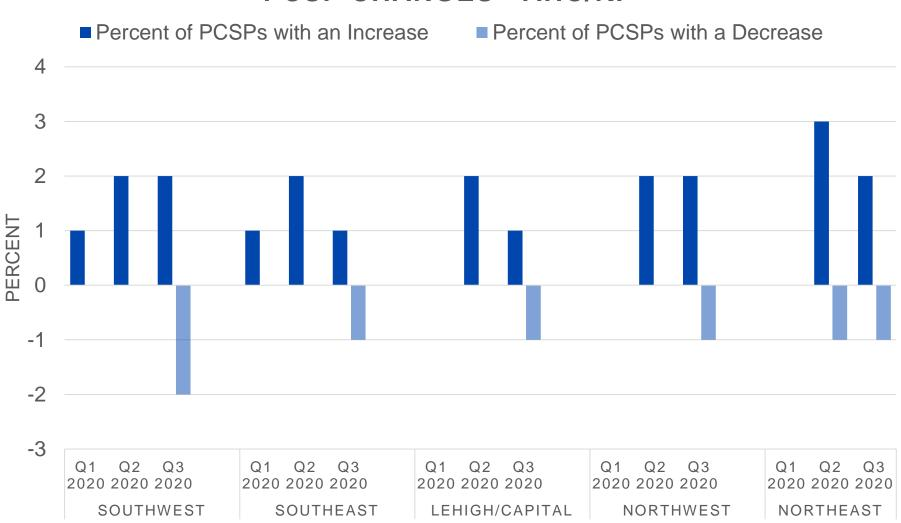
Amerihealth Ca	Amerihealth Caritas/Keystone First (AHC/KF) – Number of active PCSPs								
Zone	Q1 2020	Q3 2020							
Southwest	5,418	5,817	5,973						
Southeast	101,371	106,247	109,566						
Lehigh/Capital	14,133	15,415	16,948						
Northwest	3,413	3,651	3,754						
Northeast	9,274	10,217	11,106						

AHC/KF - Number of PCSPs with an increase or decrease								
7000	Q1 2	2020	Q2 2	020	Q3 2	2020		
Zone	Increase	Decrease	Increase	Decrease	Increase	Decrease		
Southwest	42	16	97	**	120	94		
Southeast	825	133	1950	132	1289	578		
Lehigh/Capital	26	12	291	27	171	97		
Northwest	**	**	78	**	59	33		
Northeast	28	**	332	66	270	107		

^{**}denotes counts less than 10



PCSP CHANGES - AHC/KF



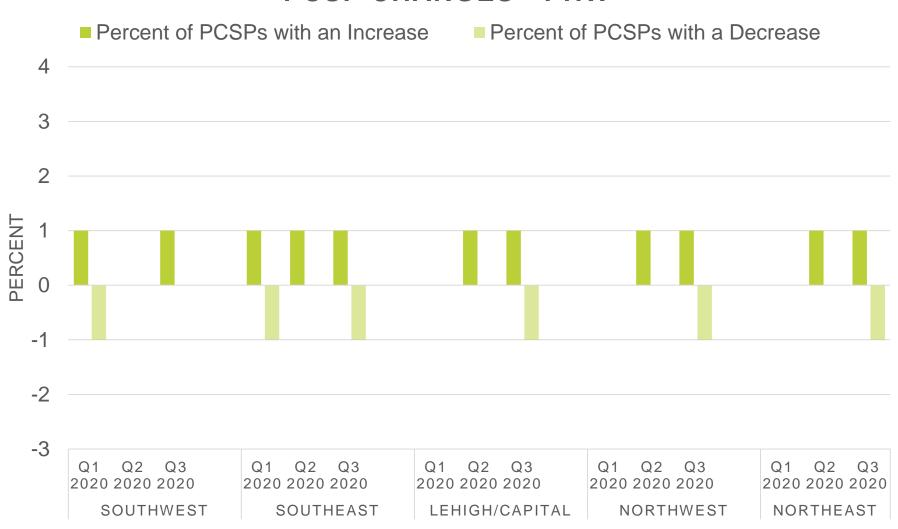
PA Health & Wellness (PHW) - Number of active PCSPs									
Zone	ne Q1 2020 Q2 2020 Q3 2020								
Southwest	10,621	10,779	10,418						
Southeast	37,585	37,694	36,750						
Lehigh/Capital	9,087	9,380	8,648						
Northwest	4,321	4,401	4,261						
Northeast	5,549	5,530	5,020						

PHW - Number of PCSPs with an increase or decrease							
Zone	Q1 2	2020	Q2 2	020	Q3 2	2020	
Zone	Increase	Decrease	Increase	Decrease	Increase	Decrease	
Southwest	127	129	51	14	70	47	
Southeast	287	265	237	22	233	241	
Lehigh/Capital	30	0	62	**	108	90	
Northwest	11	**	25	0	42	29	
Northeast	26	**	36	**	55	37	

^{**}denotes counts less than 10



PCSP CHANGES - PHW



²¹

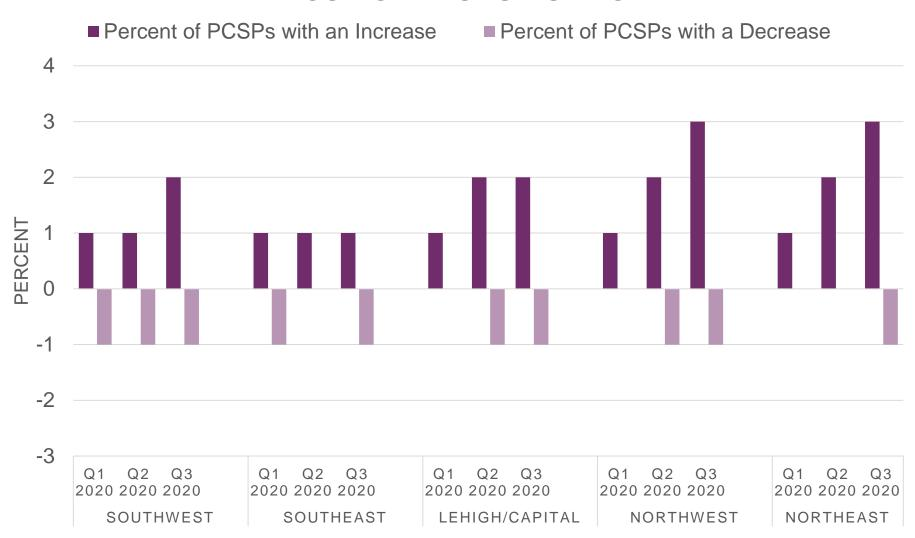
UPMC – Number of active PCSPs									
Zone	Q1 2020 Q2 2020 Q3 2020								
Southwest	25,791	26,982	28,193						
Southeast	22,579	23,248	23,631						
Lehigh/Capital	8,348	9,035	9,762						
Northwest	6,927	7,122	7,966						
Northeast	3,804	3,889	4,149						

UPMC - Number of PCSPs with an increase or decrease								
7000	Q1 2	2020	Q2 2	020	Q3 2	2020		
Zone	Increase	Decrease	Increase	Decrease	Increase	Decrease		
Southwest	366	299	351	144	423	247		
Southeast	280	200	173	80	330	166		
Lehigh/Capital	74	16	148	52	236	121		
Northwest	58	**	140	67	202	106		
Northeast	46	**	61	19	141	58		

^{**}denotes counts less than 10



PCSP CHANGES - UPMC



²³

^{*}Report captures whole percentages. Increases or decreases amounting to less than 1% will show as 0.

Questions?



