

Prescribed Services in an IEP vs Documented Services in EasyTrac

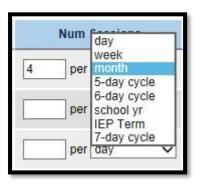
1. To identify the prescribed frequency and duration of a student's services, select Related Services from the student sub menu in the students' EasyTrac profile.



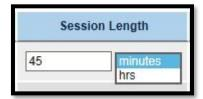
Identify the Number of Sessions and Session Length for each applicable service and Update the Database.



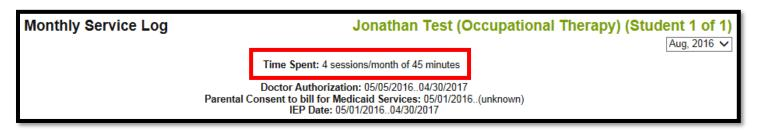
Number of Sessions Dropdown:



Session Length:



 Once entered, providers will then be able to see the identified Number of Sessions and Session Length under "Time Spent" on their applicable service log Logging Wizard.



Please Note: Providers are also able to see the applicable Doctor Authorization, Parental Consent, and IEP Dates for the service. If the Parental Consent is a One Time Consent, the end date field will not appear.



2. As service logs are entered, the provider will be able to see how many services have been provided/documented in EasyTrac and how many are prescribed/Time Spent in the IEP.

