

## **Monthly Data Report**

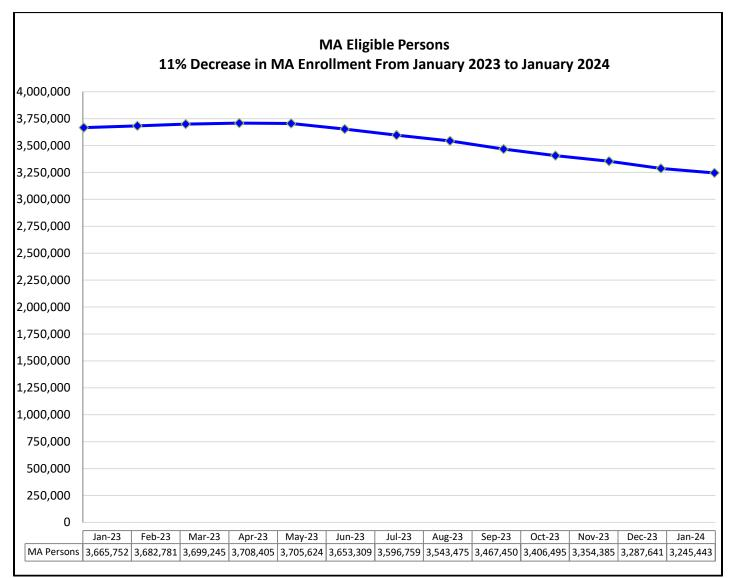
January 2024

Contact David Chu (<u>dchu@pa.gov</u>) for questions on report

# TABLE OF CONTENTS CTRL+Click on one of the major headings below will link you to that section.

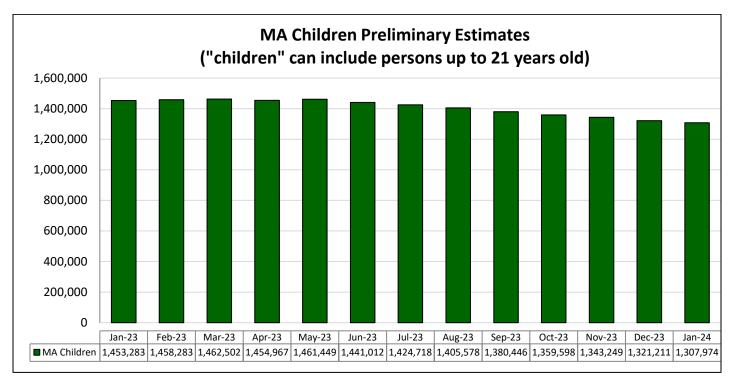
MA Eligible Persons	2
MA Eligible Persons	
State Hospital Admissions/Census	
-	
BENEFIT ASSISTANCE PROGRAMS FOR CHILDREN AND FAMILIES	
TANF Individuals	5
Number and Percent: Non-disabled TANF Adults Working	5
Number and Percent: Non-disabled TANF Adults Working/Training 20 or More Hours/Week	5
TANF Workforce Participation Rates	6
TANF Budgets Leaving for Employment	
Individuals on TANF by Length of Time	
SNAP Eligible Persons	
Non-disabled SNAP Adults Working	
SSI Adults and Children	
Child Support Measures	
CHILD WELFARE SERVICES	
Monthly YDC Admissions	
CHILD CARE AND EARLY LEARNING SERVICES	
Child Care Subsidies-Enrollment-Waiting List	12
Regulated Child Care Usage	12
Subsidized Child Care: Regulated vs. Unregulated Settings	
Children in STARS 3 or 4	14
ITF Waiver and EI: Enrollment	14
LONG TERM SUPPORTS FOR PERSONS WITH DISABILITIES AND OLDER PENNSYLV	ANIANS 15
Waiver Enrollments (OLTL):	
Act 150	
OBRA	
LIFE	
Community Health Choices	16
Wavier Enrollments (ODP):	. –
Consolidated and Adult Autism	
P/FDS and Community Living	
Community Living Waiver	
Intermediate Care Facilities: Enrollments	19
OTHER METRICS	

### **MEDICAL ASSISTANCE AND OTHER HEALTH CARE SERVICES**



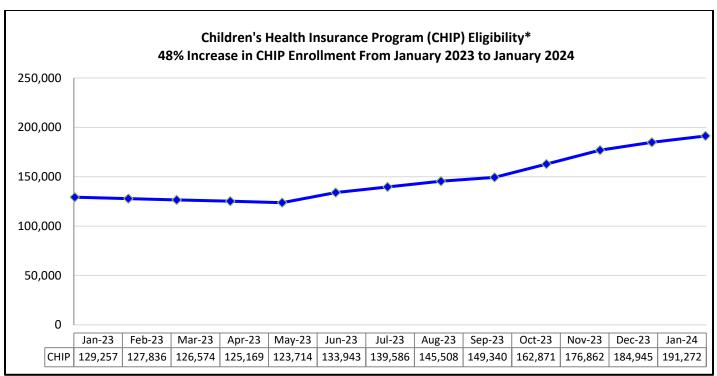
Data Source: DHS ListServ

NOTE: MA numbers now reflect data pulled on the second Tuesday of the month after the reported month. Previous months are not updated to show retroactive eligibility.



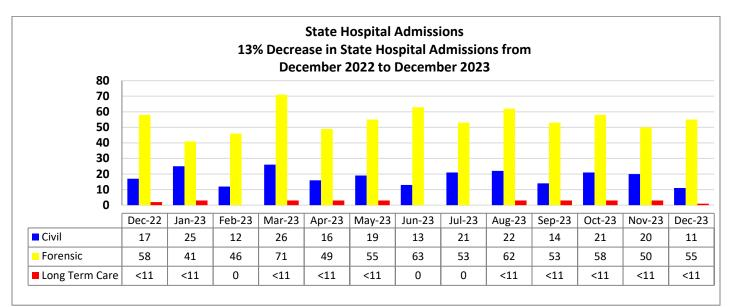
Data Source: DHS Data Enterprise Warehouse

Note: Children are those recipients under the age of 21. (EC (eligible child) is no longer used for determining MA children).



Data Source: DHS Data Enterprise Warehouse

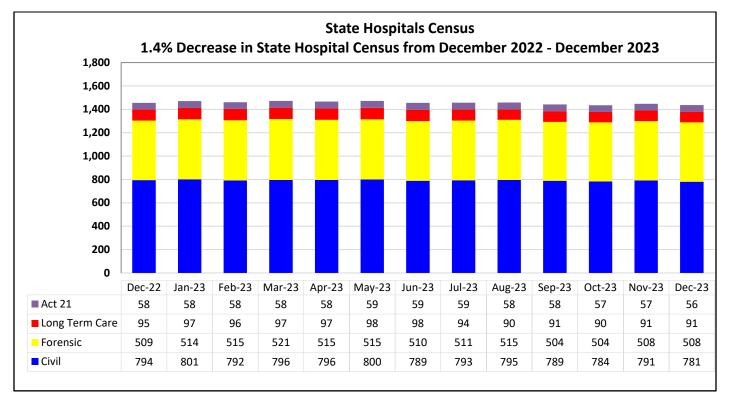
\*Individuals have been deemed eligible for CHIP. They are not enrolled until they have enrolled into a Managed Care Organization (MCO)



Data Source: Patient Census Information System

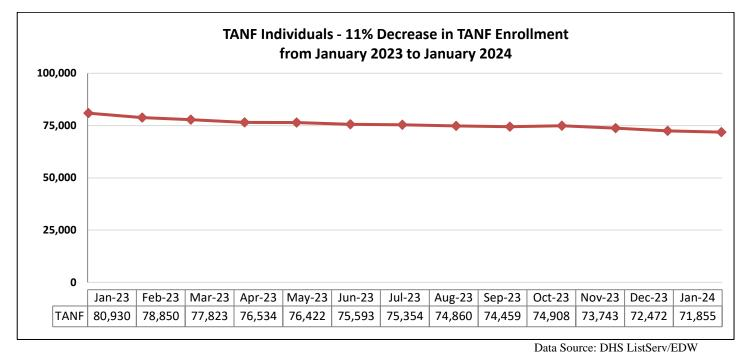
**Civil:** Unduplicated count of civil admissions of patients during the reporting month to: Clarks Summit State Hospital, Danville State Hospital, Norristown State Hospital, Torrance State Hospital, Warren State Hospital and Wernersville State Hospital. **Forensic:** Unduplicated count of forensic admissions of patients during the reporting month to: Norristown State Hospital and Torrance State Hospital forensic units.

Long Term Care: Unduplicated count of admissions of patients during the reporting period to: South Mountain Restoration Center.

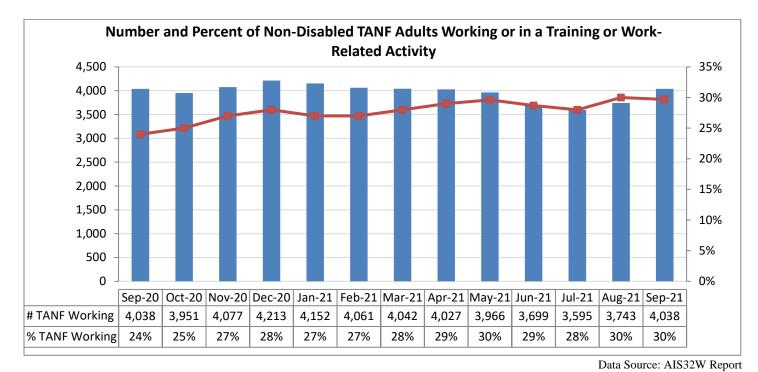


Data Source: Patient Census Information System



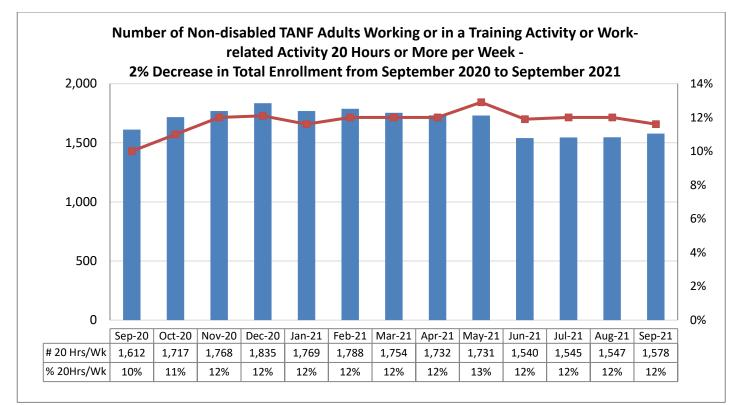


NOTE: TANF numbers now reflect data pulled on the second Tuesday of the month after the reported month.

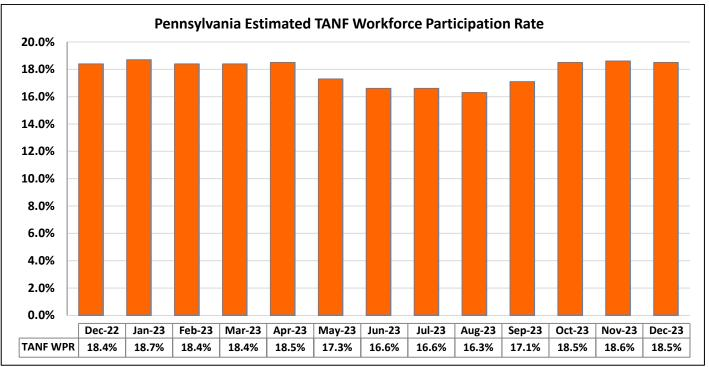


\*Data has been updated to count only those with open cases

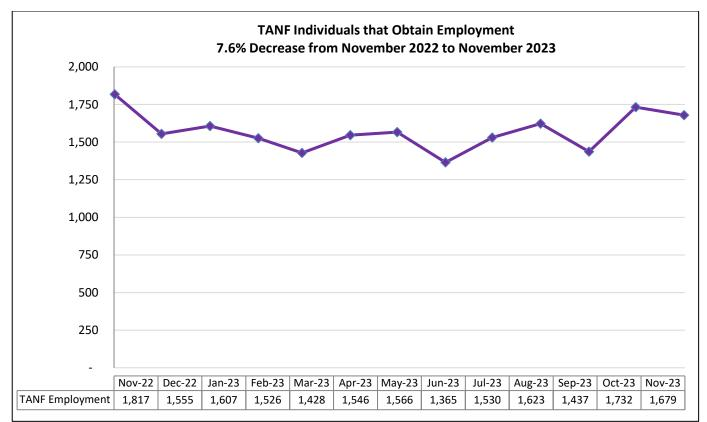
\*February 2020 data missing due to system update.



Data Source: AIS32W Report

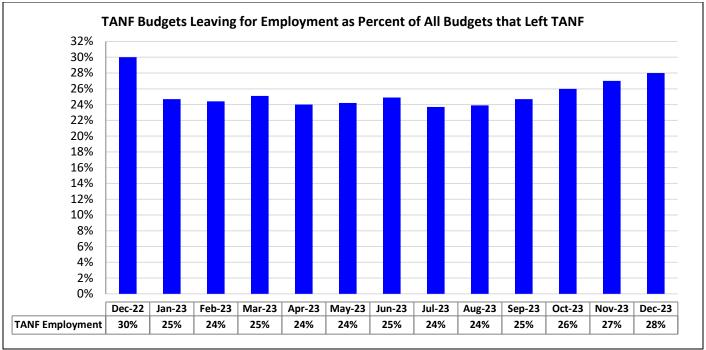


Data Source: TNF22 Report

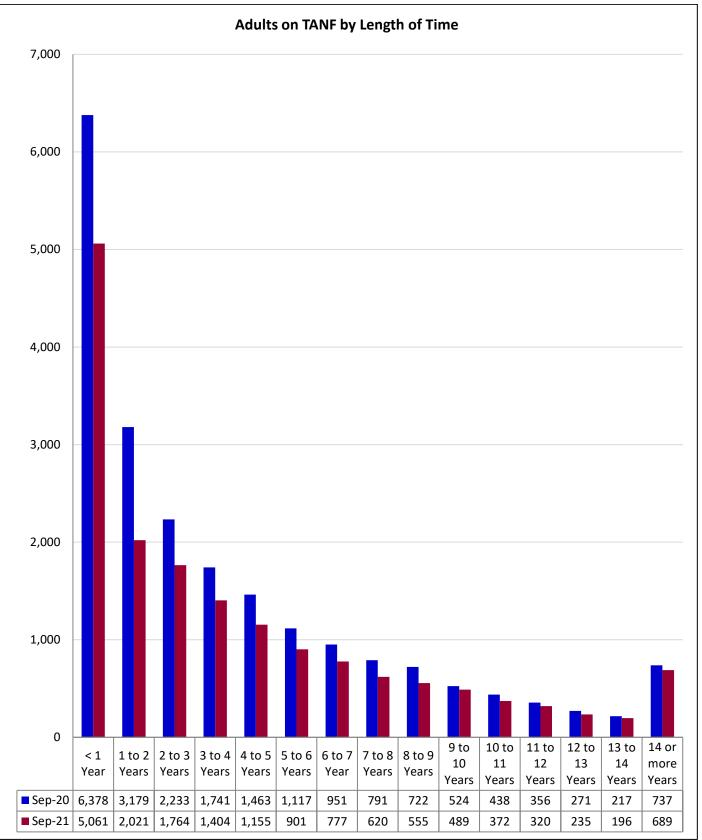


DHS Data Enterprise Warehouse

A budget is one or more related or unrelated individuals who occupy a common residence or would occupy a common residence if they were not homeless, and whose needs are considered together in determining eligibility for assistance are considered together in determining eligibility for assistance under one category of assistance.

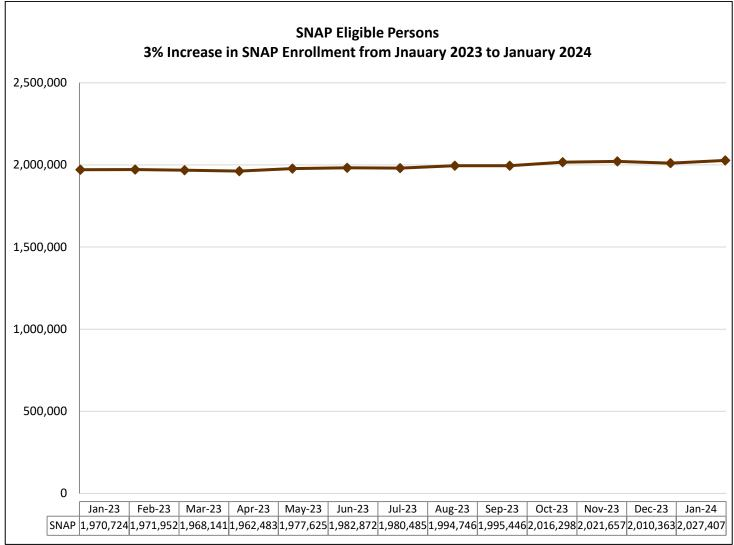


DHS Data Enterprise Warehouse



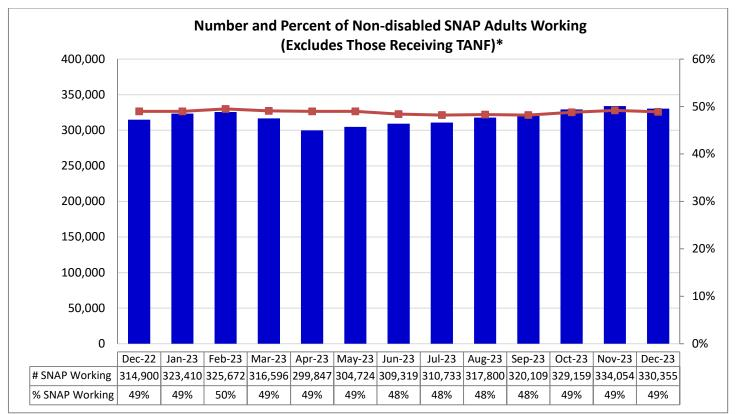
Data Source: AIS32W File

Note: Total time on TANF is cumulative, not subsequent (i.e., as a person moves on and off TANF, each time they are on will add to their total), and also includes time spent on TANF as a child.



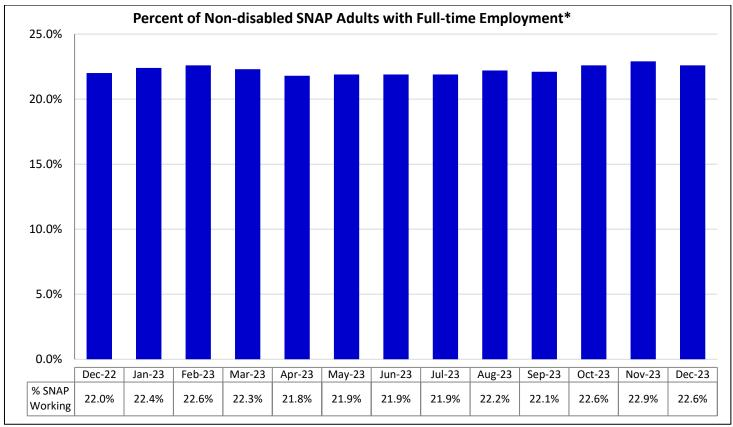
Data Source: DHS ListServ/EDW

NOTE: SNAP numbers now reflect data pulled on the second Tuesday of the month after the reported month.



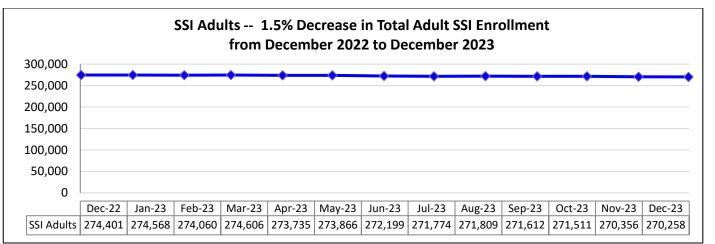
\*Beginning in Jan 2018, SNAP Adults working includes non-elderly only.

Data Source: DHS Enterprise Data Warehouse

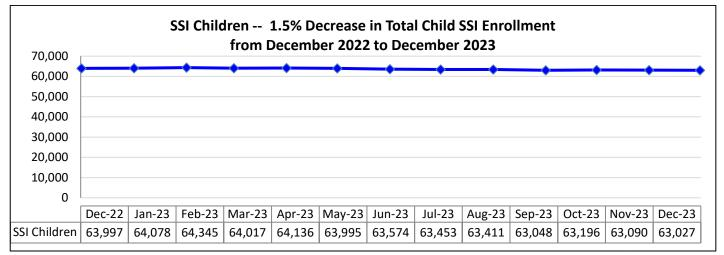


\*Full-time status according to CIS Employment Status Code

Data Source: DHS Enterprise Data Warehouse



Data Source: DHS Enterprise Data Warehouse



Data Source: DHS Enterprise Data Warehouse

#### **Child Support Measures**

Child Support	Federal		Pennsylvania Rate											
	Target	Dec 2022	Jan 2023	Feb 2023	Mar 2023	Apr 2023	May 2023	Jun 2023	Jul 2023	Aug 2023	Sept 2023	Oct 2023	Nov 2023	Dec 2023
Child Support - Cases with Paternity Establishments**	80%	97%	98%	99%	101%	102%	105%	106%	108%	109%	110%	95%	96%	97\%
Child Support - Current Supports Collected	80%	82%	82%	82%	82%	82%	82%	82%	82%	82%	82%	83%	83%	83%
Child Support - Percent of Cases Paying Arrears	80%	63%	68%	70%	76%	77%	80%	81%	82%	83%	83%	49%	57%	65%
Cases with Orders	80%	90%	90%	90%	90%	91%	92%	90%	91%	92%	92%	91%	91%	91%
Cost Effectiveness (FFY)	\$5.00	FFY 20	19-20: \$	\$4.49		020-21: .13	F	FY 2021 \$4.80			2022-23 \$4.31	3:	FFY 202 \$3.9	

\*Drop from September to October due to starting of new Federal Fiscal Year (compare with previous year) Data Source: OCSE Reports

## **CHILD WELFARE SERVICES**

Category: YDC/YFC's	Current	Average
Monthly Admissions	35 (January 2024)	<b>Rolling Year Average</b> 31 (Feb 2023 – Jan 2024)
Level of Improvement in Life Skills from Intake to Discharge for all YDC/YFC participants completing program	15% (January 2024)	<b>Rolling Year Average</b> 9% (Feb 2023 – Jan 2024)

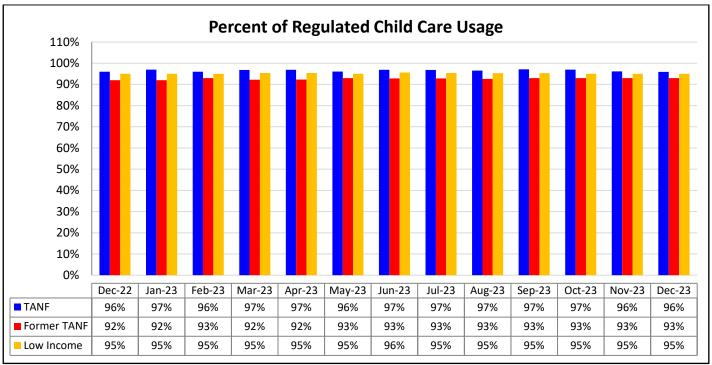
Data Source: Automatic Intake and Incident Reporting System (admissions); Ansell-Casey Life Skills Assessment (life skills)

## **CHILD CARE AND EARLY LEARNING SERVICES**

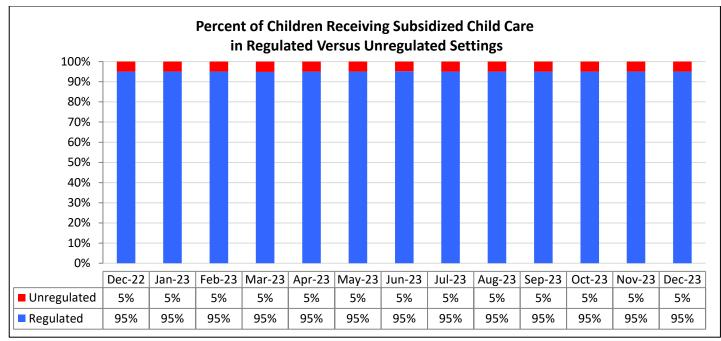
Child Care Subsidies	Number of Children Receiving* (Dec 2023)	Encumbrance (Dec 2023)	# on Waiting List (Dec 2023)
TANF	4,728	98.5%	0
Former TANF	13,783	49.7%	0
Low Income	73,222	91.0%	0

Data Sources: PELICAN CCW and PELICAN Child Care DW

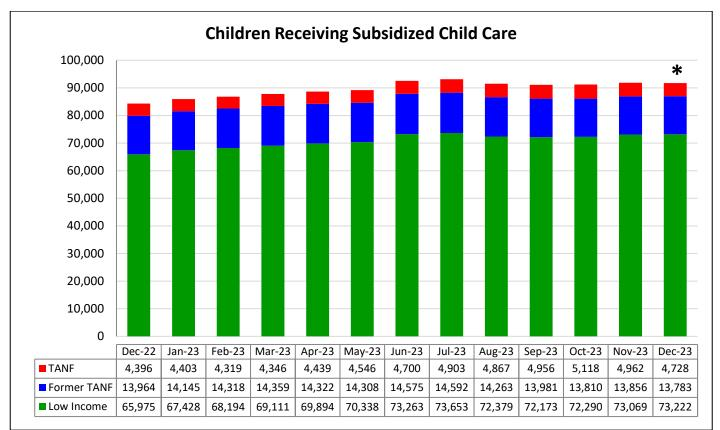
\*Preliminary Number – final number will be determined as additional data becomes available.



Data Source: PELICAN CCW



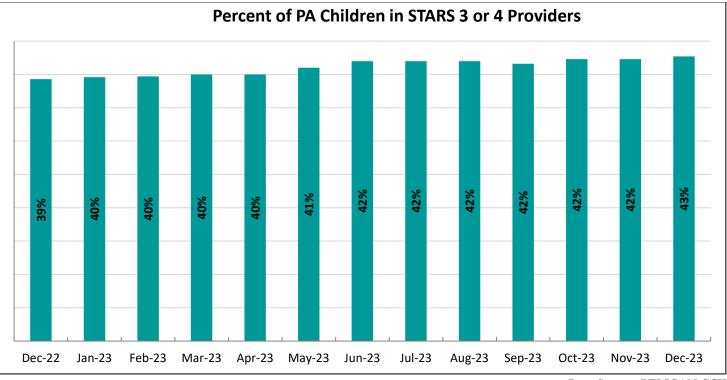
Data Source: PELICAN CCW



\*Preliminary Numbers – final numbers will be determined as additional data becomes available Data Source: PELICAN CCW NOTE: Beginning July 2012, number of children being served has decreased due to correction of a contractor error where children on the waiting list were being counted as receiving services.

Keystone STARS	Current	Historical
% of Keystone STARS Providers at STAR 3 or STAR 4	32% (Dec 2023)	31% (Nov 2023)
		D. C. DELICANIZTO

Data Source: PELICAN KTQ



Data Source: PELICAN CCW

Infants, Toddlers, and Families Waiver and Early Intervention (0-3)	Current	Historical
Early Intervention Enrollment (1-day Count)	27,359 (Dec 2023)	27,175 (Nov 2023)
Early Intervention Enrollment (Unduplicated Total)	27,359 (Dec 2023)	27,238 (Nov 2023)
Waiver (Monthly Average)	2,091 (Dec 2023)	1,389 (Nov 2023)
Children Who Met EI Goals Prior to 3 <sup>rd</sup> Birthday	274 (27%) (Dec 2023)	299 (27%) (Nov 2023)

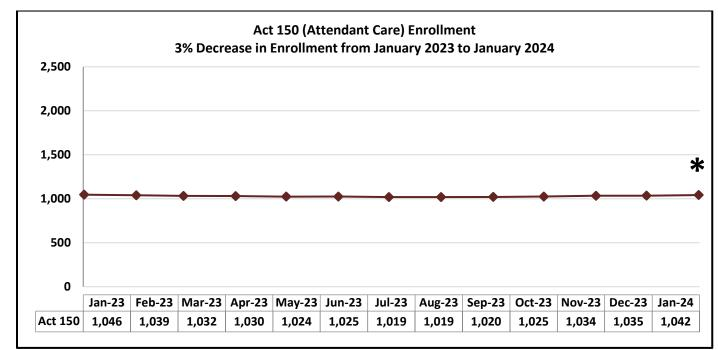
Data Sources: HCSIS DW, EI Ad Hoc Reporting Tool

Early Intervention Enrollment – The total number of children currently receiving services and supports through the El program. The count of children (birth to three) who have a 25% delay in one or more of the following areas: cognitive development; physical development including vision and hearing; communication development; social or emotional development; or adaptive development.

**ITF Waiver Enrollment** – The total number of children currently receiving services and supports through the Infants, Toddlers, and Families Waiver. The count of children (birth to three) who are eligible for Medical Assistance, have a 50% delay in one area or 33% delay in two areas, and receive services in the home or a community setting.

Early Intervention Children Who Met El Goals Prior to 3<sup>rd</sup> Birthday – Of children receiving early intervention services between the ages of zero and three, the number who meet their developmental goals by their 3<sup>rd</sup> birthday.

## LONG TERM SUPPORTS FOR PERSONS WITH DISABILITIES AND OLDER PENNSYLVANIANS

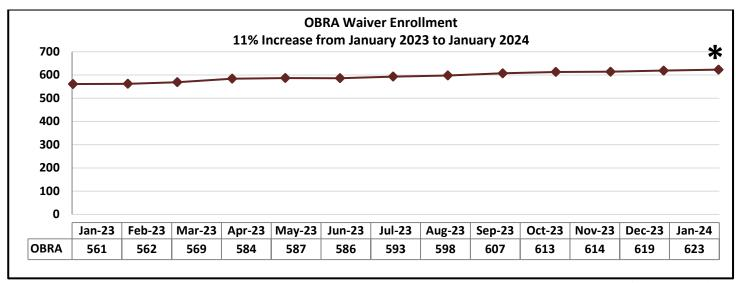


Source: DHS Enterprise Data Warehouse

#### \*Preliminary Number - will be updated as additional data becomes available

Data is for statewide Fee for Service enrollment only.

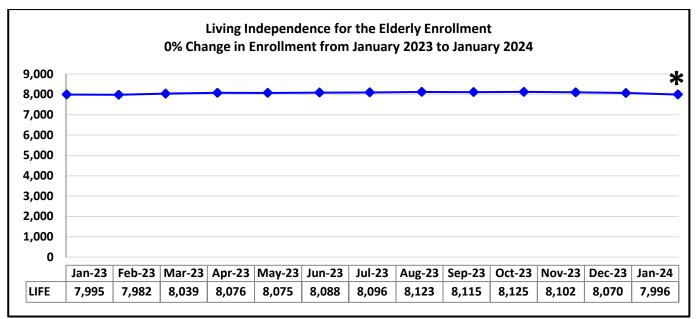
Point-in-time (last day of month) count of unduplicated participants with an Approved Service Plan in DHS's case management system. The Act 150 provides service coordination, personal assistance and personal emergency response system to individuals with physical disabilities, age 18 through 59, who are mentally alert. This waiver also provides community transition services. This is a state funded program. Participants must be NFCE but are not financially eligible for Medicaid.



Source: DHS Enterprise Data Warehouse

#### \*Preliminary Number - will be updated as additional data becomes available

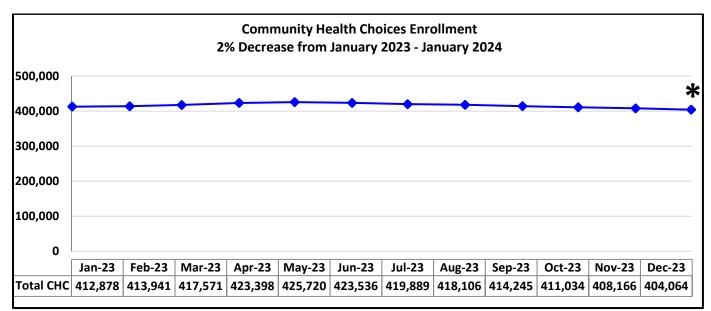
In December 2019, individuals in this waiver were reassessed and some were moved into the Community Health Choices Waiver. Point-in-time (last day of month) count of unduplicated participants with an Approved Service Plan in DHS's case management system. This waiver provides services to recipients who have developmental physical disabilities which results in at least three substantial functional limitations, age 18 through 59; disability manifested prior to age 22, and the disability is expected to continue indefinitely; requires ICF/ORC level of care.



Source: DHS Enterprise Data Warehouse

#### \*Preliminary Number - will be updated as additional data becomes available.

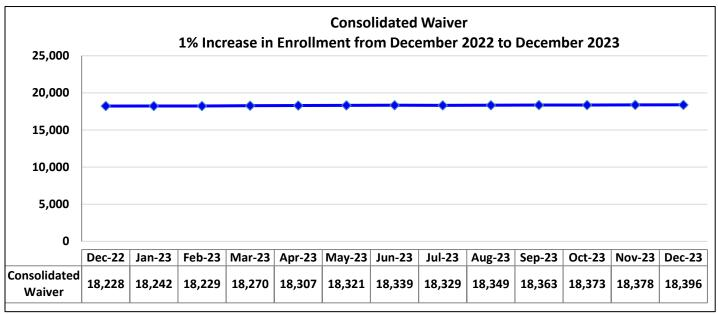
Unduplicated count of recipients which had claims in the month requested. LIFE is a managed care program and provides a comprehensive all-inclusive package of services for Pennsylvanians age 55 or older who meet the level of care needs for a Skilled Nursing Facility or a Special Rehabilitation Facility to enable them to maintain independence in their homes for as long as possible. Be age 55 or older, meet NFCE or a special rehabilitation facility, reside in an area served by a LIFE provider and be able to be safely served in the community as determined by a LIFE provider.



\*Preliminary Number – will be updated as additional data becomes available

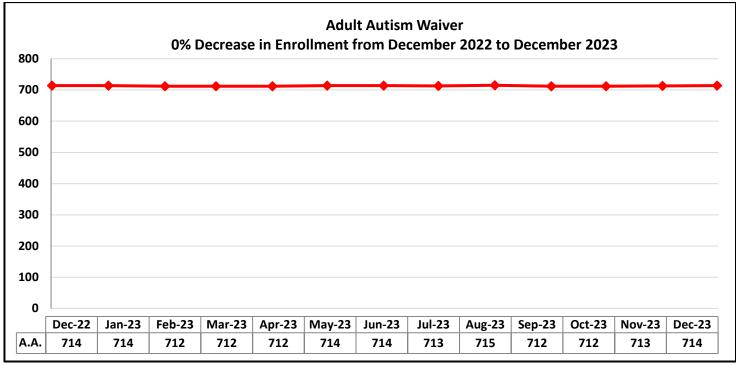
In January 2020, all counties were moved into CHC

CHC includes individuals who are 21 years of age or older and dually eligible for Medicare and Medicaid, and Individuals who are 21 years of age or older and eligible for Medicaid (LTSS) because they need the level of care provided by a nursing facility.



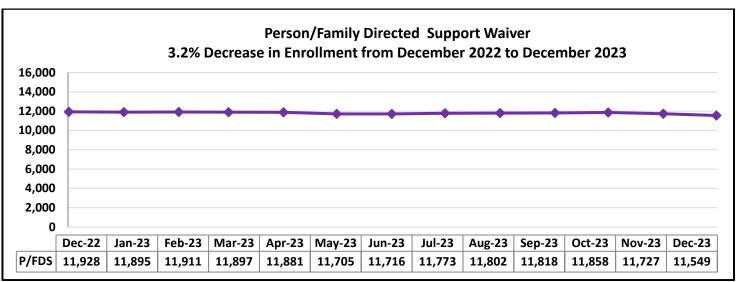
Source: DHS Enterprise Data Warehouse

Provides home and community services, including supports coordination and environmental accessibility adaptations, for individuals with intellectual disabilities who require an intermediate care facility level of care.



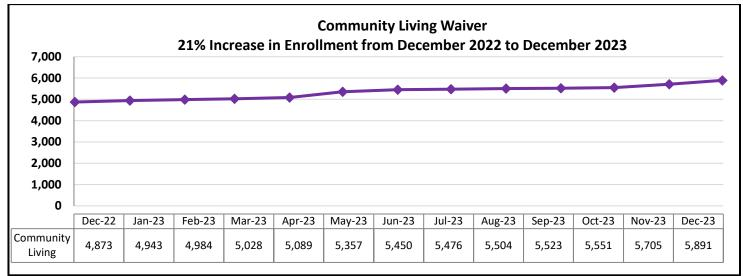
Source: DHS Enterprise Data Warehouse

Provides home and community services to persons, age 21 and over, with autism spectrum disorder to help them participate in their communities.



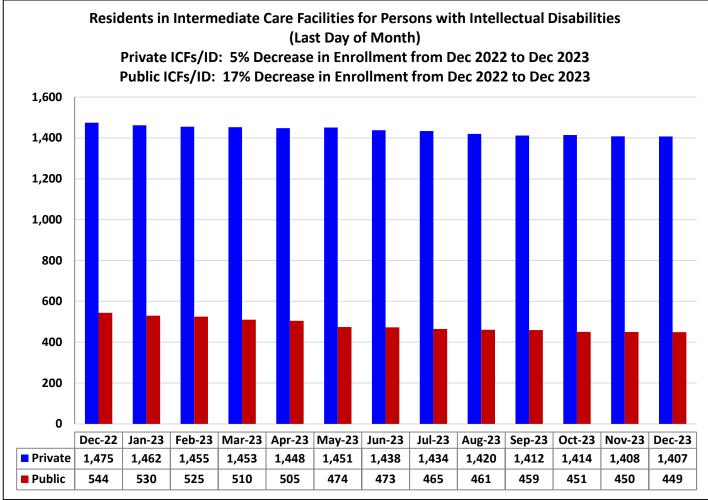
Source: DHS Enterprise Data Warehouse

Provides a limited array of services and supports, such as therapy and nursing and personal support, to individuals with intellectual disabilities who require an intermediate care facility level of care. Aimed primarily at those residing in their homes or with family members.



Source: DHS Enterprise Data Warehouse

The Community Living Waiver is a new wavier that became effective in January 2018. It will support individuals to live more independently in their homes and communities through the provision of a variety of services that promote community living, employment, communication, self-direction, choice and control.



Source: DHS Enterprise Data Warehouse and Mapper/FACT system

#### **OTHER METRICS**

#### **Third Party Liability**

	Previous Month	Current Month	FYTD
Recoveries (Casualty, Estate, Health Insurance and HMS)	\$13,691,086 (Aug 2023)	\$23,798,363 (Sept 2023)	\$49,450,148
Cost Avoidance (HIPP and Health Insurance)	\$16,769,111 (July 2022)	\$16,008,544 (Sept 2022)	\$52,689,920

Data Source: TPL Financial Accounting System

#### **Bureau of Program Integrity**

	Current Month	FYTD
Provider Review Overpayment Recoveries	\$290,3967 (Sept 2023)	\$810,920
Recipient Restriction Cost Avoidance*	\$540,900 (Sept 2023)	\$1,674,900
Recipient Restriction Cost Avoidance*	\$540,900 (Sept 2023)	\$1,674,90

Data Source: DHS Executive Dashboard