# TRANSPORTATION SUMMIT - PENNDOT



# PENNDOT BY THE NUMBERS































## PRESENTATION SUMMARY

- Overview of Transit Modes
- Usage Data
- Cost Sharing
- Shared-Ride Sustainability



# FIXED ROUTE OVERVIEW

- Operates along a specific route
- Stops at scheduled times at set locations
- Includes both bus and rail service
- Passengers are charged a relatively low fare
- Cost of service is heavily subsidized with federal, state, and local funding



#### PENNDOT'S ROLE IN FIXED ROUTE SERVICE

- Provides most of the operating funding for public fixed route providers in Pennsylvania
- Also provides most of the capital funding, often to match federal funds

Funds and oversees the Free Transit Program for senior citizens



# SHARED-RIDE OVERVIEW

- Service is demand responsive
- Service must be reserved in advance generally the day prior at the latest
- The service is open to the public
- The public fare for each trip reflects the fully-allocated cost of the service
- Various human service programs or agencies can purchase service at the public fare – these arrangements provide most of the funding for the service

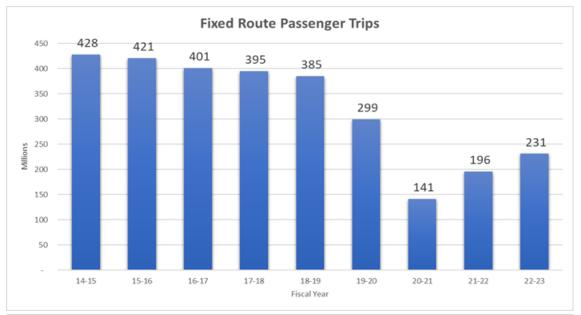


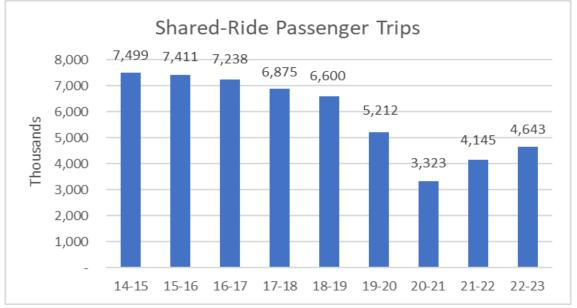
#### PENNDOT'S ROLE IN SHARED-RIDE SERVICE

- PennDOT provides funding for and oversees the Senior Shared-Ride (SSRP) and Persons with Disabilities (PwD) Programs
- PennDOT distributes most of the funding (both state and federal) used to purchase vehicles and to build or renovate facilities
- PennDOT oversees compliance of the ADA complementary paratransit service offered by rural fixed route providers



## **USAGE DATA**







## COST SHARING

#### Fixed route service

- Fare revenue generally covers little (single-digit percent) of the total cost of service
- Some organizations, such as universities, may negotiate a flat fee which covers a group's unlimited usage of service
- Seniors 65 and older ride for free on all public fixed route service

#### Shared-Ride service

- Fare revenue should cover the fully-allocated cost of the service
- The capital costs of service covered by grant funds are not factored into the fares
- Most riders have their fare covered by one or more programs
- Most trips for seniors will have 85 percent of the fare covered by PennDOT



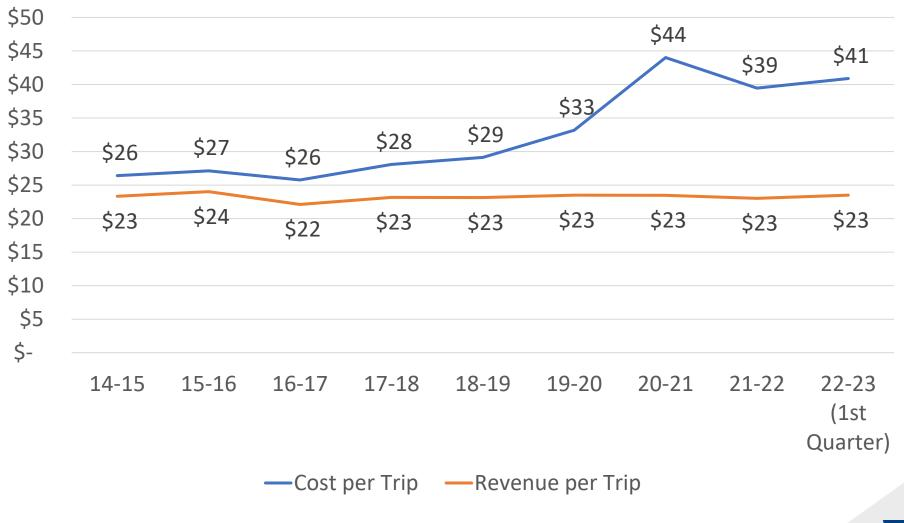
### SHARED-RIDE SUSTAINABILITY

- Sustainability issues
  - Agencies struggle to keep their shared-ride fares in line with the cost of service
    - The 15 percent required copayment require of PennDOT's programs limits how high fares can be raised
    - Some funding sources cannot afford to pay more than the current shared-ride fare
  - A decrease in ridership causes a direct decreases to the majority of an agency's revenue



## **SHARED-RIDE SUSTAINABILITY**








#### SHARED RIDE SUSTAINABILITY STUDY

- Data collection phase
  - Interviews with State agencies including DHS, Aging, Labor and Industry
  - Interviews with some current shared ride providers
  - Reviewing existing shared ride data
    - Ridership
    - Funding
    - Customer satisfaction surveys
    - Compliance reviews
    - Prior studies
  - Developing surveys for providers and advocates
- Next Steps
  - Background Analysis Report
  - Preliminary models
- Study results under review



For more information contact:

Danielle Spila, Director, Bureau of Public Transportation PHONE: (717) 787-1208 EMAIL: dspila@pa.gov

Modernize shared ride program funding and delivery to be sustainable into the future



#### **FOLLOW PENNDOT**



www.PennDOT.pa.gov



www.DMV.pa.gov



PennsylvaniaDepartmentofTransportation



**PennDOTNews** 



PennsylvaniaDOT



PennDOTSec



/company/PennDOT



PennDOTSec



PennsylvaniaDOT

