

EMERGENCY RENTAL ASSISTANCE PROGRAM (ERAP)

Monthly Report February 2022



January 2022 Summary Report



Month Overview

In February 2022, DHS released \$34,008,628.65 in excess ERAP1 funds across 19 counties that projected a shortfall in their ERAP1 funding. DHS expects to complete another ERAP1 reallocation in the coming months to ensure ERAP1 funds will be spent by the federal deadline of September 30, 2022.

ERAP2 funds continue to be spent with 36 counties approving 2,469 ERAP2 applications. The ERAP2 total allocation amounts in this report reflect the total amounts of ERAP2 and ERAP2 high needs distributed as of February 2022.

DHS engaged Guidehouse to provide consultation and program administration support. Technical assistance is available to counties to support best practices, training, and program administration to ensure funding is distributed to eligible Pennsylvania citizens.

In February 2022:



February 2022 (paid)	ERAP1	ERAP2	Total
Emergency Rental Assistance	\$28,257,088.76	\$9,509,002.72	\$37,766,091.48
Housing Stability Services	\$283,176.93	\$70,610.21	\$353,787.14
Administrative Costs	\$1,826,009.42	\$773,829.72	\$2,599,839.14
	\$30,366,275.11	\$10,353,442.65	\$40,719,717.76

Total to Date

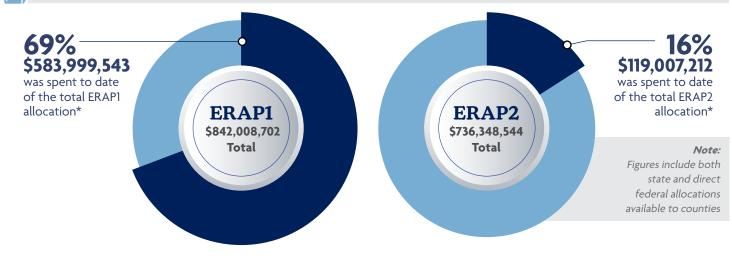


Counties have spent a total of \$409,268,295.96 in DHS-allocated ERAP funds to provide 103,883 households with rental assistance and/or housing stability services who have been impacted due to or during the COVID-19 pandemic (ERAP1 and ERAP2 combined).

NOTE: 1) The number of pending applications continues to grow. Counties have processed between 10,000 to 12,000 applications a month consistently since June 2021. Larger counties, which receive the highest number of applications, are working to fiscally balance the program through multiple funding streams. These counties maintain ERAP1 and ERAP2 funds from both PA DHS and direct federal allocations.



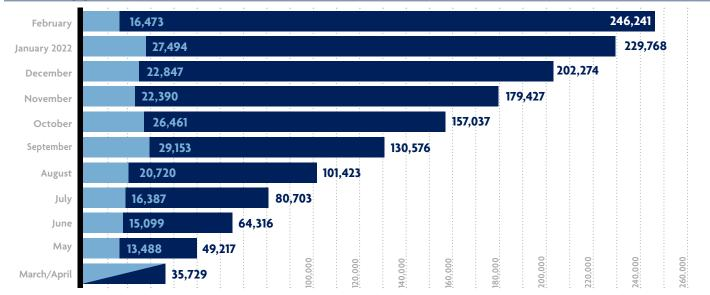
EMERGENCY RENTAL ASSISTANCE PROGRAM (ERAP)



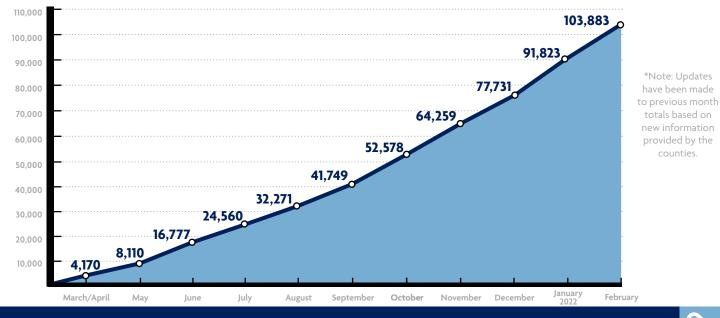
Total Applications Received To Date

Total to Date

Applications Received That Month



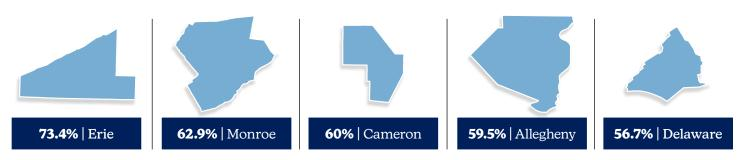
Number of households receiving services to date



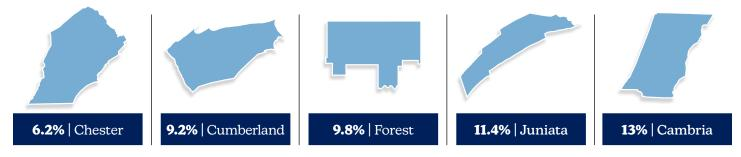
PAGE 2 - February 2022 Emergency Rental Assistance Program Report

Counties

The following counties with the highest percentage of funds expended YTD are Erie (73.4%), Monroe (62.9%), Cameron (60%), Allegheny (59.5%), Delaware (56.7%).



The following counties with the lowest percentage of funds expended YTD are Chester (6.2%), Cumberland (9.2%), Forest (9.8%), Juniata (11.4%), Cambria (13%).



Technical Assistance Overview

DHS expanded its capacity to provide training and technical assistance for counties in administering ERAP, at no expense to counties. In February, DHS provided training on best practices implemented by emergency rental assistance programs across the country. Training was attended by 41 county contacts and Commissioners.

DHS also began developing one-on-one county support and a second training available to all counties and their providers on fraud prevention and detection and bulk utilities payments. Additional technical assistance and training in development included reporting guidance, fact-specific proxy and categorical eligibility implementation, and considerations for program off-ramping.

Regularly scheduled touchpoint calls in February featured the following agenda items:

- Eligibility criteria on establishing financial hardship
- Self-attestation of hardship
- Reporting when ERAP1 funds exhausted
- Approval for fraud investigation referrals to the Office of State Inspector General
- Introduction to Guidehouse
- Documenting processes in writing
- ERAP1 administrative costs
- Enhancements to COMPASS provider dashboard
- County fraud recovery process

Stakeholder Outreach

Special Assistant to the Secretary Stephanie Meyer joined the Office of Mental Health and Substance Abuse Services Quarterly Housing meeting, and highlighted opportunities for county and provider partners across the state to connect individuals to ERAP, the Pennsylvania Homeowner Assistance Fund Program, and other resources for housing and utility assistance. Information was shared out with over 150 invitees and attendees.

External Communications

The DHS ERAP website saw 70,067 page views with an average time on page of 3:00. The DHS ERAP website is updated to inform applicants if the county is no longer accepting applications due to overwhelming demand and lack of remaining funds. The DHS ERAP website continues to be a valuable tool for Pennsylvanians who have questions regarding ERAP.

Reporting Update

DHS is dedicated to reporting the best possible data for ERAP. As new data is reported to DHS, this report will evolve to ensure new data is incorporated to create the best overall picture of where the program stands. This month, you will see fiscal adjustments to allocation amounts and remaining balances as ERAP1 funds were recouped from counties and reallocated to other counties. Additionally, ERAP2 high needs funds distributed in January and February are also captured in this report. The result of this change is the ability to see the actual funding adjustments that have been incorporated to provide additional assistance to areas where the need is overwhelming. Additionally, corrections to data previously reported from the counties have been made to reflect a more accurate view of actual spending.



Find more state & county level data.

Background

The Department of Human Services (DHS) is pleased to submit this report, as required by Act 2021-1, Article I-D of the Fiscal Code, 72 P.S. §103-D (a)(7.1) and (8):

Powers and duties.--The department shall have the power and duty to: prepare a monthly consolidated report with information from all counties submitted under section 104-D(4) and shall submit the report on a monthly basis to the chairperson and minority chairperson of the Appropriations Committee of the Senate and the chairperson and minority chairperson of the Appropriations Committee of the House of Representatives. The report shall also be posted and maintained on the department's publicly accessible Internet website.

The report shall include the following information:

- (i) The total amount of funds received by a county.
- (ii) The total amount of funds spent by a county for services under section 102-D(a).
- (iii) The total amount of excess funding or shortfall identified by a county as of September 20, 2022.
- (iv) The total number of households that applied for assistance.
- (v) The total number of households that received assistance.
- (vi) The total amount of funding sought by services under section 102-D(a).
- (vii) The total amount of assistance provided by services under section 102-D(a).
- (viii) An itemization of all expenditures for administrative costs.

Act 1 of 2021 authorized DHS to implement the Emergency Rental Assistance Program (ERAP1). The federal Consolidated Appropriations Act of 2021, (Pub. L. 116-260) allocated \$569,807,659.70 directly to Pennsylvania to assist those affected by COVID-19 by providing funding for certain past, current and future rental and utility expenses. Of that allocation, the Pennsylvania General Assembly appropriated \$5,698,076.60 to be used by DHS for administrative costs. Funding was allocated to all counties based on percentage of population minus any direct federal allocation per Section 102-D(c) of the Act. (See Table 2 for allocations and expended/remaining funds as of September 30, 2021). A maximum of 9.09 percent of each county's allocated ERAP1 funds may be used for the combined costs of administration and housing stability services. Eighteen counties and one city received a separate allocation directly from the United States Treasury in addition to the funding allocated to them in accordance with Act 1 of 2021.

DHS officially launched ERAP1 on March 15, 2021, though not all counties were operational on that date. All counties, however, were operational and accepting applications as of March 29, 2021. (See Table 1 for application data).

PA Act 24 of 2021 amended some ERAP1 program rules, and further gives DHS authority to administer funds allocated under the federal American Rescue Plan Act of 2021 (Pub.L.117.2) Section 3201 (b) which allocated \$500,166,870.00 to Pennsylvania. These funds are referred to as ERAP2.

The total allocation amounts used in Table 4 total ERAP2 Funds column are inclusive of the high-needs funds. Initial ERAP2 allocations were released in September 2021 with subsequent disbursals made in January and February 2022. Table 3 reflects the total number of applications under ERAP2.

Definitions

DHS uses the following definitions in this report:

- Rental Assistance includes assistance for rent arrears, current rent, future rent, and utilities included as a part of the rent payment per the rental agreement
- Utility Assistance includes payment for utilities, utility arrearages and future utility payments not included as a part of the rent
- Other Expenses Related to Housing includes, but is not limited to, assistance with relocation expenses, rental fees, reasonable late fees, internet for work or home schooling (at county option).
- Housing Stability Services services provided to coordinate the activities necessary for the client to obtain or retain housing including, but not limited to, case management and other services intended to keep households stably housed

NOTE: This report reflects emergency rental assistance as implemented with funds allocated per Act 1 of 2021 and Act 24 of 2021 and does not include expenditures of funds received by local municipalities directly from the United States Treasury.

All figures below reflect self-reported data by the county as of February 28, 2022 and may reflect the county made corrections for previous months.

ERAP1

APPLICATIONS February 1 – February 28, 2022

Number of applications pending at beginning of February:	89,383
Total number of households that applied for assistance:	12,111
Total number of households that received assistance:	9,591
Total number of households denied assistance:	1,943
Total number of applications pending at end of February:	89,960

ERAP1

FISCAL February 1 – February 28, 2022

Total state funds allocated:		\$ 564,127,583.15
Total state funds remaining as of January 31	, 2021:	\$ 231,114,854.84
Emergency Rental Assistance paid during Fe	ebruary:	\$ 28,257,088.76
Rental Assistance	\$ 25,458,374.63	
Utility Assistance	\$ 2,237,681.00	
Other Expenses Related to Housing	\$ 561,033.13	
Housing Stability Services paid during Februa	ary:	\$ 283,176.93
County administrative costs paid during Febr	uary:	\$ 1,826,009.42
Personnel	\$ 588,590.47	
Operating	\$ 415,403.53	
Purchased Services	\$ 822,015.42	
Total amount paid during February:		\$ 30,366,275.11
Total amount of funds remaining (YTD):		\$ 200,748,579.73
Total amount obligated through February:		\$ 2,245,909.01
Total amount of funds remaining after obligat	ions:	\$ 198,502,670.72

TABLE 1: ERAP1 APPLICATIONS AND DISPOSITIONS AS REPORTED BY COUNTIES FEBRUARY 28, 2022

County	Applications Received	Applications Approved	Applications Denied	Applications Pending
Adams	139	121	22	31
Allegheny	1,164	2,763	0	0
Armstrong	172	159	17	173
Beaver	243	183	2	542
Bedford	54	32	23	43
Berks	54	54	0	0
Blair	302	271	3	1,980
Bradford	53	35	4	135
Bucks	169	185	0	4
Butler	282	327	0	235
Cambria	122	42	162	690
Cameron	0	0	0	3
Carbon	81	77	2	17
Centre	334	202	49	261
Chester	423	69	56	1,037
Clarion	104	43	37	273
Clearfield	139	96	43	0
Clinton	86	46	13	238
Columbia	0	0	0	93
Crawford	0	0	0	31
Cumberland	0	0	0	235
Dauphin	0	123	0	91
Delaware	6	6	0	0
Elk	107	88	0	65
Erie	0	0	0	1,175
Fayette	186	119	386	1,063
Forest	0	0	2	3
Franklin	321	304	24	38
Fulton	27	19	6	14
Greene	48	39	11	82
Huntingdon	58	61	15	175
Indiana	57	50	22	151
Jefferson	72	60	24	119
Juniata	6	5	2	6
Lackawanna	0	0	0	774
Lancaster	4,375	942	48	6,300

TABLE 1: ERAP1 APPLICATIONS AND DISPOSITIONS AS REPORTED BY COUNTIES FEBRUARY 28, 2022

County	Applications Received	Applications Approved	Applications Denied	Applications Pending
Lawrence	51	14	3	311
Lebanon	90	84	6	0
Lehigh	0	142	25	0
Luzerne	371	576	24	1,587
Lycoming	199	130	106	823
McKean	58	41	28	9
Mercer	253	152	40	147
Mifflin	53	34	21	37
Monroe	0	0	0	935
Montgomery	310	280	222	725
Montour	15	21	0	57
Northampton	0	0	0	187
Northumberland	177	97	22	1,295
Perry	0	0	0	0
Philadelphia	0	8	0	64,787
Pike	58	34	3	49
Potter	0	0	0	12
Schuylkill	187	174	13	142
Snyder	71	48	6	104
Somerset	135	60	201	201
Sullivan	3	3	0	0
Susquehanna	47	33	11	76
Tioga	76	40	34	80
Union	85	60	4	79
Venango	11	11	18	10
Warren	40	40	16	21
Washington	379	344	41	83
Wayne	29	18	11	47
Westmoreland	222	213	115	151
Wyoming	7	9	0	50
York	0	404	0	1,878
State Total	12,111	9,591	1,943	89,960

*Shaded counties did not report any data.

TABLE 2: ERAP1 ALLOCATIONS AND EXPENDED FUNDS AS REPORTED BY COUNTIES FEBRUARY 28, 2022

County	Amount of Direct Federal Allocation Received	DHS Allocation	DHS funds Expended February 1 - 28	DHS funds Remaining YTD	DHS funds Obligated February 1 - 28	DHS Allocation after Obligations
Adams	\$0	\$6,774,933.20	\$403,590.51	\$2,376,262.10	\$4.00	\$2,376,258.10
Allegheny	\$36,234,405.90	\$50,660,409.18	\$7,022,225.21	\$0.00	\$0.00	\$0.00
Armstrong	\$0	\$4,257,640.60	\$457,379.51	\$784,528.57	\$0.00	\$784,528.57
Beaver	\$0	\$10,781,660.09	\$389,107.47	\$2,305,521.69	\$75,467.29	\$2,230,054.40
Bedford	\$0	\$3,149,608.30	\$95,777.24	\$2,107,825.22	\$0.00	\$2,107,825.22
Berks	\$12,549,393.60	\$17,545,683.39	\$889,843.54	\$1,784,907.47	\$0.00	\$1,784,907.47
Blair	\$0	\$8,012,730.31	\$714,701.69	\$2,994,963.45	\$301,707.26	\$2,693,256.19
Bradford	\$0	\$4,219,461.26	\$131,417.73	\$2,114,878.58	\$0.00	\$2,114,878.58
Bucks	\$18,720,516.20	\$22,969,300.51	\$963,150.38	\$14,931,672.90	\$0.00	\$14,931,672.90
Butler	\$0	\$8,512,144.83	\$580,999.90	\$3,639,171.18	\$332.02	\$3,638,839.16
Cambria	\$0	\$9,303,117.71	\$250,839.74	\$7,193,235.58	\$0.00	\$7,193,235.58
Cameron	\$0	\$317,768.87	\$0.00	\$25,288.33	\$0.00	\$25,288.33
Carbon	\$0	\$2,953,125.00	\$320,864.46	\$129,201.19	\$44,188.56	\$85,012.63
Centre	\$0	\$11,603,529.93	\$772,966.47	\$4,173,923.50	\$0.00	\$4,173,923.50
Chester	\$15,643,059.70	\$18,885,626.18	\$556,467.41	\$17,206,548.31	\$0.00	\$17,206,548.31
Clarion	\$0	\$2,528,078.93	\$129,593.44	\$749,123.63	\$11,780.04	\$737,343.59
Clearfield	\$0	\$5,212,625.41	\$106,640.93	\$430,127.82	\$0.00	\$430,127.82
Clinton	\$0	\$2,064,599.81	\$187,790.76	\$244,825.39	\$0.00	\$244,825.39
Columbia	\$0	\$4,272,702.00	\$0.00	\$873,449.54	\$0.00	\$873,449.54
Crawford	\$0	\$6,047,326.63	\$0.00	\$598,321.20	\$0.00	\$598,321.20
Cumberland	\$7,549,647.80	\$1,590,441.00	\$0.00	\$742,376.91	\$0.00	\$742,376.91
Dauphin	\$8,292,455.40	\$10,011,354.30	\$721,155.40	\$2,199,686.47	\$0.00	\$2,199,686.47
Delaware	\$16,887,319.80	\$23,610,668.16	\$61,233.55	\$6,764,841.92	\$6,985.00	\$6,757,856.92
Elk	\$0	\$1,872,456.78	\$121,042.91	\$768,421.22	\$0.00	\$768,421.22
Erie	\$8,037,065.90	\$11,236,862.85	\$0.00	\$1,555,504.20	\$0.00	\$1,555,504.20
Fayette	\$0	\$6,004,494.75	\$502,263.37	\$2,079,917.54	\$398,471.71	\$1,681,445.83

TABLE 2: ERAP1 ALLOCATIONS AND EXPENDED FUNDS AS REPORTED BY COUNTIES FEBRUARY 28, 2022

County	Amount of Direct Federal Allocation Received	DHS Allocation	DHS funds Expended February 1 - 28	DHS funds Remaining YTD	DHS funds Obligated February 1 - 28	DHS Allocation after Obligations
Forest	\$0	\$77,650.67	\$11.47	\$32,153.81	\$0.00	\$32,153.81
Franklin	\$0	\$11,077,750.00	\$524,022.13	\$2,174,008.72	\$0.00	\$2,174,008.72
Fulton	\$0	\$955,642.51	\$61,099.60	\$342,440.93	\$0.00	\$342,440.93
Greene	\$0	\$1,796,402.94	\$94,878.33	\$955,687.55	\$19,841.62	\$935,845.93
Huntingdon	\$0	\$2,969,134.58	\$203,094.18	\$1,602,525.13	\$0.00	\$1,602,525.13
Indiana	\$0	\$2,036,291.42	\$92,280.04	\$933,283.39	\$39,052.81	\$894,230.58
Jefferson	\$0	\$2,434,456.74	\$176,817.42	\$983,216.44	\$0.00	\$983,216.44
Juniata	\$0	\$796,467.24	\$18,016.57	\$555,140.04	\$4,187.81	\$550,952.23
Lackawanna	\$6,247,641.20	\$7,542,681.42	\$0.00	\$2,387,506.95	\$0.00	\$2,387,506.95
Lancaster	\$16,260,899.00	\$19,631,534.12	\$3,074,731.61	\$13,797,470.39	\$0.00	\$13,797,470.39
Lawrence	\$0	\$5,624,150.19	\$175,792.42	\$2,822,052.46	\$80,606.78	\$2,741,445.68
Lebanon	\$0	\$6,155,579.72	\$211,974.51	\$1,796,942.47	\$0.00	\$1,796,942.47
Lehigh	\$11,004,542.00	\$14,570,969.34	\$831,517.46	\$6,251,442.07	\$0.00	\$6,251,442.07
Luzerne	\$9,458,051.60	\$13,223,585.60	\$1,626,622.08	\$6,366,123.47	\$0.00	\$6,366,123.47
Lycoming	\$0	\$7,451,709.62	\$629,783.78	\$219,123.58	\$0.00	\$219,123.58
McKean	\$0	\$2,671,918.58	\$90,645.55	\$1,344,707.86	\$700.00	\$1,344,007.86
Mercer	\$0	\$7,196,849.69	\$598,262.76	\$3,013,907.11	\$617,413.91	\$2,396,493.20
Mifflin	\$0	\$2,603,673.26	\$120,684.31	\$1,323,819.68	\$7,353.80	\$1,316,465.88
Monroe	\$0	\$12,167,039.10	\$0.00	\$968,263.75	\$0.00	\$968,263.75
Montgomery	\$24,758,714.80	\$29,890,816.95	\$1,670,122.40	\$11,366,316.94	\$0.00	\$11,366,316.94
Montour	\$0	\$1,239,211.35	\$73,455.17	\$725,684.21	\$0.00	\$725,684.21
Northampton	\$9,096,555.30	\$10,111,500.96	\$0.00	\$3,873,666.03	\$0.00	\$3,873,666.03
Northumberland	\$0	\$6,491,359.85	\$400,159.65	\$1,329,063.85	\$0.00	\$1,329,063.85
Perry	\$0	\$1,574,257.34	\$0.00	\$873,097.52	\$0.00	\$873,097.52
Philadelphia	\$47,200,241.70	\$65,992,073.02	\$4,377.00	\$26,165,766.02	\$0.00	\$26,165,766.02

TABLE 2: ERAP1 ALLOCATIONS AND EXPENDED FUNDS AS REPORTED BY COUNTIES FEBRUARY 28, 2022

County	Amount of Direct Federal Allocation Received	DHS Allocation	DHS funds Expended February 1 - 28	DHS funds Remaining YTD	DHS funds Obligated February 1 - 28	DHS Allocation after Obligations
Pike	\$0	\$3,670,574.87	\$123,826.09	\$1,494,400.72	\$112,989.71	\$1,381,411.01
Potter	\$0	\$566,119.02	\$0.00	\$277,748.00	\$0.00	\$277,748.00
Schuylkill	\$0	\$9,297,224.34	\$614,634.64	\$2,314,466.66	\$0.00	\$2,314,466.66
Snyder	\$0	\$2,655,278.69	\$149,976.50	\$1,471,725.41	\$35,999.34	\$1,435,726.07
Somerset	\$0	\$3,933,146.65	\$167,357.99	\$1,500,128.07	\$0.00	\$1,500,128.07
Sullivan	\$0	\$310,229.54	\$14,288.49	\$217,463.42	\$0.00	\$217,463.42
Susquehanna	\$0	\$2,154,881.10	\$106,373.18	\$1,205,093.98	\$0.00	\$1,205,093.98
Tioga	\$0	\$1,669,768.02	\$110,198.67	\$892,348.63	\$40,185.60	\$852,163.03
Union	\$0	\$2,954,599.35	\$173,642.32	\$1,734,230.69	\$111,622.22	\$1,622,608.47
Venango	\$0	\$2,642,130.67	\$48,422.71	\$849,327.13	\$7,786.43	\$841,540.70
Warren**	\$0	\$2,075,522.86	\$142,302.67	\$10,831.66	\$10,831.66	\$0.00
Washington	\$6,163,941.60	\$7,441,632.24	\$530,409.16	\$5,111,333.85	\$303,389.44	\$4,807,944.41
Wayne	\$0	\$2,013,493.21	\$48,239.89	\$1,307,200.66	\$15,012.00	\$1,292,188.66
Westmoreland	\$10,396,118.50	\$12,643,638.56	\$731,880.69	\$5,196,276.48	\$0.00	\$5,196,276.48
Wyoming	\$0	\$710,540.98	\$24,864.32	\$381,743.66	\$0.00	\$381,743.66
York	\$13,380,549.10	\$18,707,746.86	\$1,322,457.73	\$5,806,326.43	\$0.00	\$5,806,326.43
State Total	\$277,881,119.10	\$564,127,583.15	\$ 30,366,275.11	\$200,748,579.73	\$ 2,245,909.01	\$198,502,670.72

*Shaded counties did not report any DHS ERAP1 funds paid or obligated in the month of February.

** Warren county reported obligation more than their remaining allocation. This overspend was removed from this report and PA DHS will continue to troubleshoot with the county on options to resolve discrepancies when overspends occur.

ERAP2

APPLICATIONS: February 1 – February 28, 2022

Number of applications pending at beginning		25,726		
Total number of households that applied for		4,362		
Total number of households that received as	ssist	ance:		2,469
Total number of households denied assistan	ice:			699
Total number of applications pending at end	of F	ebruary:		26,920
<u>ERAP2</u> FISCAL: February 1 – February 28, 2022				
Total state funds allocated:			\$4	73,831,607.58*
Total state funds remaining as of January 31	1, 20)21:	\$ 4	438,295,757.69
Emergency Rental Assistance paid during F	ebru	Jary:	\$	9,509,002.72
Rental Assistance	\$	7,848,856.27		
Utility Assistance	\$	1,074,529.44		
Other Expenses Related to Housing	\$	585,617.01		
Housing Stability Services paid during Febru	Jary	:	\$	70,610.21
County administrative costs paid during Feb	ruar	y:	\$	773,829.72
Personnel	\$	507,624.16		
Operating	\$	96,784.75		
Purchased Services	\$	169,420.81		
Total amount paid during February:			\$	10,353,442.65
Total amount of funds remaining (YTD):	\$ 4	427,942,315.04		
Total amount obligated through February:	\$	4,348,577.90		
Total amount of funds remaining after obliga	ition	S:	\$ 4	423,593,737.14

*Note: additional ERAP2 funds were disbursed to counties through February 2022.

TABLE 3: ERAP2 APPLICATIONS AND DISPOSITIONS AS REPORTED BY COUNTIES FEBRUARY 1-28, 2021

County	Applications Received	Applications Approved	Applications Denied	Applications Pending
Adams	26	23	3	10
Allegheny	891	280	18	1,478
Armstrong	6	6	0	0
Beaver	3	3	0	0
Bedford	0	0	0	0
Berks	0	0	0	0
Blair	0	0	0	0
Bradford	46	44	0	41
Bucks	112	112	0	19
Butler	9	9	0	0
Cambria	0	0	0	0
Cameron	39	35	1	3
Carbon	0	0	0	0
Centre	32	32	0	0
Chester	53	53	0	0
Clarion	13	13	0	0
Clearfield	79	46	33	0
Clinton**	3	0	0	6
Columbia	13	16	0	0
Crawford**	127	76	0	51
Cumberland	0	0	0	0
Dauphin	191	35	5	1,651
Delaware	1,104	587	17	1,087
Elk	13	13	0	0
Erie	551	588	159	406
Fayette	17	17	0	0
Forest**	3	0	0	3
Franklin	25	27	2	5
Fulton	0	0	0	0
Greene	0	0	0	0
Huntingdon	0	0	0	0
Indiana	12	10	0	18
Jefferson	12	12	0	0
Juniata	0	1	0	0

TABLE 3: ERAP2 APPLICATIONS AND DISPOSITIONS AS REPORTED BY COUNTIES FEBRUARY 1-28, 2021

County	Applications Received	Applications Approved	Applications Denied	Applications Pending
Lackawanna	2	2	0	0
Lancaster	0	0	0	0
Lawrence	3	3	0	11
Lebanon	1	1	0	0
Lehigh**	616	0	13	1,291
Luzerne	0	0	0	0
Lycoming	108	89	2	22
McKean	0	0	0	0
Mercer	0	0	0	0
Mifflin	5	5	2	2
Monroe	198	178	76	24
Montgomery	0	0	0	0
Montour	0	0	0	0
Northampton	0	0	0	0
Northumberland	0	0	0	0
Perry	0	0	0	0
Philadelphia	0	115	364	20,765
Pike	13	13	0	1
Potter	0	0	0	1
Schuylkill	0	0	0	0
Snyder	4	4	0	0
Somerset	4	4	0	0
Sullivan	0	0	0	0
Susquehanna	0	0	0	0
Tioga	8	8	0	0
Union	3	3	0	0
Venango	0	0	0	0
Warren**	8	0	2	6
Washington	0	0	0	0
Wayne	9	6	2	19
Westmoreland	0	0	0	0
Wyoming	0	0	0	0
York	0	0	0	0
State Total	4,362	2,469	699	26,920

*Shaded counties did not report any data.

**Applications were reported as received for Clinton, Crawford, Forest, Lehigh, and Warren counties, but no DHS ERAP2 allocated funds were expended by these counties in February.

TABLE 4: ERAP2 ALLOCATIONS AND EXPENDED FUNDS AS REPORTED BY COUNTIES FEBRUARY 28, 2022

County	Amount of Direct Federal Allocation Received	TOTAL ERAP2 Funds	DHS funds Paid February 1 - 28	DHS funds Remaining YTD	DHS funds Obligated February 1 - 28	DHS Allocation after Obligations
Adams	\$0	\$5,522,552.63	\$51,860.97	\$5,380,177.21	\$0.00	\$5,380,177.21
Allegheny	\$39,672,916.30	\$37,918,216.04	\$733,974.61	\$35,938,704.82	\$0.00	\$35,938,704.82
Armstrong	\$0	\$3,470,594.26	\$9,477.82	\$3,454,474.71	\$0.00	\$3,454,474.71
Beaver	\$0	\$9,073,565.53	\$11,355.80	\$9,060,180.99	\$2,226.32	\$9,057,954.67
Bedford	\$0	\$2,567,387.31	\$0.00	\$2,567,387.31	\$0.00	\$2,567,387.31
Berks	\$12,656,511.90	\$12,711,796.54	\$0.00	\$12,711,796.54	\$0.00	\$12,711,796.54
Blair	\$0	\$6,531,536.71	\$0.00	\$6,531,536.71	\$0.00	\$6,531,536.71
Bradford	\$0	\$3,234,056.67	\$177,604.01	\$2,779,479.53	\$0.00	\$2,779,479.53
Bucks	\$14,812,668.30	\$18,870,351.04	\$651,087.01	\$15,858,635.53	\$0.00	\$15,858,635.53
Butler	\$0	\$10,071,237.26	\$18,939.72	\$10,052,297.54	\$0.00	\$10,052,297.54
Cambria	\$0	\$6,979,896.63	\$0.00	\$6,979,896.63	\$0.00	\$6,979,896.63
Cameron	\$0	\$238,414.03	\$29,708.31	\$197,432.64	\$0.00	\$197,432.64
Carbon	\$0	\$3,440,946.64	\$0.00	\$3,440,946.64	\$0.00	\$3,440,946.64
Centre	\$0	\$8,705,838.41	\$55,589.50	\$8,634,681.44	\$0.00	\$8,634,681.44
Chester	\$12,377,621.00	\$15,768,263.16	\$127,614.72	\$15,282,420.90	\$0.00	\$15,282,420.90
Clarion	\$0	\$2,060,750.79	\$86,179.90	\$1,808,875.34	\$8,581.90	\$1,800,293.44
Clearfield	\$0	\$4,371,518.09	\$256,855.96	\$4,114,662.13	\$149,738.89	\$3,964,923.24
Clinton	\$0	\$2,071,151.58	\$0.00	\$2,071,151.58	\$0.00	\$2,071,151.58
Columbia	\$0	\$3,482,871.49	\$36,160.34	\$3,388,256.70	\$0.00	\$3,388,256.70
Crawford	\$0	\$4,690,704.59	\$0.00	\$4,690,704.59	\$269,094.12	\$4,421,610.47
Cumberland	\$5,973,682.90	\$7,610,073.47	\$0.00	\$7,610,073.47	\$0.00	\$7,610,073.47
Dauphin	\$6,561,431.80	\$8,358,826.37	\$200,539.75	\$8,148,286.62	\$22,589.58	\$8,125,697.04
Delaware	\$13,362,145.80	\$18,403,581.37	\$3,167,185.54	\$11,438,092.04	\$2,826,434.00	\$8,611,658.04
Elk	\$0	\$1,603,544.83	\$9,659.71	\$1,567,566.39	\$0.00	\$1,567,566.39

TABLE 4: ERAP2 ALLOCATIONS AND EXPENDED FUNDS AS REPORTED BY COUNTIES FEBRUARY 28, 2022

County	Amount of Direct Federal Allocation Received	TOTAL ERAP2 Funds	DHS funds Paid February 1 - 28	DHS funds Remaining YTD	DHS funds Obligated February 1 - 28	DHS Allocation after Obligations
Erie	\$6,359,354.10	\$8,868,943.54	\$2,308,969.56	\$3,789,622.80	\$0.00	\$3,789,622.80
Fayette	\$0	\$6,930,680.51	\$30,722.62	\$6,855,452.51	\$32,040.00	\$6,823,412.51
Forest	\$0	\$388,528.57	\$0.00	\$388,528.57	\$0.00	\$388,528.57
Franklin	\$0	\$8,311,358.88	\$81,179.84	\$8,087,107.86	\$0.00	\$8,087,107.86
Fulton	\$0	\$778,987.18	\$0.00	\$778,987.18	\$0.00	\$778,987.18
Greene	\$0	\$1,942,535.60	\$0.00	\$1,942,535.60	\$0.00	\$1,942,535.60
Huntingdon	\$0	\$2,420,275.08	\$0.00	\$2,420,275.08	\$0.00	\$2,420,275.08
Indiana	\$0	\$4,507,349.52	\$12,971.63	\$4,487,625.91	\$6,990.89	\$4,480,635.02
Jefferson	\$0	\$2,328,115.48	\$29,638.96	\$2,271,270.39	\$0.00	\$2,271,270.39
Juniata	\$0	\$1,327,602.16	\$644.63	\$1,325,915.53	\$842.00	\$1,325,073.53
Lackawanna	\$4,943,466.10	\$6,911,285.49	\$19,969.50	\$6,818,295.70	\$0.00	\$6,818,295.70
Lancaster	\$12,866,488.30	\$16,391,047.56	\$0.00	\$16,391,047.56	\$0.00	\$16,391,047.56
Lawrence	\$0	\$4,584,497.67	\$66,908.39	\$4,235,971.72	\$26,182.60	\$4,209,789.12
Lebanon	\$0	\$7,601,853.29	\$3,995.35	\$7,597,857.94	\$0.00	\$7,597,857.94
Lehigh	\$11,788,108.60	\$10,353,867.30	\$0.00	\$10,353,867.30	\$0.00	\$10,353,867.30
Luzerne	\$7,483,713.60	\$9,533,751.75	\$0.00	\$9,533,751.75	\$0.00	\$9,533,751.75
Lycoming	\$0	\$6,368,012.39	\$221,513.70	\$6,126,468.37	\$9,123.21	\$6,117,345.16
McKean	\$0	\$2,178,000.96	\$0.00	\$2,178,000.96	\$0.00	\$2,178,000.96
Mercer	\$0	\$5,866,475.73	\$0.00	\$5,866,475.73	\$0.00	\$5,866,475.73
Mifflin	\$0	\$2,473,565.74	\$4,211.09	\$2,459,009.09	\$4,609.00	\$2,454,400.09
Monroe	\$0	\$9,465,060.89	\$1,240,996.57	\$7,054,695.99	\$0.00	\$7,054,695.99
Montgomery	\$24,379,049.70	\$23,294,785.70	\$0.00	\$23,294,785.70	\$0.00	\$23,294,785.70
Montour	\$0	\$977,352.80	\$0.00	\$977,352.80	\$0.00	\$977,352.80
Northampton	\$7,197,678.50	\$9,169,362.04	\$0.00	\$8,354,368.57	\$0.00	\$8,354,368.57

TABLE 4: ERAP2 ALLOCATIONS AND EXPENDED FUNDS AS REPORTED BY COUNTIES FEBRUARY 28, 2022

County	Amount of Direct Federal Allocation Received	TOTAL ERAP2 Funds	DHS funds Paid February 1 - 28	DHS funds Remaining YTD	DHS funds Obligated February 1 - 28	DHS Allocation after Obligations
Northumberland	\$0	\$4,870,305.01	\$0.00	\$4,870,305.01	\$0.00	\$4,870,305.01
Perry	\$0	\$2,480,749.79	\$0.00	\$2,420,584.57	\$0.00	\$2,420,584.57
Philadelphia	\$58,391,497.30	\$51,829,294.08	\$592,928.41	\$29,801,791.29	\$965,271.88	\$28,836,519.41
Pike	\$0	\$3,093,837.86	\$45,231.12	\$3,013,580.92	\$6,463.14	\$3,007,117.78
Potter	\$0	\$885,997.39	\$0.00	\$833,167.67	\$0.00	\$833,167.67
Schuylkill	\$0	\$7,578,585.53	\$0.00	\$7,578,585.53	\$0.00	\$7,578,585.53
Snyder	\$0	\$2,164,437.03	\$6,406.46	\$2,155,234.01	\$5,162.86	\$2,150,071.15
Somerset	\$0	\$3,937,664.89	\$11,687.23	\$3,907,279.58	\$0.00	\$3,907,279.58
Sullivan	\$0	\$325,212.39	\$0.00	\$325,212.39	\$0.00	\$325,212.39
Susquehanna	\$0	\$2,162,078.10	\$0.00	\$2,162,078.10	\$0.00	\$2,162,078.10
Tioga	\$0	\$2,176,178.14	\$16,932.97	\$2,159,245.17	\$655.39	\$2,158,589.78
Union	\$0	\$2,408,426.76	\$3,830.85	\$2,401,274.07	\$7,581.80	\$2,393,692.27
Venango	\$0	\$2,716,429.60	\$0.00	\$2,716,429.60	\$0.00	\$2,716,429.60
Warren	\$0	\$2,101,120.88	\$0.00	\$2,101,120.88	\$0.00	\$2,101,120.88
Washington	\$4,877,238.50	\$6,213,276.40	\$0.00	\$6,213,276.40	\$0.00	\$6,213,276.40
Wayne	\$0	\$2,753,582.95	\$30,910.10	\$2,582,701.73	\$4,990.32	\$2,577,711.41
Westmoreland	\$8,225,962.00	\$10,479,326.76	\$0.00	\$10,479,326.76	\$0.00	\$10,479,326.76
Wyoming	\$0	\$1,436,488.81	\$0.00	\$1,436,488.81	\$0.00	\$1,436,488.81
York	\$10,587,402.30	\$13,487,643.94	\$0.00	\$13,487,643.94	\$0.00	\$13,487,643.94
State Total	\$262,516,937.00	\$473,831,607.58	\$10,353,442.65	\$427,942,315.04	\$4,348,577.90	\$423,593,737.14

*Shaded counties did not report any DHS ERAP2 funds paid or obligated in the month of February.

ERAP Program Summary

The following tables provide a look at the application totals and expenditures for both ERAP1 and ERAP2 for the month of February 2022. These totals may be adjusted as information is updated from the counties; however, it is being provided to show the total monthly numbers across both programs.

APPLICATIONS: February 1 – February 28, 2022

Number of applications pending at beginning of February:	115,109
Total number of households that applied for assistance:	16,473
Total number of households that received assistance:	12,060
Total number of households denied assistance:	2,642
Total number of applications pending at end of February:	116,880

FISCAL: February 1 – February 28, 2022

Total state funds allocated:	\$ 1,037,959,190.73			
Total state funds remaining as of January 31	\$	669,410,612.53		
Emergency Rental Assistance paid during Fe	ebru	Jary:	\$	37,766,091.48
Rental Assistance	\$	33,307,230.90		
Utility Assistance	\$	3,312,210.44		
Other Expenses Related to Housing	\$	1,146,650.14		
Housing Stability Services paid during Februa	\$	353,787.14		
County administrative costs paid during Febr	\$	2,599,839.14		
Personnel	\$	1,096,214.63		
Operating	\$	512,188.28		
Purchased Services	\$	991,436.23		
Total amount paid during February:	\$	40,719,717.76		
Total amount of funds remaining (YTD):	\$	628,690,894.77		
Total amount obligated through February:	\$	6,594,486.91		
Total amount of funds remaining after obligat	\$	622,096,407.86		

TABLE 5: COMBINED ERAP1 AND ERAP2 APPLICATIONS AND DISPOSITIONS AS REPORTED BY COUNTIES FEBRUARY 28, 2022

County	Applications Received	Applications Approved	Applications Denied	Applications Pending
Adams	165	144	25	41
Allegheny	2,055	3,043	18	1,478
Armstrong	178	165	17	173
Beaver	246	186	2	542
Bedford	54	32	23	43
Berks	54	54	0	0
Blair	302	271	3	1,980
Bradford	99	79	4	176
Bucks	281	297	0	23
Butler	291	336	0	235
Cambria	122	42	162	690
Cameron	39	35	1	6
Carbon	81	77	2	17
Centre	366	234	49	261
Chester	476	122	56	1,037
Clarion	117	56	37	273
Clearfield	218	142	76	0
Clinton	89	46	13	244
Columbia	13	16	0	93
Crawford	127	76	0	82
Cumberland	0	0	0	235
Dauphin	191	158	5	1,742
Delaware	1,110	593	17	1,087
Elk	120	101	0	65
Erie	551	588	159	1,581
Fayette	203	136	386	1,063
Forest	3	0	2	6
Franklin	346	331	26	43
Fulton	27	19	6	14
Greene	48	39	11	82
Huntingdon	58	61	15	175
Indiana	69	60	22	169
Jefferson	84	72	24	119
Juniata	6	6	2	6
Lackawanna	2	2	0	774
Lancaster	4,375	942	48	6,300
Lawrence	54	17	3	322
Lebanon	91	85	6	0

TABLE 5: COMBINED ERAP1 AND ERAP2 APPLICATIONS AND DISPOSITIONS AS REPORTED BY COUNTIES FEBRUARY 28, 2022

County	Applications Received	Applications Approved	Applications Denied	Applications Pending
Lehigh	616	142	38	1,291
Luzerne	371	576	24	1,587
Lycoming	307	219	108	845
McKean	58	41	28	9
Mercer	253	152	40	147
Mifflin	58	39	23	39
Monroe	198	178	76	959
Montgomery	310	280	222	725
Montour	15	21	0	57
Northampton	0	0	0	187
Northumberland	177	97	22	1,295
Perry	0	0	0	0
Philadelphia	0	123	364	85,552
Pike	71	47	3	50
Potter	0	0	0	13
Schuylkill	187	174	13	142
Snyder	75	52	6	104
Somerset	139	64	201	201
Sullivan	3	3	0	0
Susquehanna	47	33	11	76
Tioga	84	48	34	80
Union	88	63	4	79
Venango	11	11	18	10
Warren	48	40	18	27
Washington	379	344	41	83
Wayne	38	24	13	66
Westmoreland	222	213	115	151
Wyoming	7	9	0	50
York	0	404	0	1,878
State Total	16,473	12,060	2,642	116,880

*Shaded counties did not report any data.

*These numbers include applications reported by counties that received a direct allocation from the U.S. Treasury but did not expend any DHS allocated funds.

TABLE 6: COMBINED ERAP1 and ERAP2 ALLOCATIONS AND EXPENDED FUNDS AS REPORTED BY COUNTIES — FEBRUARY 28, 2022

County	TOTAL ERAP Direct Federal Allocation	DHS Allocation ERAP1 & ERAP2	DHS ERAP1 & 2 funds Paid February 1 - 28	DHS funds Remaining YTD	DHS funds Obligated February 1 - 28	DHS Allocation after Obligations
Adams	\$0	\$12,297,485.83	\$455,451.48	\$7,756,439.31	\$4.00	\$7,756,435.31
Allegheny	\$75,907,322.20	\$88,578,625.22	\$7,756,199.82	\$35,938,704.82	\$0.00	\$35,938,704.82
Armstrong	\$0	\$7,728,234.86	\$466,857.33	\$4,239,003.28	\$0.00	\$4,239,003.28
Beaver	\$0	\$19,855,225.62	\$400,463.27	\$11,365,702.68	\$77,693.61	\$11,288,009.07
Bedford	\$0	\$5,716,995.61	\$95,777.24	\$4,675,212.53	\$0.00	\$4,675,212.53
Berks	\$25,205,905.50	\$30,257,479.93	\$889,843.54	\$14,496,704.01	\$0.00	\$14,496,704.01
Blair	\$0	\$14,544,267.02	\$714,701.69	\$9,526,500.16	\$301,707.26	\$9,224,792.90
Bradford	\$0	\$7,453,517.93	\$309,021.74	\$4,894,358.11	\$0.00	\$4,894,358.11
Bucks	\$33,533,184.50	\$41,839,651.55	\$1,614,237.39	\$30,790,308.43	\$0.00	\$30,790,308.43
Butler	\$0	\$18,583,382.09	\$599,939.62	\$13,691,468.72	\$332.02	\$13,691,136.70
Cambria	\$0	\$16,283,014.34	\$250,839.74	\$14,173,132.21	\$0.00	\$14,173,132.21
Cameron	\$0	\$556,182.90	\$29,708.31	\$222,720.97	\$0.00	\$222,720.97
Carbon	\$0	\$6,394,071.64	\$320,864.46	\$3,570,147.83	\$44,188.56	\$3,525,959.27
Centre	\$0	\$20,309,368.34	\$828,555.97	\$12,808,604.94	\$0.00	\$12,808,604.94
Chester	\$28,020,680.70	\$34,653,889.34	\$684,082.13	\$32,488,969.21	\$0.00	\$32,488,969.21
Clarion	\$0	\$4,588,829.72	\$215,773.34	\$2,557,998.97	\$20,361.94	\$2,537,637.03
Clearfield	\$0	\$9,584,143.50	\$363,496.89	\$4,544,789.95	\$149,738.89	\$4,395,051.06
Clinton	\$0	\$4,135,751.39	\$187,790.76	\$2,315,976.97	\$0.00	\$2,315,976.97
Columbia	\$0	\$7,755,573.49	\$36,160.34	\$4,261,706.24	\$0.00	\$4,261,706.24
Crawford	\$0	\$10,738,031.22	\$0.00	\$5,289,025.79	\$269,094.12	\$5,019,931.67
Cumberland	\$13,523,330.70	\$9,200,514.47	\$0.00	\$8,352,450.38	\$0.00	\$8,352,450.38
Dauphin	\$14,853,887.20	\$18,370,180.67	\$921,695.15	\$10,347,973.09	\$22,589.58	\$10,325,383.51
Delaware	\$30,249,465.60	\$42,014,249.53	\$3,228,419.09	\$18,202,933.96	\$2,833,419.00	\$15,369,514.96
Elk	\$0	\$3,476,001.61	\$130,702.62	\$2,335,987.61	\$0.00	\$2,335,987.61
Erie	\$14,396,420.00	\$20,105,806.39	\$2,308,969.56	\$5,345,127.00	\$0.00	\$5,345,127.00
Fayette	\$0	\$12,935,175.26	\$532,985.99	\$8,935,370.05	\$430,511.71	\$8,504,858.34
Forest	\$0	\$466,179.24	\$11.47	\$420,682.38	\$0.00	\$420,682.38
Franklin	\$0	\$19,389,108.88	\$605,201.97	\$10,261,116.58	\$0.00	\$10,261,116.58

TABLE 6: COMBINED ERAP1 and ERAP2 ALLOCATIONS AND EXPENDED FUNDS AS REPORTED BY COUNTIES — FEBRUARY 28, 2022

County	TOTAL ERAP Direct Federal Allocation	DHS Allocation ERAP1 & ERAP2	DHS ERAP1 & 2 funds Paid February 1 - 28	DHS funds Remaining YTD	DHS funds Obligated February 1 - 28	DHS Allocation after Obligations
Fulton	\$0	\$1,734,629.69	\$61,099.60	\$1,121,428.11	\$0.00	\$1,121,428.11
Greene	\$0	\$3,738,938.54	\$94,878.33	\$2,898,223.15	\$19,841.62	\$2,878,381.53
Huntingdon	\$0	\$5,389,409.66	\$203,094.18	\$4,022,800.21	\$0.00	\$4,022,800.21
Indiana	\$0	\$6,543,640.94	\$105,251.67	\$5,420,909.30	\$46,043.70	\$5,374,865.60
Jefferson	\$0	\$4,762,572.22	\$206,456.38	\$3,254,486.83	\$0.00	\$3,254,486.83
Juniata	\$0	\$2,124,069.40	\$18,661.20	\$1,881,055.57	\$5,029.81	\$1,876,025.76
Lackawanna	\$11,191,107.30	\$14,453,966.91	\$19,969.50	\$9,205,802.65	\$0.00	\$9,205,802.65
Lancaster	\$29,127,387.30	\$36,022,581.68	\$3,074,731.61	\$30,188,517.95	\$0.00	\$30,188,517.95
Lawrence	\$0	\$10,208,647.86	\$242,700.81	\$7,058,024.18	\$106,789.38	\$6,951,234.80
Lebanon	\$0	\$13,757,433.01	\$215,969.86	\$9,394,800.41	\$0.00	\$9,394,800.41
Lehigh	\$22,792,650.60	\$24,924,836.64	\$831,517.46	\$16,605,309.37	\$0.00	\$16,605,309.37
Luzerne	\$16,941,765.20	\$22,757,337.35	\$1,626,622.08	\$15,899,875.22	\$0.00	\$15,899,875.22
Lycoming	\$0	\$13,819,722.01	\$851,297.48	\$6,345,591.95	\$9,123.21	\$6,336,468.74
McKean	\$0	\$4,849,919.54	\$90,645.55	\$3,522,708.82	\$700.00	\$3,522,008.82
Mercer	\$0	\$13,063,325.42	\$598,262.76	\$8,880,382.84	\$617,413.91	\$8,262,968.93
Mifflin	\$0	\$5,077,239.00	\$124,895.40	\$3,782,828.77	\$11,962.80	\$3,770,865.97
Monroe	\$0	\$21,632,099.99	\$1,240,996.57	\$8,022,959.74	\$0.00	\$8,022,959.74
Montgomery	\$49,137,764.50	\$53,185,602.65	\$1,670,122.40	\$34,661,102.64	\$0.00	\$34,661,102.64
Montour	\$0	\$2,216,564.15	\$73,455.17	\$1,703,037.01	\$0.00	\$1,703,037.01
Northampton	\$16,294,233.80	\$19,280,863.00	\$0.00	\$12,228,034.60	\$0.00	\$12,228,034.60
Northumberland	\$0	\$11,361,664.86	\$400,159.65	\$6,199,368.86	\$0.00	\$6,199,368.86
Perry	\$0	\$4,055,007.13	\$0.00	\$3,293,682.09	\$0.00	\$3,293,682.09
Philadelphia	\$105,591,739.00	\$117,821,367.10	\$597,305.41	\$55,967,557.31	\$965,271.88	\$55,002,285.43
Pike	\$0	\$6,764,412.73	\$169,057.21	\$4,507,981.64	\$119,452.85	\$4,388,528.79
Potter	\$0	\$1,452,116.41	\$0.00	\$1,110,915.67	\$0.00	\$1,110,915.67
Schuylkill	\$0	\$16,875,809.87	\$614,634.64	\$9,893,052.19	\$0.00	\$9,893,052.19
Snyder	\$0	\$4,819,715.72	\$156,382.96	\$3,626,959.42	\$41,162.20	\$3,585,797.22
Somerset	\$0	\$7,870,811.54	\$179,045.22	\$5,407,407.65	\$0.00	\$5,407,407.65

TABLE 6: COMBINED ERAP1 and ERAP2 ALLOCATIONS AND EXPENDED FUNDS AS REPORTED BY COUNTIES — FEBRUARY 28, 2022

County	TOTAL ERAP Direct Federal Allocation	DHS Allocation ERAP1 & ERAP2	DHS ERAP1 & 2 funds Paid February 1 - 28	DHS funds Remaining YTD	DHS funds Obligated February 1 - 28	DHS Allocation after Obligations
Sullivan	\$0	\$635,441.93	\$14,288.49	\$542,675.81	\$0.00	\$542,675.81
Susquehanna	\$0	\$4,316,959.20	\$106,373.18	\$3,367,172.08	\$0.00	\$3,367,172.08
Tioga	\$0	\$3,845,946.16	\$127,131.64	\$3,051,593.80	\$40,840.99	\$3,010,752.81
Union	\$0	\$5,363,026.11	\$177,473.17	\$4,135,504.76	\$119,204.02	\$4,016,300.74
Venango	\$0	\$5,358,560.27	\$48,422.71	\$3,565,756.73	\$7,786.43	\$3,557,970.30
Warren	\$0	\$4,176,643.74	\$142,302.67	\$2,111,952.54	\$10,831.66	\$2,101,120.88
Washington	\$11,041,180.10	\$13,654,908.64	\$530,409.16	\$11,324,610.25	\$303,389.44	\$11,021,220.81
Wayne	\$0	\$4,767,076.16	\$79,149.99	\$3,889,902.39	\$20,002.32	\$3,869,900.07
Westmoreland	\$18,622,080.50	\$23,122,965.32	\$731,880.69	\$15,675,603.24	\$0.00	\$15,675,603.24
Wyoming	\$0	\$2,147,029.79	\$24,864.32	\$1,818,232.47	\$0.00	\$1,818,232.47
York	\$23,967,951.40	\$32,195,390.80	\$1,322,457.73	\$19,293,970.37	\$0.00	\$19,293,970.37
State Total	\$540,398,056.10	\$1,037,959,190.73	\$40,719,717.76	\$628,690,894.77	\$6,594,486.91	\$622,096,407.86

*Shaded counties did not report any DHS ERAP1 and ERAP2 funds paid or obligated in the month of February.